

Board of County Commissioners Agenda Request

니A Agenda Item #

Requested Meeting Date: May 23, 2023

Title of Item: Discussion of Northeast Minnesota Regional Waste Plan **Action Requested:** Direction Requested REGULAR AGENDA Approve/Deny Motion Discussion Item CONSENT AGENDA Adopt Resolution (attach draft) Hold Public Hearing* INFORMATION ONLY *provide copy of hearing notice that was published Submitted by: **Department:** Andrew Carlstrom **Environmental Services** Presenter (Name and Title): **Estimated Time Needed:** Andrew Carlstrom, Environmental Services Director 10 Minutes Summary of Issue: In accordance with Minnesota Statute Chapter 115A, the northeast Minnesota counties of Aitkin, Carlton, Cook, Itasca, Koochiching, Lake, and St. Louis (Counties) and the Western Lake Superior Sanitary District (WLSSD) collaborated to develop the Northeast Minnesota Regional Solid Waste Plan (Regional Plan). Please see attached memorandum, draft resolution, and draft NE Minnesota Solid Waste Management Plan in order to become familiarized with Regional Plan. Aitkin County Board is anticipated to adopt or reject the proposed resolution in June 2023. For discussion only, Alternatives, Options, Effects on Others/Comments: N/A Recommended Action/Motion: No action requested. Discussion only. Financial Impact: No Is there a cost associated with this request? What is the total cost, with tax and shipping? \$ 9,239.40 (estimated) Is this budgeted? Yes No Please Explain: The Regional Plan received \$105,000.00 from a MPCA grant in 2021. The balance of the cost for the plan was shared among the seven NE counties. Aitkin County has paid \$1994.70 of the estimated \$9,239.40, which is due upon completion of the plan.

Aitkin County Environmental Services Planning and Zoning 307 Second Street NW

Room 219 Aitkin, MN 56431

Phone: 218-927-7342 Fax: 218-927-4372



MEMORANDUM

DATE: May 23, 2023

TO: Aitkin County Board of Commissioners

FROM: Andrew Carlstrom, Environmental Services Director

RE: The Northeast Minnesota Regional Solid Waste Plan

In accordance with Minnesota Statute Chapter 115A, the northeast Minnesota counties of Aitkin, Carlton, Cook, Itasca, Koochiching, Lake, and St. Louis (Counties) and the Western Lake Superior Sanitary District (WLSSD) collaborated to develop the Northeast Minnesota Regional Solid Waste Plan (Regional Plan). The Regional Plan was developed over an approximately 24-month period working closely with the Solid Waste Officers of the Northeast Region (SWONER) with support from the elected local government officials composing the Northeast Waste Advisory Council (NEWAC). The primary components of the Regional Plan include characterizing the existing system and programs, evaluating program options, and developing a recommended implementation plan for the designated 10-year planning period. This Regional Plan was submitted to the Minnesota Pollution Control Agency on May 15, 2023, and must be approved by the seven County Boards in June, 2023.

If you have any questions, please feel free to contact me at 218-927-7342 or by email at andrew.carlstrom@co.aitkin.mn.us.

CERTIFIED COPY OF RESOLUTION OF COUNTY BOARD OF AITKIN COUNTY, MINNESOTA PROPOSED , 2023

By Commissioner:

2023-xxx

Resolution to Approve and Adopt the Northeast Minnesota Regional Solid Waste Management Plan

WHEREAS, the Counties of Aitkin, Carlton, Koochiching, Cook, Lake, Itasca, St. Louis, and the Western Lake Superior Sanitary District executed a Joint Powers Agreement to develop and complete a Solid Waste Management Plan for the 7 County Region in Northeastern Minnesota; and

WHEREAS, the Legislature of the State of Minnesota requires that Minnesota counties develop and update a Solid Waste Management Plan in accordance with applicable statutes and rules including Minnesota Statute Chapter 115A and Minnesota Rules Chapter 9215; Aitkin County must comply with applicable statutes and rules including Minnesota Statute Chapter 458D; and

WHEREAS, the Aitkin County Board recognize the need to plan for and practice sound methods of managing solid waste; and

WHEREAS, the 7 County region represented by the Northeast Waste Advisory Council and the Solid Waste Officers of the Northeast Region have developed a regional solid waste management plan satisfying the statutory requirements; and

WHEREAS, the undersigned Board supports the Plan as a collective effort to address solid waste management through reduction, recycling, composting and other elements necessary to effectively manage solid waste generated in the 7 County region.

NOW, THEREFORE BE IT RESOLVED, that the Aitkin County Board of Commissioners approves and adopts the Northeast Minnesota Regional Solid Waste Management Plan and supporting documents dated 2023

| ۲ | Γ | V | E | M | E | M | В | ᆫ | К | S | Р | 'n | ヒ | S | E | Ν | |
|---|---|---|---|---|---|---|---|---|---|---|---|----|---|---|---|---|--|
| | | | | | | | | | | | | | | | | | |

All Members Voting

STATE OF MINNESOTA) COUNTY OF AITKIN)

I, Jessica Seibert, County Administrator, Aitkin County, Minnesota do hereby certify that I have compared the foregoing with the original resolution filed in the Administration Office of Aitkin County in Aitkin, Minnesota as stated in the minutes of the proceedings of said Board on the <u>day</u> of <u>2023</u> and that the same is a true and correct copy of the whole thereof.

Witness my hand and seal this

, 2023

Jessica Seibert County Administrator

Northeast Minnesota Regional Solid Waste Management Plan



Solid Waste Officers of the Northeast Region

Aitkin, Carlton, Cook, Itasca, Koochiching, Lake, St. Louis, WLSSD

May 2023



Northeast Minnesota Regional Solid Waste Management Plan

Prepared by:

Solid Waste Officers of the Northeast Region
Aitkin, Carlton, Cook, Itasca, Koochiching, Lake, St. Louis, WLSSD

Assisted by:

Burns & McDonnell Engineering Company, Inc. Bloomington, Minnesota

Project No. 133022

TABLE OF CONTENTS

| EXEC | LIT | IVF | SH | MM | 1 R V |
|------|-----|-----|---------|---------|-------|
| | | | \circ | IALIAIL | 7171 |

| | | | <u>Page No.</u> |
|-----|------|--|-----------------|
| 1.0 | INTR | ODUCTION | 1-1 |
| 2.0 | BAC | KGROUND INFORMATION | 2-1 |
| | 2.1 | Summary of Regional Background Information | 2-1 |
| | | 2.1.1 Regional Population Trends | 2-3 |
| | | 2.1.2 Regional Geographic Information | 2-8 |
| | | 2.1.3 Regional Economic Trends | 2-8 |
| | | 2.1.4 Regional Demographic and Geographic Constraints and | |
| | | Opportunities | 2-11 |
| | | 2.1.5 Solid Waste Composition | |
| | | 2.1.6 Collection Service | |
| | | 2.1.7 Rate Structure | 2-14 |
| | | 2.1.8 Large Generators | 2-15 |
| | | 2.1.9 Regional Solid Waste Collection and Generation Constraints | and |
| | | Opportunities | 2-16 |
| | | 2.1.10 Local and Regional Solid Waste Planning in the Last Five Ye | ars 2-17 |
| 3.0 | EXIS | TING SOLID WASTE MANAGEMENT SYSTEMS | 3-1 |
| 0.0 | 3.1 | Regional Waste Generation | |
| | 3.2 | Regional Facilities and Materials Flow | |
| | 3.3 | Recycling | |
| | 3.4 | Transfer Stations and Drop Sites | |
| | 3.5 | Household Hazardous Waste | |
| | 3.6 | Yard Waste | |
| | 3.7 | Source Separated Organic Materials (SSOM) | |
| | 3.8 | Construction and Demolition (C & D) Debris | |
| | 3.9 | Closed Landfills | |
| | 3.10 | County/WLSSD Policies and Goals | |
| | 3.11 | Tribal Information | |
| | 3.12 | Solid Waste Budgets | |
| | 3.13 | Summary of Achievements, Opportunities, Challenges, and Problems | |
| | | 3.13.1 Market and Economic Conditions | |
| | | 3.13.2 Availability of Resource Recovery Programs or Facilities | |
| | | 3.13.3 Availability of Local and State Funding Resources | |
| 4.0 | AI T | ERNATIVES ANALYSIS | 1_1 |
| 4.0 | 4.1 | Current Regional Program Cooperation | |
| | 4.1 | Transportation Analysis | |
| | 4.2 | 4.2.1 Methodology | |
| | | 4.2.2 Findings | |
| | 4.3 | Constraints and Barriers Limiting Independence from Land Disposal | |
| | 4.3 | 4.3.1 Geographic and Demographic | |
| | | 4.3.2 Financial | |
| | | 4.3.3 Technical | |
| | | T.J.J. I COMMON TOTAL TO | |

| NE MN | | al Solid Waste Management Plan Ta Demonstration of No Alternatives More Feasible Than Land Disposal | able of Contents |
|-------|-------|---|------------------|
| | 4.4 | Demonstration of No Alternatives More Feasible Than Land Disposal | 4-11 |
| 5.0 | PRO | POSED SOLID WASTE MANAGEMENT SYSTEM | 5-1 |
| 0.0 | 5.1 | Source Reduction and Education | |
| | 5.2 | Recycling | |
| | 5.3 | Yard Waste | |
| | 5.4 | Source Separated Organic Materials (SSOM) | 5-17 |
| | 5.5 | Municipal Solid Waste Composting Facilities | 5-22 |
| | 5.6 | Solid Waste Incineration and Energy Recovery | 5-23 |
| | 5.7 | Land Disposal | |
| | 5.8 | Waste Tire Management | |
| | 5.9 | Electronic Products | |
| | 5.10 | Major Appliance Management | |
| | 5.11 | Problem Materials | |
| | 5.12 | Household Hazardous Waste | |
| | 5.13 | Construction & Demolition Debris | |
| | 5.14 | Counties/District Support | |
| | 5.15 | Schedule of Implementation | |
| | 5.16 | Summary | |
| | 5.10 | Summary | |
| 6.0 | SOLI | ID WASTE ORDINANCES | 6 4 |
| 0.0 | JOL | D WASTE ORDINANCES | |
| 7.0 | 0011 | DWAGTE BROODAN OTAFFING EVERNOES AND FUNDING | |
| 7.0 | | ID WASTE PROGRAM STAFFING, EXPENSES AND FUNDING | |
| | 7.1 | Staffing | |
| | 7.2 | Funding Sources and Program Expenses | 7-2 |
| | 7.3 | Annual Budgets | 7-3 |
| | DI 41 | NI DEVIEW AND TEN VEAD LIBRATE | |
| 8.0 | PLAI | N REVIEW AND TEN-YEAR UPDATE | 8-1 |
| 9.0 | GOA | L VOLUME TABLE | 9- |
| | | | |
| 10.0 | DEV | ELOPMENT OF PROGRAM BUDGET | 10- |
| | | | |
| 11.0 | ALTE | ERNATIVES TO PROPOSED SYSTEM | 11-1 |
| | 11.1 | MSW Disposal | 11-1 |
| | 11.2 | Waste Diversion | 11-1 |
| | 11.3 | Household Hazardous Waste and Problem Materials | 11-2 |
| | | | |
| 12.0 | ENV | RONMENTAL AND PUBLIC HEALTH IMPACTS | 12-1 |
| | 12.1 | On-Site Disposal | 12-1 |
| | 12.2 | Illegal Disposal | |
| | 12.3 | Plans to Mitigate Impacts of On-Site Disposal and Illegal Dumping | 12-2 |
| | | | |
| 13.0 | SOL | D WASTE FACILITY SITING PROGRAM | 13-1 |
| | 13.1 | Siting Criteria for MSW Landfills | 13-1 |
| | 13.2 | Existing Industrial Landfills | |
| | | 13.2.1 Keewatin | |
| | | 13.2.2 Canyon | |
| | 13.3 | Permitting Process | |
| | | | |

| 14.0 | PUBL | IC PARTICIPATION | 14-1 |
|------|------|---------------------------------|------|
| | 14.1 | Regional Stakeholder Engagement | 14-1 |
| | 14.2 | Public Comment | 14-7 |

APPENDIX A – HISTORY OF COUNTY/WLSSD SOLID WASTE SYSTEMS APPENDIX B – DETAILED TRANSPORTATION ANALYSIS SUMMARY

APPENDIX X – GOAL VOLUME TABLES (Separate Spreadsheet Attachments)

LIST OF TABLES

| | | Page No. |
|-------------|---|----------|
| Table 2-1: | Regional Population Trends | 2-1 |
| Table 2-2: | Regional Demographic Information | |
| Table 2-3: | Regional American Indian Population | |
| Table 2-4: | Minority Populations | 2-5 |
| Table 2-5: | Regional Industry Projections | 2-9 |
| Table 2-6: | Regional Economic Data | 2-10 |
| Table 2-7: | City of Duluth Industry Employment Statistics | 2-11 |
| Table 2-8: | Regional Collection Service | 2-13 |
| Table 2-9: | Licensed Haulers | 2-13 |
| Table 2-10: | Solid Waste Rate Structures | |
| Table 2-11: | Largest Solid Waste Generators | |
| Table 3-1: | Historical Annual MSW Generation (Tons) | 3-1 |
| Table 3-2: | Historical Annual C&D Generation (Tons) | 3-1 |
| Table 3-3: | MSW Percent Residential and Commercial/Industrial/Institutional | 3-2 |
| Table 3-4: | Regional Solid Waste Summary | |
| Table 3-5: | NE Minnesota Waste Flow | |
| Table 3-6: | Cities with Curbside Recycling | |
| Table 3-7: | NE Region Transfer Stations and Drop Sites | |
| Table 3-8: | NE Region Household Hazardous Waste (HHW) Programs | 3-9 |
| Table 3-9: | NE Region Yard Waste Programs | |
| Table 3-10: | NE Region Construction and Demolition (C&D) Programs | |
| Table 3-11: | NE Region Closed Landfill Sites | |
| Table 3-12: | NE Region Solid Waste Policies and Goals | |
| Table 3-13: | Fond du Lac Reservation Solid Waste Budgets | |
| Table 3-14: | NE Region Solid Waste Program Expenses | |
| Table 4-1: | Current and Proposed Landfills for Each Transfer Station | |
| Table 4-2: | NE MN Transportation Analysis: Region-Wide Totals | |
| Table 4-3: | NE MN Transportation Analysis: Aitkin, Itasca, & Koochiching Totals | |
| Table 4-4: | NE MN Transportation Analysis: Carlton, Cook, Lake, & WLSSD Totals | |
| Table 5-2: | NE Region Coordinated Program Initiatives | |
| Table 5-2: | Proposed Regional System Quantity of Materials | |
| Table 5-3: | Proposed Regional System | |
| Table 6-1: | Solid Waste Ordinances | |
| Table 7-1: | NE Region Staffing for Solid Waste Programs | 7-1 |
| Table 7-2: | NE Region Program Expenses and Funding Sources (2020) | |
| Table 7-3: | NE Region Solid Waste Program Annual Budgets | |
| Table 10-1: | Proposed Initiative Planning Level Budget | |
| Table 12-1: | Regional On-Site Disposal | 12-1 |
| Table 14-1: | | |
| Table 14-2: | Summary of Regional Stakeholder Meeting Breakout Discussions | 14-4 |

LIST OF FIGURES

| | | Page No. |
|-------------|--|----------|
| Figure 1-1: | Minnesota Solid Waste Hierarchy | 1-1 |
| Figure 2-1: | Regional Population Density | |
| Figure 2-2: | WLSSD Service Area | |
| Figure 2-3: | Minnesota Tribal Nations | |
| Figure 2-4: | NE Minnesota American Indian Populations | 2-7 |
| Figure 2-5: | 2013 Statewide Characterization Results | |
| Figure 2-5: | NE MN Tribal Nations | |
| Figure 3-1: | Current Waste Flow Map | |
| Figure 4-1: | Proposed Waste Flow Map | |
| Figure 4-2: | NE MN Transportation Analysis: Current vs. Proposed One-Way Haul | |
| _ | Distance | 4-17 |
| Figure 4-3: | NE MN Transportation Analysis: Current vs. Proposed Gallons | |
| | Used/Year | 4-18 |
| Figure 4-4: | NE MN Transportation Analysis: Current vs. Proposed Metric Tons of | |
| | CO ₂ /Year | 4-19 |
| Figure 4-5: | NE MN Transportation Analysis: Current vs. Proposed One-Way Haul | |
| | Distance | 4-20 |
| Figure 5-1: | Proposed Implementation Plan | |
| Figure 5-2: | 2023 and 2032 Projected Waste Quantities | |
| | MSW Landfill Permitting Process | |
| | Current and Expected Pathways | |

EXECUTIVE SUMMARY

The northeast Minnesota counties of Aitkin, Carlton, Cook, Itasca, Koochiching, Lake, and St. Louis (Counties) and the Western Lake Superior Sanitary District (WLSSD) collaborated to develop the Northeast Minnesota Regional Solid Waste Plan (Regional Plan). The Regional Plan was developed over an approximately 24-month period working closely with the Solid Waste Officers of the Northeast Region (SWONER) with support from the elected local government officials composing the Northeast Waste Advisory Council (NEWAC). The primary components of the Regional Plan include characterizing the existing system and programs, evaluating program options, and developing a recommended implementation plan for the designated 10-year planning period.

The northeast Region disposed of an estimated 167,000 tons of municipal solid waste (MSW) in calendar year 2020 as reflected in Table ES-1. An estimated 40-percent of the region's MSW was disposed at the Superior Landfill located in Superior, Wisconsin, 32-percent of the region's MSW was disposed at the St. Louis County Landfill, and the remainder was disposed at landfills outside the region.

Table ES-1: NE MN Waste Flow

| County | Estimated Quantity Generated for Disposal in 2020 (Tons) | Current Landfill Facilities Being Used | | |
|--|---|---|--|--|
| Aitkin | 9,777² | -East Central Solid Waste Commission Landfill (Mora, MN) -Lake Area Landfill (Sarona, WI) | | |
| Carlton | 10,670a | -Superior Landfill (Superior, WI) | | |
| Cook 3,065 ^a -Superior | | -Superior Landfill (Superior, WI) | | |
| Itasca | 29,194ª | -Elk River Landfill (Elk River, MN) | | |
| Koochiching | 7,493a,b | -Mar-Kit Landfill (Hallock, MN) -St. Louis County Regional Landfill (Virginia, MN) | | |
| Lake | 5,759 ^{a,c} | -Superior Landfill (Superior, WI) -St. Louis County Regional Landfill (Virginia, MN) | | |
| St. Louis | 53,481a | -St. Louis County Regional Landfill (Virginia, MN) | | |
| WLSSD | 47,689a | -Superior Landfill (Superior, WI) | | |
| Total | 167,128 ^d | (He) | | |
| Total to Superior Landfill (Carlton, Cook, Lake, and WLSSD) | 67,183 ^d | (**) | | |

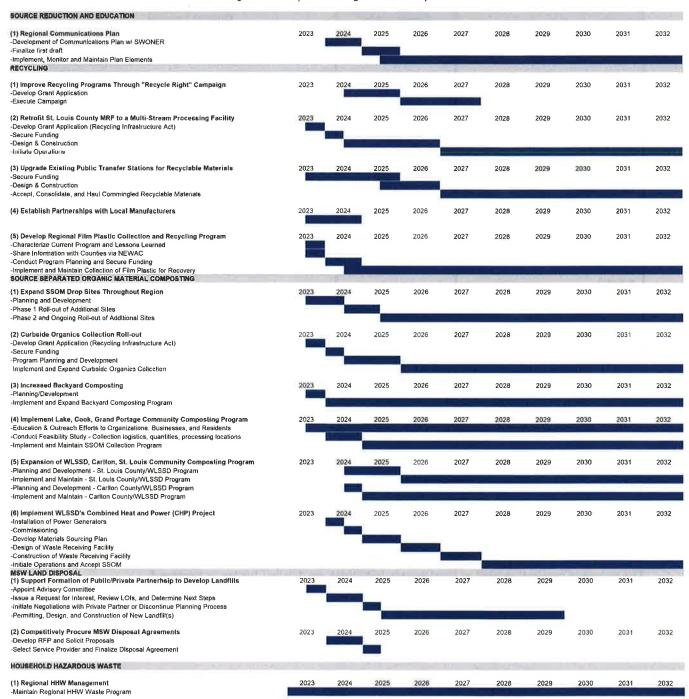
- (a) Derived from Goal Volume Table data provided by MPCA and confirmed via County provided data
- (b) Nearly all MSW transported to Mar-Kit Landfill, one township goes to St. Louis County Regional Landfill,
- (c) Nearly all MSW generated transported to Superior Landfill, Fall Lake Township goes to St. Louis County Regional Landfill.
- (d) Includes all waste generated within Carlton County, including the portion of Carlton County within WLSSD boundaries.

Based on an evaluation of the existing programs and facilities, stakeholder input identifying key barriers and opportunities, and feedback from the SWONER and NEWAC, a detailed implementation plan was formulated. The implementation plan provided in **Figure ES-1** includes a summary description of regional program initiatives, recommended steps to implement these initiatives, and a proposed timeline. These regional efforts supplement the existing and proposed programs within the individual Counties/WLSSD. The proposed regional as well as local county initiatives are detailed further in **Section 5**.

For all of the regional program initiatives described in **Figure ES-1**, there is support from the Counties/WLSSD within the Region to move forward with implementation.

Figure ES-1: Proposed Regional Implementation Plan

NE MN Regional Plan - Proposed Joint Regional Initiatives Implementation Plan



The proposed program initiatives and timeline were used to develop the waste and diversion projections for the Goal Volume Tables (GVTs) included in **Appendix X**. Based on the outcomes of the GVT analysis, the proposed regional system is projected to impact the management of the material streams over the 10-year planning period as characterized in **Table ES-3** and **Figure ES-2**. Overall, the proportion of the municipal solid waste stream generated in the region will be reduced from 53-percent to 47-percent over the 10-year planning period.

Table ES-3: Proposed Regional System Quantities of Materials (Tons)

| Material Streams | 2023a | 2032a | Percent Change | |
|------------------|---------|---------|----------------|--|
| Recycling | 125,379 | 135,277 | + 7.9% | |
| Organics | 13,243 | 17,284 | + 30.5% | |
| Landfill | 157,215 | 134,597 | - 14.4% | |

⁽a) Based on the Goal Volume Table (GVT) analysis, which considers both projected population change and new program implementation.

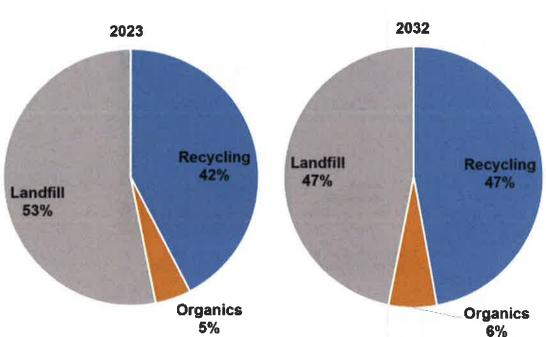


Figure ES-2: 2023 and 2032 Projected Waste Quantities

1.0 INTRODUCTION

Minn. Statute Chapter 115A and accompanying solid waste management rules require counties and local solid waste authorities to develop solid waste management plans (SWMP) describing how municipal solid waste will be managed for the next 10 years within their respective jurisdictions. The northeast Minnesota counties of Aitkin, Carlton, Cook, Itasca, Koochiching, Lake, and St. Louis (Counties) and the Western Lake Superior Sanitary District (WLSSD) have met these requirements with Minnesota Pollution Control Agency (MPCA)-approved SWMPs. Expiration dates for these Counties and District SWMPs vary. However, the MPCA revised the due dates to provide the opportunity for the Counties and the WLSSD to collaborate to develop a regional SWMP.

This document represents the drafting of the Northeast Minnesota Regional Solid Waste Plan (Regional Plan) which combines the individual County and WLSSD solid waste management plans required by the MPCA into one regional solid waste management plan. Minnesota's solid waste management hierarchy, shown in **Figure 1-1**, serves as the foundation for developing the Regional Plan. The hierarchy prioritizes prevention, reuse, recycling, and organics composting over disposal through waste-to-energy and landfilling.

Reduction
Reuse
Recycling
Composting

Least preferred environmental option

Least preferred environmental option

Radialing

Figure 1-1: Minnesota Solid Waste Hierarchy

Source: MPCA Solid Waste Policy Report, December 2019 https://www.pca.state.mn.us/sites/default/files/lrw-sw-1sy19.pdf

This Regional Plan was developed over an approximately 24-month period working closely with the Solid Waste Officers of the Northeast Region (SWONER) with support from the elected local government officials composing the Northeast Waste Advisory Council (NEWAC). In developing the Regional Plan, a comprehensive regional stakeholder engagement process was utilized during the COVID-19 pandemic resulting in a combination of in-person, virtual, and hybrid meetings. In addition, the NEWAC had multiple meetings to review and approve the detailed implementation plan.

2.0 BACKGROUND INFORMATION

2.1 Summary of Regional Background Information

This section provides a summary of the regional demographics, economic conditions, solid waste composition and environmental justice related to historically underserved populations.

2.1.1 **Regional Population Trends**

Regional population trends in the northeast Minnesota Region are summarized in Table 2-1.

2010 2020 2030 Population Projected 10-Year County Population **Population Population Trend** Projection Aitkin 16,2021 $15,697^2$ $14,314^3$ -5.8% 35,3861 36.207^{2} $36,754^3$ 1.2% Carlton $5,176^{1}$ $5,600^2$ $5,718^3$ 2.1% Cook 45.014^{2} Itasca $45,058^{1}$ $47,246^3$ 1.3% $13,311^{1}$ $12,062^2$ $10,570^3$ -11.4% Koochiching 10.905^2 -6.9% Lake 10.8661 9.536^{3} $200,226^{1}$ $200,231^2$ 199.030^3 -0.6% St. Louis **WLSSD** 137,4114 1.3% 139,2495 141,087 **Region Total** 326,225 325,716 323,168 -0.8%

Table 2-1: Regional Population Trends

As reflected above, the projected population over the next 10 years for the northeast Minnesota region is expected to remain nearly stable. However, the projected population trends for the individual counties/District varies from a loss of over 11-percent for Koochiching County, to an increase in Cook County of more than two percent.

⁽¹⁾ U.S. Census Bureau. https://mn.gov/admin/assets/DEC-2010-SF1-DP1-us-mn-allcounties_tcm36-219431_csv

⁽²⁾ U.S. Census Bureau, https://data.census.gov/cedsci/

⁽³⁾ MN Department of Employment and Economic Development. https://mn.gov/deed/data/data-tools/county-profiles/

⁽⁴⁾ WLSSD 2013 Solid Waste Management Plan.

⁽⁵⁾ MN State Demographic Center. https://mn.gov/admin/demography/data-by-topic/population-data/our-estimates/pop-finder1.jsp
(6) Population served by St. Louis County SWMA is roughly half of what is reported. WLSSD encompasses the Duluth area that

has the other half of the St. Louis County population.

Table 2-2 summarizes demographic information for the northeast region, **Figure 2-1** depicts the population density throughout the northeast region followed by a discussion specific to the WLSSD.

Table 2-2: Regional Demographic Information

| County ^a | Land Area (Square Miles) | Population Density (per Square Mile) | People per Household | County Seat | Urban Percentage of Population | Rural Percentage of Population |
|---------------------|-----------------------------------|--|-------------------------|---------------------|--------------------------------------|--------------------------------------|
| Aitkin | 1,821 | 8.6 | 2.0 | Aitkin | 23 | 77 |
| Carlton | 861 | 42.0 | 2.7 | Carlton | 52 | 48 |
| Cook | 1,452 | 3.9 | 2.1 | Grand Marais | 26 | 74 |
| Itasca | 2,667 | 16.9 | 2.3 | Grand Rapids | 51 | 49 |
| Koochiching | 3,104 | 3.9 | 2.2 | International Falls | 64 | 36 |
| Lake | 2,109 | 5.2 | 2.1 | Two Harbors | 52 | 48 |
| St. Louis | 6,246 | 32.1 | 2.3 | Duluth | 77 | 23 |

⁽a) WLSSD is excluded from this table, WLSSD is located in Carlton and St. Louis Counties.

Sources

- U.S. Census Bureau, https://www.census.gov/programs-surveys/decennial-census/decade/2020/2020-census-main.html
- Minnesota Department of Employment and Economic Development. https://mn.gov/deed/data/data-tools/county-profiles/
- Minnesota State Demographic Center. https://mn.gov/admin/demography/

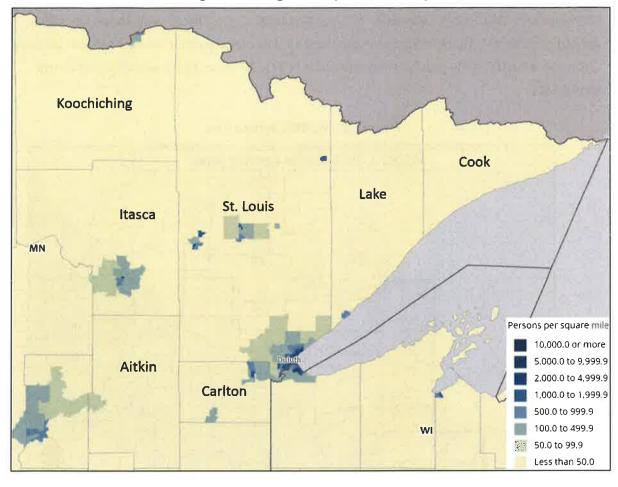


Figure 2-1: Regional Population Density

Source: 2020 U.S. Census Bureau. https://mtgis-portal.geo.census.gov/arcgis/apps/MapSeries/index.html?appid=2566121a73de463995ed2b2fd7ff6eb7 Note: Represents individual census level tracts within each County.

The Western Lake Superior Sanitary District (WLSSD) is located in northeastern Minnesota at the western tip of Lake Superior. The WLSSD covers an area of approximately 530 square miles in southeastern St. Louis County and northeastern Carlton County. The other 5,717 square miles of St. Louis County not served by the WLSSD, is served by the St. Louis County Environmental Services Department and Carlton County Environmental Services. A map depicting the areas served by the WLSSD is provided in **Figure 2-2**. Within the WLSSD legislative boundaries are eight cities and nine townships. These include the cities of Duluth, Hermantown, Proctor, Cloquet, Carlton, Scanlon, Rice Lake, and Wrenshall; and the townships of Duluth, Lakewood, Canosia, Grand Lake, Solway, Midway, Thomson, Twin Lakes, and Silver Brook.

Based on data from the 2020 United States Census, the combined population of these cities and townships within WLSSD is estimated to be 139,249 with the City of Duluth as the largest city with a population of 86,697. The WLSSD area experienced a 1.3 percent population increase between 2010 and 2020. The WLSSD's 2030 population is projected to be 141,087 assuming the overall annual current growth rate.



Figure 2-2: WLSSD Service Area

Source: https://www.pca.state.mn.us/sites/default/files/WLSSD percent20Solid percent20Waste percent20Service percent20Area.jpg

Within the northeast region of Minnesota are significant amounts of tribal nation areas, which are depicted in **Figure 2-4.** Based on the 2020 U.S. Census, the American Indian population makes up the largest minority population within the northeast region of Minnesota. This population data is summarized in the following pages in **Table 2-8** and **Table 2-9** and in **Figure 2-5**.

Table 2-3: Regional American Indian Population

| County | 2020 Population ¹ | Percent Caucasian Population ² | Percent American Indian Population ² | 2020 American Indian Population |
|-------------|---------------------------------|---|---|---------------------------------------|
| Aitkin | 15,697 | 94.5% | 2.7% | 424 |
| Carlton | 36,207 | 89.1% | 6.0% | 2,172 |
| Cook | 5,600 | 86.4% | 8.6% | 482 |
| Itasca | 45,014 | 92.6% | 3.9% | 1,756 |
| Koochiching | 12,062 | 93.6% | 2.5% | 302 |
| Lake | 10,905 | 96.3% | 0.7% | 76 |
| St. Louis | 200,231 | 92.1% | 2.4% | 4,806 |
| Total | 325,716 | 92.0% | 3.1% | 10,017 |

Source:

Table 2-4: Minority Populations

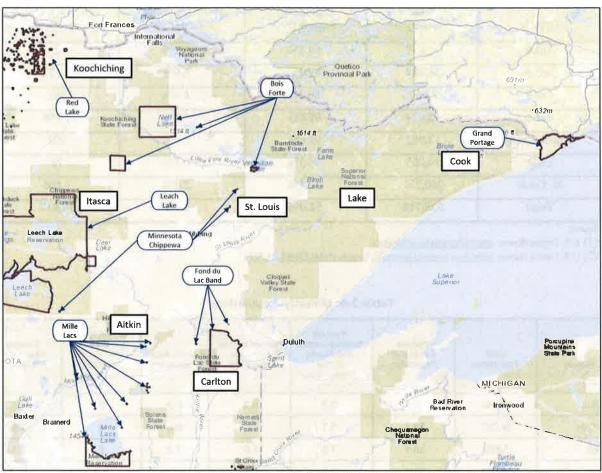
| County | 2020 Population | Percent Caucasian Population | Percent American Indian and Alaska Native Population | Percent African American Population | Percent Asian Population | Percent Native Hawailan and Other Pacific Islander | Percent Hispanlc or Latino |
|-------------|--------------------|------------------------------------|--|---|-----------------------------|---|----------------------------------|
| Aitkin | 15,697 | 94.5 | 2.7 | 0.7 | 0.3 | 0, | 1.5 |
| Carlton | 36,207 | 89.1 | 5.7 | 1.8 | 0.6 | 0 | 1.9 |
| Cook | 5,600 | 86.4 | 7.8 | 1.6 | 1.2 | 0 | 2.8 |
| Itasca | 45,014 | 92.6 | 3.8 | 0.5 | 0.4 | 0.2 | 1.7 |
| Koochiching | 12,062 | 93.6 | 2.7 | 0.8 | 0.7 | 0 | 1.4 |
| Lake | 10,905 | 96.3 | 0.8 | 0.5 | 0.6 | 0 | 1.6 |
| St. Louis | 200,231 | 92.1 | 2.4 | 1.6 | 1.1 | 0.1 | 1.9 |
| Total | 325,716 | 92.0% | 3.0 | 1.4 | 0.9 | 0.1 | 1.8 |

 $Source: U.S.\ Census\ Bureau\ https://www.census.gov/quickfacts/fact/table/US/PST045222$

⁽¹⁾ U.S. Census Bureau. https://data.census.gov/cedsci/

⁽²⁾ U.S. Census Bureau. https://www.census.gov/quickfacts/fact/table/US/PST045221

Figure 2-3: NE MN Tribal Nations



Source: Minnesota Pollution Control Agency. https://mpca.maps.arcgis.com/apps/MapSeries/index.html?appid=f5bf57c8dae24404b7f8ef1717f57d00

Koochiching

Cook

Lake

St. Louis

Percent American Indian and Alaska Native alone by census tract

50.0 or more
10.0 to 49.9

Figure 2-4: NE MN American Indian Population

Source: 2020 U.S. Census Bureau, https://mtgis-portal.geo.census.gov/arcgis/apps/MapSeries/index.html?appid=2566121a73de463995ed2b2fd7ff6eb7
Note: Represents individual census level tracts within each County.

3,0 to 9.9 Less than 3.0 No population

Tribal nations within the northeast region include the Grand Portage, Bois Forte, Red Lake, Leach Lake, Minnesota Chippewa, Fond du Lac, and Mille Lacs Bands. The portions of the northeast Minnesota region with the highest American Indian populations include eastern Cook County, northern and southwestern St. Louis County, eastern Koochiching County, western Itasca County, eastern Aitkin County, and north central Carlton County.

All the tribal nations in the northeast region were contacted at the beginning of the planning process encouraging involvement in plan development. Representatives of the Fond du Lac Band (Carlton County), Grand Portage Band (Cook County), and Bois Forte Band (St. Louis County) were included in stakeholder engagement meetings throughout the planning process. Representatives were provided the opportunity to provide input describing their respective solid waste management system and working relationship with the respective county solid waste systems.

Distance is a barrier for the tribal nations within the northeast region relative to solid waste management

and lack of infrastructure. Many of the American Indian populations are located in the more rural areas of the northeast region, restricting access to the solid waste management systems that exist in more populated areas of the region.

2.1.2 Regional Geographic Information

Overall, the northeast Minnesota region is a large, geographically diverse area that is predominantly rural. As reflected above in **Figure 2-1**, the counties of Aitkin, Koochiching, Cook, and Lake have a population density per square mile of less than 10. St Louis and Carlton counties are more densely populated with larger communities located near Lake Superior. Carlton County is mostly rural, except along the I-35 corridor that runs through the eastern half of the county connecting Duluth and the arrowhead region to the Twin Cities. Growth in the WLSSD area can be described as linear. The City of Duluth, as the major metropolitan area, stretches 23 miles northeast-southwest along the north shore of Lake Superior and has urban land uses and local infrastructure needs. Development activity has historically spread to outlying suburban areas and along transportation corridors extending to the north, south and west of the City of Duluth.

Primary land uses in the region include farming, mining, and timber. The region is home to thousands of lakes, with Cook and Lake counties containing the highest number of lakes. A large percentage of the land is publicly owned in the northern part of the region, including state parks, state forests, national forests, Boundary Water Canoe Area Wilderness, and Voyageurs National Park. The northern portion of northeast Minnesota (Cook, Koochiching, Lake, and St. Louis Counties) is heavily forested. The iron range in central St. Louis County contains vast deposits of iron ore. Nearly 50-percent of Koochiching County's land is made up of wetlands and water, with much of the remainder as forest and grassland. Less than one-percent of the land in Koochiching County is considered urban.

2.1.3 Regional Economic Trends

Table 2-5 summarizes industry employment projections in the NE region from 2018 to 2028.

Table 2-5: Regional Industry Employment Projections, 2018-2028

| Industry | Estimated Employment 2018 ¹ | Projected Employment 2028 ¹ | Percent Change 2018-2028 ¹ |
|--|---|---|--|
| Natural Resources & Mining | 5,596 | 5,700 | 1.9% |
| Utilities | 1,433 | 1,405 | -2.0% |
| Construction | 6,363 | 7,145 | 12.3% |
| Manufacturing | 8,748 | 8,024 | -8.3% |
| Wholesale Trade | 3,275 | 3,208 | -2.0% |
| Retail Trade | 17,469 | 16,467 | -5.7% |
| Transportation & Warehousing | 4,914 | 4,991 | 1.6% |
| Information | 1,406 | 1,240 | -11.8% |
| Finance & Insurance, Real Estate | 6,178 | 6,059 | -1.9% |
| Prof. Services & Management of Companies | 5,184 | 5,407 | 4.3% |
| Administrative & Waste Services | 3,282 | 3,594 | 9.5% |
| Educational Services | 12,797 | 12,763 | -0.3% |
| Health Care & Social Assistance | 33,615 | 37,375 | 11.2% |
| Leisure & Hospitality | 18,503 | 18,451 | -0.3% |
| Other Services, Excluding Public Admin, | 6,932 | 6,692 | -3.5% |
| Public Administration | 15,345 | 15,329 | -0.1% |
| Total, All Industries | 160,443 | 162,980 | 1.6% |

(1) Source: Minnesota Department of Employment and Economic Development. https://mn.gov/deed/data/data-tools/county-profiles/

As reflected above, total employment in the northeast Minnesota region is projected to increase slightly from 2018 to 2028. The industries projected to experience the most growth are the construction, health care, and administrative and waste services industries. The double-digit growth in construction is likely linked to projected growth in other sectors such as health care and social assistance. An increase in the number of employees in the healthcare sector may correspond to the building of new healthcare facilities generating more construction and demolition wastes. Overall, an increase in the total number of employees is likely to increase overall MSW generation. Regulated medical waste also will likely increase as a result of growth in the healthcare sector. **Table 2-6** summarizes economic information for the northeast region followed by discussion specific to WLSSD.

Table 2-6: Regional Economic Information

| County ^a | Median Household Income ^b | Per Capita Income | Labor Force Change (2005-2020) | Projected Labor Force Change (2020-2030) | Unemployment Rate (2021) |
|---------------------|--|----------------------|--------------------------------------|---|-----------------------------|
| Aitkin | \$49,351 | \$29,275 | -6.8% | -7.9% | 7.8% |
| Carlton | \$63,098 | \$29,440 | 2.3% | -2.9% | 6.9% |
| Cook | \$57,432 | \$33,194 | -6.5% | -3.9% | 7.6% |
| Itasca | \$55,139 | \$30,286 | -3.8% | -3.3% | 8.1% |
| Koochiching | \$50,870 | \$29,834 | -17.4% | -17.1% | 7.0% |
| Lake | \$61,452 | \$34,207 | -11.9% | -11.4% | 6.7% |
| St. Louis | \$60,434 | \$31,537 | -1.5% | -5.6% | 6.8% |

⁽a) WLSSD is excluded from this table. WLSSD is located in Carlton and St. Louis Counties.

Sources:

- U.S. Census Bureau. https://www.census.gov/programs-surveys/decennial-census/decade/2020/2020-census-main.html
- Minnesota Department of Employment and Economic Development. https://mn.gov/deed/data/data-tools/county-profiles/

Table 2-6 reflects that with the exception of Carlton County, the other counties have had a decline in the labor force between 2005 and 2020. All of the counties in the northeast region are projected to experience a decline in labor force between 2020 and 2030.

The WLSSD service area is included in the Duluth/Superior Metropolitan Statistical Area (MSA), which is comprised of St. Louis and Carlton counties in Minnesota and Douglas County in Wisconsin. The international "Twin Ports" of Duluth, Minnesota and Superior, Wisconsin form the hub of economic and cultural activity, but there are dozens of interrelating communities across the MSA, each with unique strengths, resources and opportunities for development.

The major industries of the area include aviation, wood and paper products, mining, higher education, shipping/transportation, health care, metal fabrication and tourism. Historically, The City of Duluth economy has been driven by the extraction of natural resources (mining, timber, etc.) and the transportation of those goods. In recent decades, Duluth's economy has seen diversification through the expansion of health care, education, aviation, tourism/hospitality, and arts and entertainment. **Table 2-7** summarizes industry employment statistics in the City of Duluth.

Table 2-7: 2019 Duluth Industry Employment Statistics

⁽b) The median hourly wage for the NE region is \$20.49 (Minnesota Department of Employment and Economic Development. https://mn.gov/deed/data/data-tools/county-profiles/).

| | Statists in | 2019 An | nual Data | Silling 11 | 2014 | -2019 | 2018 | -2019 |
|---------------------------------------|--------------------|-------------------|--------------------------------|---------------------------|----------------|-------------------|----------------|-------------------|
| NAICS Industry Title | Number of Firms | Number of Jobs | Total Payroll (\$1,000s) | Average Annual Wage | Change in Jobs | Percent Change | Change in Jobs | Percent Change |
| Health Care & Social Assistance | 334 | 19,123 | \$1,134,147 | \$59,308 | +1,461 | +8.3 percent | +150 | +0.8 percent |
| Accommodation & Food Services | 252 | 6,127 | \$111,081 | \$18,130 | +94 | +1.6 percent | -53 | -0.9 percent |
| Retail Trade | 390 | 5,851 | \$156,570 | \$26,759 | -566 | -8.8 percent | -267 | -4.4 percent |
| Educational Services | 68 | 4,832 | \$249,450 | \$51,625 | -382 | -7.3 percent | -88 | -1.8 percent |
| Public Administration | 56 | 3,650 | \$238,493 | \$65,341 | -17 | -0.5 percent | +80 | +2.2 percent |

Source: Minnesota Department of Employment and Economic Development

Overall, the average net change in employment from winter (January, February, and March) to summer (July, August, and September) for all industries in the northeast Minnesota region is 4.2 percent³. The industries that have experienced the largest change include construction, retail trade, arts, entertainment and recreation, and accommodation and food services.

2.1.4 Regional Demographic and Geographic Constraints and Opportunities

There are several demographic and geographic constraints that apply to all entities in the NE region. With the exception of WLSSD, the region as a whole is sparsely populated and spans a large geographic area, which results in a lack of economies of scale. The distance required to haul MSW, recycling, and organics is a significant barrier for the northeast region. As in any successful solid waste management program, convenience of use is paramount to public participation. In addition, the region experiences a substantial population increase in the summer months due to visitors and seasonal residents, which presents challenges for the stable population base; it also results in the increased demand for waste collection, processing, and disposal. The regional solid waste management system must accommodate both permanent residents and seasonal tourists, including those with a second home. Other changes potentially impacting the solid waste services include mining (Aitkin, Itasca, St. Louis), timber and fiber demand, resorts increasing in size, continued development of lakeshores, and increases in specialized businesses. WLSSD expects continued population, household, and job growth, as well as the growth of rural households within its boundaries, which will need to be accommodated through its solid waste management programs.

Recycling rates are driven by an array of geographic, demographic and economic factors, including

³ Source: Minnesota Department of Employment and Economic Development, 2015. https://mn.gov/deed/newscenter/publications/review/january-2015/seasonal-variation.jsp

manufacturing activity, waste generation per capita, curbside collection potential, and clustering of population. Counties with more manufacturing, less waste generation per capita, more population centers with greater than 1,000 people and a higher proportion of residents living in larger cities versus small cities are critical factors that drive recycling rates. Several counties such as Aitkin, etc. do not fit the profile of optimal conditions for achieving high recycling rates.

2.1.5 Solid Waste Composition

The most recent Minnesota statewide solid waste characterization study was completed in 2013. **Figure 2-5** summarizes the results of the study.

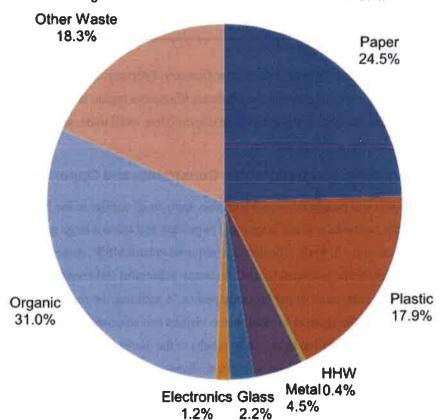


Figure 2-5: 2013 Statewide Characterization Results

Source: Burns & McDonnell 2013 Minnesota Statewide Waste Characterization Report. Note: The total may not equal the sum of the material categories due to rounding. The material category of Other Waste includes but is not limited to bulky items, textiles, carpet, and other items not classified in the other categories.

The 2013 statewide waste characterization study estimated the quantities and types of mixed municipal solid waste disposed. The methodology included sampling and sorting of materials per the applicable

ASTM standard from a representative set of landfills, transfer stations, and energy-from-waste facilities throughout the state. A comprehensive set of material categories were included in the study and nearly 200

MSW samples of 200 to 300 lbs. each sampled and sorted as part of the study. Food waste, compostable paper, film plastic, and wood waste represented the largest materials diversion opportunities.

2.1.6 Collection Service

Table 2-8 summarizes the type of collection service in the northeast region.

County Mandatory vs. Non-Mandatory Refuse Collection Aitkin Not mandatory Carlton Mandatory in all cities in the County Cook Not mandatory Itasca Not mandatory Koochiching Not mandatory Lake Not mandatory Not mandatory in SWMA; mandatory in cities of Chisholm, Eveleth, Gilbert, Hibbing, Mt. Iron, Virginia, St. Louis Aurora, Hoyt Lakes, and Biwabik Mandatory for all residents and businesses within St. WLSSD Louis County portion

Table 2-8: MSW Collection Service

The northeast region has a combination of private licensed haulers and public haulers. Curbside pickup is generally offered for the incorporated communities, while drop-off locations are generally used in the more rural areas of the region. Each county requires licensing via ordinance. **Table 2-9** provides more information on haulers within each county. Additional detail on collection service for each County/District is provided in **Section 3**.

County Number of Haulers Licensing Fee Aitkin 10 \$100 9 \$50/company + \$25/vehicle Carlton 2 Cook \$100 Itasca 10 \$50 + one-time \$10 per vehicle Koochiching 2 No Licensing fee Lake 10 \$150 St. Louis 28 \$50 + \$25 per vehicle WLSSD 27 \$25 per truck (2-year license term)

Table 2-9: Licensed Haulers

2.1.7 Rate Structure

Table 2-10 below summarizes the various rate structures within the northeast region.

Table 2-10: Rate Structure

| County | Curbside ^a | Transfer Station/Canister Drop Off | Estimated collection service | |
|------------------------------------|--|--|------------------------------|--|
| Aitkin | \$24-\$40 per month | \$4-\$6 per 30-gallon bag | 95% | |
| Carlton | \$20-\$31.50 per month | \$10-15 per cubic yard | 73% | |
| Cook | Cook \$20-\$50 per month \$3.50/b | | 85% | |
| Itasca | sca \$14.49-\$45 per month \$2 per 3 | | 65% | |
| Koochiching Not Available | | \$12 per cubic yard | 90% city 50% rural | |
| Lake | \$21-\$50 per month | \$11-\$28 per cubic yard | 45% | |
| St. Louis \$16.63-\$18.48 pe month | | \$2 per 32-gallon bag, \$68.93/ton | 99.73% city 50% rural | |
| WLSSD | Haulers required to establish base rates | \$63.08/ton tip fee for haulers in-District. \$67.08 out-of-District | 100% | |

⁽a) Depending on cart size, pickup frequency, and location

Based on the above table, collection rate structures are highly variable throughout the northeast region and both curbside and drop-off opportunities are provided in most of the area. All county solid waste ordinances have requirements for volume-based pricing.

2.1.8 Largest Generators

Table 2-11: Largest Solid Waste Generators – NE Region

| County | Generators |
|---------------------|---|
| Aitkin | Riverwood Health Care Center, Aitkin Public Schools, McGregor Public Schools, Aicota Health Care Center |
| Carlton | School District Facilities, Moose Lake Correctional Facility, Black Bear Casino |
| Cook | Lutsen, Bluefin Bay Resort, School District, Cook County Courthouse/Government Buildings, Cook County North Shore Hospital |
| Itasca | Grand Rapids Public Schools, Grand Itasca Clinic/Hospital, Blandin, Keewatin Taconite, Itasca County, Arrowhead Promotion, City of Grand Rapids, MN Power, Search Resources, Deer River Healthcare, Banking, Terex, Yanmar, Walmart, White Oak Casino, Deer River Schools, Bergquist Company, Coleraine Schools, Northern Itasca Healthcare, Super One, Fairview Mesaba Clinics, Lake Country Power, Grand Village, Mnstar Technologies, Target, Lake States Tree Service |
| Koochiching | Falls High School, Super One, Country Market, South Falls Apartments, International Falls Memorial Hospital, McDonald's, West Falls Apartments, South Falls Apartments |
| Lake | Gas Station/convenience stores, Lake Superior School District |
| St. Louis County | Hibbing Sanitation Department, Virginia Public Works, G Men Environmental Services, Waste Management, City of Eveleth, City of Chisholm, City of Mountain Iron, Norland Environmental Services, General Waste and Recycling |
| WLSSD | Essentia Health, St. Luke's Hospital, Miller Hill Mall, Target, Kohls, Super One, Fleet Farm, Sam's Club, Costco, Duluth Public Schools, University of Minnesota-Duluth, St. Scholastica, Bellisio Foods, Cirrus Industries, BendTec, Altec, Hiline, Moline Machinery |

2.1.9 Regional Solid Waste Collection and Generation

Constraints/Opportunities

Because of the low population density and rural nature of the region, curbside collection service is not available to all residents in the region; therefore, some residents must self-haul to transfer stations. Long

travel distances, high transportation costs, and isolation from markets make it difficult to develop a solid waste management system that takes advantage of economies of scale for collection and materials processing, with the exception of WLSSD. Increased participation in solid waste programs (like waste reduction, HHW and yard waste disposal, and organics diversion) contribute to increased program costs, while the generation of less waste results in less revenues from Solid Waste Management Fees.

Additionally, new and increasing wastes in the absence of product stewardship or other funding sources require the counties and WLSSD to increase taxes and fees paid by local businesses and residents. The small number of large waste generators and recyclers makes it difficult to achieve the State's recycling goals. Collecting annual reports from local businesses has been challenging but is improving. Funding for programs continues to increase and pose a challenge. Seasonal visitors and inhabitants to the region make dramatic changes to daily solid waste operations and create busy conditions for the region's programs. A successful recycling program also depends upon good market conditions for materials collected. Poor and volatile market conditions have been a problem for all processors that serve the region. Improved market conditions would help to improve recycling in the region. Assistance from the State of Minnesota with the development of recovered materials markets within the area would be highly beneficial to the region.

There are opportunities in several counties to work with private waste haulers to support access to curbside recycling. Additionally, there are opportunities to expand solid waste education in the region by increasing public information, education, and awareness programs. There is an opportunity to evaluate whether it is economically feasible to develop a source-separated organics program, or to collaborate with nearby counties to collect organics.

2.1.10 Local and Regional Solid Waste Planning in the Last Five Years

2.1.10.1 Current Regional Planning Activities

Planning in the last five years for several of the counties in the northeast Minnesota region have largely focused on where the counties should haul their solid waste for disposal after the anticipated Superior Landfill in Superior, Wisconsin closure in 2026. All of the counties in the northeast region are continually

evaluating and updating aspects of solid waste planning including education, HHW management, recycling, and special waste management.

2.1.10.2 Past Barriers to Development of Regional Projects

The main barrier to successful regional projects stems from hauling distances because the northeast Minnesota region spans a large geographic area and is sparsely populated, except in the Duluth region. Other barriers include increasing solid waste service costs, capital and operating costs associated with potential regional solid waste facility solutions, and lack of local recovered materials markets.

2.1.10.3 Resolution of Overlapping Solid Waste Management Efforts

The northeast Minnesota region has a strong history of coordination and cooperation when it comes to solid waste planning and operating issues. Groups such as the NEWAC and the SWONERS have effectively kept the solid waste officers and elected officials engaged to minimize conflict and unnecessary duplication of efforts and waste of resources. There are opportunities to build upon successful regional cooperation such as the HHW program and MSW disposal programs. The regional HHW program is discussed further in **Section 3**.

Cook, Lake, and Carlton counties and the WLSSD cooperate on MSW disposal by hauling their MSW to the Superior Landfill in Superior, Wisconsin for disposal, with Cook County and Lake County utilizing the WLSSD Transfer Station.

3.0 EXISTING SOLID WASTE MANAGEMENT SYSTEMS

This section provides a summary of the existing solid waste management systems including waste generation, facilities and materials flow, budgets, and summary achievements, opportunities, and challenges for the region.

3.1 Northeast Region Waste Generation

Based on the information and data gathered for the participating Counties/WLSSD, a regional summary of MSW generated, percent residential and commercial/industrial/institutional, and C&D generation in the Northeast Minnesota Region is provided in **Table 3-1**, **Table 3-2**, **Table 3-3**, and **Table 3-4**.

Table 3-1: Historical Annual MSW Generation (Tons)

| County | 2018 | 2019 | 2020 | 2021 |
|-------------|---------|---------|---------|---------|
| Aitkin | 7,619 | 8,479 | 9,777 | 11,245 |
| Carlton | 13,113 | 12,514 | 10,670 | 12,501 |
| Cook | 3,466 | 3,606 | 3,065 | 3,188 |
| Itasca | 24,613 | 26,036 | 29,194 | 30,286 |
| Koochiching | 7,232 | 7,429 | 7,493 | 8,016 |
| Lake | 7,744 | 7,822 | 5,759 | 5,943 |
| St. Louis | 51,842 | 52,605 | 53,841 | 53,952 |
| WLSSD | 47,304 | 48,295 | 47,689 | 51,177 |
| NE REGION | 162,953 | 166,788 | 167,129 | 176,949 |

Source: Minnesota Pollution Control Agency

Table 3-2: Historical Annual C&D Generation (Tons)

| County | 2018 | 2019 | 2020 | 2021 |
|--------------------------|---------|--------|--------|--------|
| Aitkin ^a | No Data | 2,876 | 1,352 | 1,682 |
| Carlton ^b | 4,021 | 4,660 | 7,498 | 5,182 |
| Cook ^b | 1,262 | 1,026 | 1,496 | 1,218 |
| Itasca ^b | 2,872 | 3,543 | 3,722 | 6,436 |
| Koochiching ^b | 6,427 | 6,260 | 5,612 | 8,406 |
| Lake ^{b,c} | 2,947 | 1,364 | 1,154 | 702 |
| St. Louis ^b | 7,237 | 8,241 | 7,431 | 7.952 |
| WLSSD ^d | 35,937 | 42,956 | 40,819 | 44,688 |

⁽a) Source: Minnesota Pollution Control Agency.

⁽b) Source: Information provided by County.

⁽c) In 2020 Lake County conducted a significant amount of demolition on tax forfeit structures.

⁽d) Source: Information provided by WLSSD.

Table 3-3: MSW Percent Residential and Commercial/Industrial/Institutional

| County | Percent Residential (Percentage) ^a | Percent Commercial/ Industrial/Institutional (Percentage) ^a | Estimated On- Site Disposal (Percentage)ª |
|-------------|---|--|---|
| Aitkin | 40% | 60% | 4.5% |
| Carlton | 55% | 45% | 4.5% |
| Cook | 73% | 27% | 1.1% |
| Itasca | 62% | 38% | 5.4% |
| Koochiching | 60% | 40% | 6.2% |
| Lake | 90% | 10% | 3.0% |
| St. Louis | 49% | 51% | 0.22% |
| WLSSD | 53% | 47% | 1.7% |
| Range | 40-90% | 10-60% | 0.22%-6.2% |

(a) Source: Information provided by Counties/WLSSD.

Table 3-4: Regional Solid Waste Summary

| County | 2020 Solid Waste Generated (Tons) ^a | 2030 Projected Solid Waste Generated (Tons) ^c | 2020 C&D Waste Generated (Tons) ^a |
|-----------------|---|--|--|
| Aitkin | 9,777 | 7,807 | 1,352 |
| Carlton | 10,670 ^b | 12,493 ^b | 7,498 ^b |
| Cook | 3,065 | 3,554 | 1,496 |
| Itasca | 29,194 | 25,951 | 3,722 |
| Koochiching | 7,493 | 6,426 | 5,612 |
| Lake | 5,759 | 6,352 | 1,001 |
| St. Louis | 53,481 | 52,043 | 7,431 |
| WLSSD | 47,689 | 49,687 | 40,819 |
| NE Region Total | 167,129 | 164,313 | 64,498 |

(a) Source: Information provided by Counties/WLSSD.
(b) Represents all waste generated in Carlton County, including the portion of Carlton County within WLSSD boundaries.
(c) Uses forecasted population changes and existing waste diversion programs without program changes.

Based on the above tables, both the on-site disposal and residential vs. commercial estimates vary considerably. Overall, solid waste generation over the 10-year planning period is projected to decline slightly.

3.2 Regional Facilities and Materials Flow

The northeast region provides collection sites and canisters to provide rural residents of the region with access to drop off their solid waste and recyclable materials. Urbanized areas in the region offer curbside collection of solid waste and recycling. There are limited options for yard waste management beyond drop off sites. Several transfer stations in the region serve as a one-stop-shop for problem materials. The regional HHW program operated by WLSSD collects HHW from residents and businesses throughout the northeast region using a mobile unit and is discussed in more detail below. **Figure 3-1** and **Table 3-5** depict the current flow of MSW in the northeast Minnesota region.

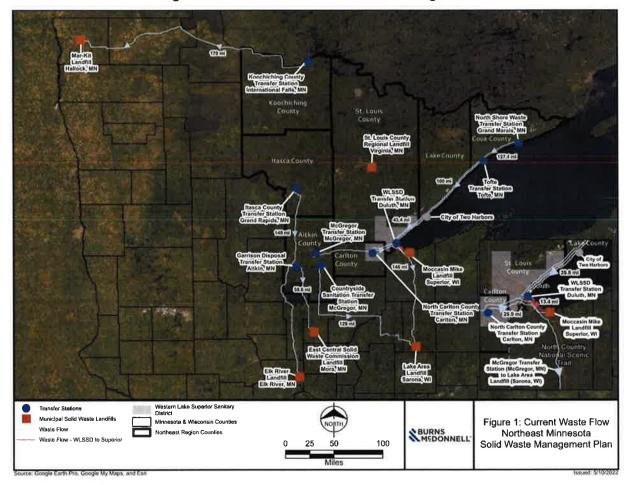


Figure 3-1: Current Northeast Minnesota Region Waste Flow

As reflected above, municipal solid waste originating in the northeast region is hauled to a number of landfills for disposal. Excluding St. Louis County generated MSW and small quantities from Lake and Koochiching counties hauled to the St. Louis County Landfill, the remainder of the MSW generated within the region is hauled to facilities outside the region for disposal. Small quantities of MSW are hauled to the St. Louis County Regional Landfill from one township in the southeast corner of Koochiching County and from the Fall Lake Township in Lake County, via the Northwoods Transfer

Station, to reduce hauling distances. WLSSD and Carlton County haul their MSW to the Moccasin Mike Landfill in Superior, Wisconsin for disposal. Haulers in Lake and Cook counties haul their MSW to the WLSSD Transfer Station in Duluth and WLSSD hauls the MSW to the Superior Landfill for disposal.

Koochiching County hauls its MSW to the Mar-Kit Landfill in Hallock, Minnesota for disposal. Itasca County hauls their MSW to the Elk River Landfill in Elk River, Minnesota for disposal. Aitkin County currently hauls approximately 33-percent of their MSW to the East Central Solid Waste Commission Landfill in Mora, Minnesota, 20 percent to Elk River Landfill in Elk River, Minnesota, and the remaining 47-percent to the Lake Area Landfill in Sarona, Wisconsin.

No MSW is currently hauled to a resource recovery/waste-to-energy facility for management within the region. **Table 3-5** provides the estimated 2020 MSW quantities disposed by County/WLSSD and lists the final disposition of these materials.

WLSSD and Carlton County have contracts with the Superior Landfill to deliver MSW. When the WLSSD Solid Waste Transfer Station was built, waste from the Carlton County Transfer Station was transported to the WLSSD facility before final delivery to a land disposal facility, beginning in 1994. The direct delivery of Carlton County waste to the City of Superior Landfill is mutually beneficial, saving wear and tear to the WLSSD Transfer Station and conserves energy and costs.

The City of Superior Landfill serves the City of Superior, Douglas County, and the WLSSD expanded solid waste service area, covering much of northeastern Minnesota. Approximately 125,000 tons of waste was delivered to the landfill in 2019. Banned wastes include hazardous waste, infectious waste, appliances, tires, electronics, and recyclables. The WLSSD disposal contract with the Superior Landfill expires on June 30, 2026.

The Superior Landfill is permitted to accept MSW. Opening in 1976, the Landfill is designed to hold up to 4.4 million cubic yards of material, and is expected to reach capacity in mid-2026. The Landfill takes measures to control environmental impacts by the use of daily cover, controlling litter, leachate collection and methane gas collection. Leachate is pumped to the City of Superior wastewater treatment plant and the methane gas is flared.

Table 3-5: NE Minnesota MMSW Waste Flow

| County | Estimated Quantity Generated for Disposal in 2020 (Tons) | Current Landfill Facilities Being Used |
|---|--|--|
| Aitkin | 9,777ª | - East Central Solid Waste Commission Landfill (Mora, MN) - Elk River Landfill (Elk River, MN) - Lake Area Landfill (Sarona, WI) |
| Carlton | 10,670a | -Superior Landfill (Superior, WI) |
| Cook | 3,065a | -Superior Landfill (Superior, WI) |
| Itasca | 29,194ª | -Elk River Landfill (Elk River, MN) |
| Koochiching | 7,493 ^{a,b} | -Mar-Kit Landfill (Hallock, MN) -St. Louis County Regional Landfill (Virginia, MN) |
| Lake | 5,759a,c | -Superior Landfill (Superior, WI) -St. Louis County Regional Landfill (Virginia, MN) |
| St. Louis | 53,481ª | -St. Louis County Regional Landfill (Virginia, MN) |
| WLSSD | 47,689a | -Superior Landfill (Superior, WI) |
| Region Total | 167,128 ^d | |
| Total to Superior Landfill (Carlton, Cook, Lake, and WLSSD) | 67,183 ^d | E-) |

(a) Derived from Goal Volume Table data provided by MPCA and confirmed via County provided data.

(b) Nearly all MSW transported to Mar-Kit Landfill; one township goes to St. Louis County Regional Landfill.

(c) Nearly all MSW generated transported to Superior Landfill; Fall Lake Township goes to St. Louis County Regional Landfill.
(d) Includes all waste generated within Carlton County, including the portion of Carlton County within WLSSD boundaries.

As reflected above, the northeast region disposed of an estimated 167,000 tons in 2020, which translates into approximately 450 tons per day of MSW. An estimated 40-percent of the region's MSW was disposed at the Superior Landfill in Superior, Wisconsin, while 32-percent of the region's MSW was disposed at the St. Louis County Landfill, with the remainder being disposed at other landfills outside the region.

3.3 RECYCLING

Residential recyclable materials are collected through curbside and/or drop-off throughout the region, as shown in Figure 3-2 and Table 3-6. For the purposes of Figure 3-2, "Recycling" refers to any site that stores, processes, or transfers recycling materials. The list of recyclable materials covers at least four major categories per Minnesota Statute 115A.552. Many municipalities in the region through ordinance or contract require haulers to collect residential recyclable materials via curbside. Typically, the remaining unincorporated areas of the Counties/WLSSD offer collection of source-separated materials via drop-offs, to meet the requirements of Minnesota Statue 115A.555. St. Louis County provides the only public residential materials processing facility within the region at its waste management facility located in Virginia. Since 1998, St. Louis County has contracted with private service providers to operate the County's recycled materials processing facility near the Regional Landfill in Virginia. The facility was built in 2000 and has the capacity to process up to 12,000 tons of recyclables per year. Some of the public and private transfer stations located in the region provide very limited recyclable materials separation and processing before materials are hauled for recovery and/or sale to end markets. Waste Management and Hartel's Disposal, located within the WLSSD area, offer single stream residential curbside recyclable materials collection, consolidate the materials at local transfer facilities, and long haul the materials to a processing facility in the Twin Cities for recovery and marketing for sale.

Goodwill Industries, in partnership with the State and regional solid waste authorities including WLSSD, St. Louis County and Carlton County has initiated a sustainable mattress recycling program. Mattresses are delivered to Goodwill from local retailers, counties, universities and the lodging industry. The mattresses are subsequently deconstructed by Goodwill and the separated materials are marketed to recyclers.

County Cities with Curbside Recycling Aitkin Aitkin City, Hill City Carlton Cities and Townships within the WLSSD - Major cities include Cloquet, Scanlon, Carlton and Esko Cook Cities of Grand Rapids, Coleraine, La Prairie, Calumet, Itasca Nashwauk, Keewatin, Marble, Deer River, Cohasset, and Taconite Koochiching International Falls and Rainier (provided by the County once per month, via sign up) Lake Offered County-wide via ordinance St. Louis Eveleth, Mountain Iron, Virginia WLSSD Duluth, Proctor, Hermantown and townships

Table 3-6: Cities with Curbside Recycling

3.4 TRANSFER STATIONS/DROP SITES

Table 3-7: Northeast Region Transfer Stations and Drop Sites

| County | Facility | Location | Materials Collected |
|-------------|--|--|--|
| Aitkin | Aitkin County Recycling Center (operated by WM) | Aitkin | Aluminum cans, OCC, glass containers, plastic #1, 2, 4, 5, newspaper, office paper, magazines, used oil/filters |
| | McGregor Transfer Station (operated by Countryside Sanitation) | McGregor | Aluminum cans, OCC, glass containers, plastic #1, 2, 4, 5, newspaper, office paper, magazines, used oil/filters |
| | Garrison Transfer Station (private) | Aitkin | MSW, appliances, scrap metal, C & D |
| Carlton | North Carlton County Transfer Station | Twin Lakes Township | MSW, C&D, recyclables, appliances, tires, used oil, antifreeze, electronics, brush, yard waste, scrap metal, household hazardous waste, product exchange and reuse |
| | Staffed Recyling Centers | Barnum, Moose Lake, Carlton, Perch Lake Township, Esko | Aluminum cans, glass, mixed paper, magazines, plastic, tin cans, cardboard |
| | Unstaffed Recycling Centers | Blackhoof, Holyoke, Kettle River, Mahtowa, Cromwell, Wright | Aluminum cans, glass, newspaper, plastic, tin cans |
| | Nordstrom's Sanitation Transfer Station (private) | Moose Lake | MSW, white goods, C&D, tires, mattresses, newspaper, office paper, OCC, food cans, magazines, phone books, oil, aluminum cans |
| Cook | Cook County Recycling Center | Grand Marais | Glass, cardboard, magazines, newspaper, mixed paper, aluminum, steel, tin, plastic, oil filters, motor oil, budget shop for reusable items |
| | Tofte Transfer Station | Tofte | MSW, recycling |
| | Northshore Waste Transfer Station (private) | Grand Marais | MSW, electronics, tires, C&D. No yard waste or HHW |
| | Rural Drops | Lutsen, Grand Portage, Poplar Haus, Voyageur Outfiter | |
| Itasca | Itasca Co. Transfer Station & Recycling Center (operated by WM) | Cohasset | MSW, ferrous and aluminum cans, OCC, glass containers, plastic #1, 2, 4, 5, newspaper, office paper, magazines, C&D, HHW, bulky items |
| | 12 canister sites | Bass Lake, Bigfork, Bray Lake, Deer River, Goodland, Iron Range, Long Lake, Sago, Spring Lake, Squaw Lake, Sunrise, Suomi | The above materials, except C&D. Silverdale MSW only |
| Koochiching | Koochiching County Transfer Station | International Falls | MSW, office paper, newsprint, magazines, #1 and 2 plastics, aluminum/tin cans, tires, appliances, TVs, scrap metal, OCC, glass bottle |
| | 6 manned canister sites | Big Falls, Birchdale, Littlefork, Loman, Mizpah, Ray, Silverdale | All above materials except glass. Silverdale site is MSW only. |
| | 3 recycling trailers | | All above materials, except glass |
| Lake | Lake County Recycling Center (operated by knife River DAC) | Two Harbors | Glass, plastic containers, aluminum cans and foil, magazines, mixed/office paper, newspaper, cardboard, used motor oil and filters |
| | 2 recycling trailers (Thelma and Louise) | Travels to event around the County such as St. Urho's Parade, Grandma's Marathon, Two Harbors 4 th of July, Heritage Days, Bay Days, Lake County Fair, etc. | |
| | Fall Lake Canister Site | Fall Lake Township | MSW, recyclables listed above |
| | John's Sanitary | Silver Bay | Recyclables |

Table 3-7 (Continued): Northeast Region Transfer Stations and Drop Sites

| County | Facility | Location | Materials Collected |
|-----------|----------------------------|-----------|---|
| St. Louis | Brookston Transfer Station | Brookston | MSW, appliances, scrap metal, recyclable materials, |
| | | | electronics, mattresses and box springs, used oil and |

| | | | filters, anti-freeze, fluorescent tubes, vehicle batteries, demo material, yard waste |
|-------|--|---|--|
| | Cook Transfer Station | Cook | All of the above |
| | Hibbing Transfer Station | Hibbing | All of the above |
| | Hudson Transfer Station | Aurora | All of the above |
| | Northwoods Transfer Station | Ely | All of the above |
| | 19 canister sites | | MSW, recyclables, appliances, fluorescent tubes, waste oil, demo, scrap metal, tires, and yard waste |
| | St. Louis County Landfill and Recycling | Virginia | |
| WLSSD | Material Recovery Center (MRC) | Rice Lake Township | Brush, dimensional lumber, mattresses, scrap metal, recyclables, electronics, appliances, tires, batteries, fluorescent lightbulbs, misc. mixed waste, reuse area for items such as furniture, books, bikes, lawnmowers, and building materials. |
| | Transfer Station | Duluth | Open to licensed haulers only to deliver MSW collected within the WLSSD service area, in addition to Lake and Cook County, and Commercial MSW from Douglas County, WI |
| | Staffed recycling drop off facilities | Canosia, Duluth Township, North Star, Grand Lake, Solway, Lakewood, Fredenberg, Midway, City of Rice Lake | |
| | Organics/Yard Waste Composting Facility | Duluth | Grass clippings, leaves, brush, holiday trees, food waste |

3.5 HOUSEHOLD HAZARDOUS WASTE (HHW)

WLSSD supports event collections and transports materials to its HHW facility (2626 Courtland St., Duluth) with the northeast region counties. The counties of the northeast region participate in the Very Small Quantity Generators (VSQG) collection program in cooperation with state agencies and WLSSD. Each County distributes educational information including print, broadcast, community forums, presentations, and displays at events. Several counties, including Carlton, Itasca St. Louis, and WLSSD have a product exchange area free to residents. **Table 3-8** describes the HHW programs within the northeast region.

Table 3-8: Northeast Region HHW Programs

| County | HHW Collection | Cost |
|--------|----------------|------|
| | | |

| Aitkin | One mobile event for citizens; One mobile event for businesses | No cost to citizens |
|-------------|---|--|
| Carlton | Facility at North Carlton County Transfer Station open May- October on Saturdays | No cost to citizens Businesses should use WLSSD Clean Shop |
| Cook | Facility at Cook County Recycling Center and annual events with WLSSD | No cost to County residents |
| Itasca | Facility at County Transfer Station two days/month spring – fall, one day/month in the winter or by appointment and facilitated by WLSSD staff | |
| Koochiching | Bi-annual collection by WLSSD at International Falls Transfer Station, annual mobile collection events at five other locations | No cost to citizens, fees apply to businesses registered under Clean Shop |
| Lake | Facility at Lake County Recycling Center open Wednesdays from May-Sept. | |
| St. Louis | Facilities at Virginia Landfill and Hibbing Transfer Station provide year round collection, HHW collection events in remote areas, access to WLSSD facility via contract. VSQG by appointment only, collections at county and township facilities | Fee for VSQG collection in cooperation with WLSSD and B_CLEAN |

The WLSSD HHW program keeps thousands of pounds of paint, mercury and other potentially toxic products out of our waters, landfills and the environment. Currently, WLSSD makes use of State of Minnesota contracts for affordable disposal, helping to financially sustain its programs. Reducing residential and business use of toxic materials continues to be the best approach to preventing pollution and is a cornerstone of WLSSD public education campaigns. The WLSSD HHW program consists of several components:

- HHW Facility operations, northeast Minnesota region sponsor and mobile seasonal collections in the northeast region;
- Clean Shop operations, business assistance and mobile seasonal collections in the northeast region;
- Product Reuse Center;
- Collection of unwanted pharmaceuticals through its Medicine Cabinet Cleanout collection events and several Take it to the Box medication disposal sites.

A permanent HHW facility was constructed in 1994 adjacent to WLSSD's regional wastewater treatment plant. This permanent facility has seen several improvements since that time. The WLSSD operates the HHW Facility and sponsors the MPCA's Regional HHW Program for the seven-county northeastern Minnesota region. There are five county-operated collection facilities located in St. Louis (2), Carlton, Lake

and Itasca counties (with a hazardous waste storage shed in Cook) in addition to the main facility at WLSSD. The WLSSD owns and operates a mobile collection unit used to stage household and business hazardous waste collections in the counties. The WLSSD staffs all event collections and provides technical support to county-operated local facilities.

Accepted materials include pesticides, cleaning solvents, mercury-bearing products, paints, hobby chemicals, wood preservatives, fluorescent lamps, aerosol products and more. Motor oil, oil filters, antifreeze, and other vehicle fluids are accepted from the public at the HHW Facility. An oil tank is available for self-service during the hours the HHW Facility is open. Commercial generators are referred to vendors for disposal of oil, filters, antifreeze, and automotive fluids. The WLSSD HHW Facility accepts all types of batteries from households. Residents are advised to place alkaline batteries in the trash. All other batteries are recycled with various vendors. The WLSSD provides disposal information for materials not accepted at the facility. Residents are responsible for keeping HHW out of their garbage and transporting it to the HHW Facility.

WLSSD operates the Clean Shop, a collection program for Very Small Quantity Generators (VSQGs generate less than 220 pounds of hazardous waste per month) of hazardous waste. The Clean Shop is a program designed to help businesses with small amounts of hazardous waste manage it properly, easily and affordably. The program's objective is to eliminate hazardous materials from the region's waste stream by providing disposal services and technical assistance for VSQGs. The program can also accept up to 2,200 pounds in a one-time clean out from businesses, which no longer generate hazardous waste. Services are available locally by appointment. WLSSD also provides residential and VSQG hazardous waste collection services to the seven counties in the northeastern Minnesota region through a regional contract, providing staff and a mobile collection truck. The mobile collections enable counties without regular collection facilities to hold seasonal collection events for residents and businesses. Participating businesses may also dispose of universal wastes (also known as "over-the-counter" wastes) on a first come, first serve basis (no appointment necessary) when the HHW Facility is open to the general public.

WLSSD operates its Product Reuse Center in conjunction with the HHW collection program in the WLSSD regional facility. As unwanted materials are brought to the facility by residents and businesses, they are evaluated by staff and sorted according to best use: reuse, recycling or disposal. Materials placed for reuse in this facility are governed by the requirements established in the HHW program and state agency contract, Minnesota Department of Agriculture recommendations, Minnesota Criminal Code, Stat. § 609.684, and the Federal Insecticide, Fungicide, and Rodenticide Act (FIFRA) [Minn. Stat. § 18B.30 and 18B.07].

Safe and usable products are available free-of-charge, reducing the amount of usable materials wasted. Unsafe and unusable waste is processed for shipping to the proper disposal and recycling sites. Product reuse areas are also set up at mobile collection events. The Product Reuse Center furthers WLSSD's goals of pollution prevention and waste reduction by offering a safe and legal alternative to disposing of hazardous items in the trash or down the drain. Waste is prevented by making smaller amounts of these materials

available for residents at no charge.

Staff continues to locally source vendors for more efficient management of recyclable materials (such as empty compressed gas cylinders) and supplies used for handling the hazardous wastes (like pallets and closed head 55-gallon steel drums). Utilization of the Product Reuse Center is on the rise, as a result of increased product availability and promotion of the facility. WLSSD offers residents two safe and legal options to dispose of unwanted medications: Medicine Cabinet Cleanout events and the Take it to the Box drop box program.

Medicine Cabinet Cleanout events provide residents with a free, safe and confidential drive-through option for disposing of unwanted medications. Medicine Cabinet Cleanout events are a community effort aimed at preventing accidental poisonings, diversion of medicines for illicit purposes and the introduction of pharmaceuticals into local waterways via improper disposal down the drain or toilet.

The Take it to the Box medication disposal program is a partnership with local law enforcement offering safe, free and anonymous disposal of unwanted medicines. Residents drop unwanted medicines in secure, monitored drop boxes located within law enforcement facilities. Collected medicines are incinerated at a permitted facility. WLSSD coordinates promotion of the boxes, provides technical support for the law enforcement agencies and pays for ultimate disposal.

The "A Healthy Environment Starts at Home" booklet is aimed at raising awareness about the use of toxic chemicals in the home. The program's key components include presentations and workshops for community groups, informational tables at community events, and a guidebook to help families understand the use, storage and disposal of toxic chemicals and their alternatives.

Through its HHW program and very small quantity generator (VSQG) program, WLSSD collects architectural paint and utilizes the State of Minnesota contractor to manage and transport paint materials collected from the public in the northeast region. The MPCA has a Joint Powers Agreement with WLSSD to pay WLSSD a portion of funds remitted by PaintCare, a stewardship organization, to the MPCA for collection and management of architectural paint by Minnesota counties.

3.6 YARD WASTE

Several Counties (Carlton, Cook, Itasca, Lake, St. Louis and WLSSD) within the region encourage residents to manage yard waste through backyard composting and mulching with a lawnmower. Otherwise, the locations listed below collect different varieties of yard waste in each County. **Table 3-9** describes the yard waste programs in the northeast region.

Table 3-9: Northeast Region Yard Waste Programs

| County | Drop Site Location | Finished Product |
|-------------|---|---|
| Aitkin | McGregor, Shamrock Township, Oak Ridge Demo Landfill | Compost available to residents at no cost |
| Carlton | North Carlton County Transfer Station, Moose Lake Compost Site, City of Carlton Compost Site, City of Cloquet Compost Site, WLSSD, Christmas tree recycling via Sappi Paper | Compost available for a cost at WLSSD |
| Cook | Cross River Pit, Big Bay Point Pit, Ball Club Road Pit, Pike Lake Pit, Caribou Lake Pit, East Bearkin Pit (with permit), Cook County Recycling Center (grass clippings only) | Compost available to residents at no cost to residents |
| Itasca | Itasca County Transfer Station, City of Grand Rapids, City of Keewatin, WM curbside | Compost available to residents at no cost |
| Koochiching | Kochiching County Transfer Station and sites in Littlefork, Big Falls, and Mizpah | Compost beneficially used as final cover at demo site and county landscape projects |
| Lake | Lake County Demolition Landfill, Two Harbors facility for residents only, Fall Lake Transfer Station, Silver Bay | Chipped and used as C&D landfill cover material |
| St. Louis | St. Louis County Landfill, Brookston Transfer Station, Cook Transfer Station, Hudson Transfer Station, Northwoods Transfer Station, County Highway 77 Site, Comstock Site, Soudan Site, other township and city sites and collection services throughout the year | Compost available to residents free of charge |
| WLSSD | WLSSD Yard Waste Compost Site (spring through fall), Materials Recovery Center, Holiday tree collection (2-4 week duration) | Garden Green Compost (meets standards for Class 1 compost) available for a cost |

3.7 SOURCE SEPARATED ORGANIC MATERIALS (SSOM)

In 2001, WLSSD began operating a source separated organic material (SSOM) composting facility, with construction funded through a grant from the MN Office of Environmental Assistance. The facility is permitted to process 60 tons/day of material (16,000 tons/year), including 40 tons/day of SSOM and 20 tons/day of yard waste. In 2010, significant investments were made to the facility with the construction of a 200'x300' concrete pad to improve operations and stormwater/leachate management. The WLSSD Board of Directors has adopted a \$0

tip fee for source-separated organic materials generated to encourage both in-District and out-of-District participation in the organics program.

The WLSSD Solid Waste Ordinance, initially adopted in 2006, required certain types of commercial and institutional entities within the St. Louis and Carlton County portion of the WLSSD to source-separate preconsumer organic material. Since then, additional updates to the Ordinance have broadened the categories of entities who must comply with the requirements. At present, about 160 commercial establishments participate, yielding approximately 3,000 tons of SSOM annually.

WLSSD manages six residential food waste drop site locations throughout the community in addition to locations at the WLSSD Material Recovery Center (MRC) and Household Hazardous Waste (HHW) facility. Waste from these drop sites are collected by a local hauler and transported to the WLSSD SSOM facility for processing. These drop sites generate about 50 tons or more each year that would otherwise remain in the waste stream and end up in the landfill. In 2021, WLSSD processed 2,156 tons of food waste at the facility while in 2022 a total of 1,837 tons were processed.

3.8 CONSTRUCTION AND DEMOLITION (C&D) DEBRIS MANAGEMENT

The Counties/WLSSD have a goal of minimizing the amount of construction and demolition debris that required land disposal. The Counties/District continue to encourage reuse and recycling programs that reduce the amount of construction and demolition debris requiring land disposal. These programs include education regarding the reuse and recycling of recoverable materials to reduce the amount of material deposition in landfills. **Table 3-10** provides detail on C & D material management locations within the region.

Table 3-10: Northeast Region C & D Debris Management

| Location | City/County |
|---|------------------------------|
| Bus | sinesses |
| Garrison Disposal | Aitkin, Aitkin County |
| Countryside Sanitation | Aitkin, Aitkin County |
| North Shore Waste | Grand Marais, Cook County |
| Core Advantage | Superior, WI, Douglas County |
| Cloquet Shamrock Landfill – SKB Environmental | Cloquet, Carlton County |
| Trout Demolition Landfill | Grand Rapids, Itasca County |
| DEM-CON dba General Waste | Keewatin, Itasca County |

| Demolicious | Duluth, MN, WLSSD | |
|---|---|--|
| Duluth Superior Landfill, LLC | Superior, WI, Douglas County | |
| Normandy Roll-Off & Disposal | Duluth, MN, WLSSD | |
| Vonco V Landfill (Veit) | Duluth, MN, WLSSD | |
| Waste Management Canyon (Voyageur) Landfill | Canyon, MN, St. Louis County | |
| Transfe | r Stations | |
| McGregor Transfer Station | McGregor, MN, Aitkin County | |
| Tofte Transfers Station | Tofte, MN, Cook County | |
| Koochiching County Transfer Station (SW550) | International Falls, Koochiching County | |
| Brookston Transfer Station | Brookston, St. Louis County | |
| Cook Transfer Station | Cook, St. Louis County | |
| Northwoods Transfer Station | Ely, St. Louis County | |
| Hudson Transfer Station | Aurora, St. Louis County | |
| Hibbing Transfer Station | Hibbing, St. Louis County | |
| WLSSD Materials Recovery Center | Duluth, MN, WLSSD | |
| WLSSD Transfer Station | Duluth, MN, WLSSD | |
| Canis | ter Sites | |
| Bray Lake Itasca County | | |
| Spring Lake | Itasca County | |
| French | St. Louis County | |
| Highway #77 | St. Louis County | |
| Soudan | St. Louis County | |
| Portage | St. Louis County | |
| Birchdale | Koochiching County | |
| Big Falls | Koochiching County | |
| Littlefork | Koochiching County | |
| Loman | Koochiching County | |
| Mizpah | Koochiching County | |
| Ray | Koochiching County | |
| Silverdale | Koochiching County | |
| | Landfills | |
| Itasca County Demolition Landfill (SW-448) | Cohasset, Itasca County | |
| Big Falls Demolition Landfill (SW-450) | Big Falls, Koochiching County | |
| Lake County Demolition Landfill (SW-398) | Silver Creek Township, Lake County | |
| St. Louis County Regional Landfill | Virginia, St. Louis County | |

3.9 CLOSED LANDFILLS

The Minnesota Pollution Control Agency (MPCA) Closed Landfill Program (CLP) exists to maintain certain mixed municipal waste landfills in the state over the long-term. Once landfills are enrolled in the CLP, the MPCA is responsible for their long-term care. The MPCA contracts with businesses to perform many services, including mowing, sampling and analysis, operating gas and groundwater treatment systems, and leachate collection and disposal. The current closed landfills in the northeast region are shown below in **Table 3-11**.

Table 3-11: Northeast Region Closed Landfill Sites

| County | Landfill Name | Year Closed | Closed Landfill Program |
|---------------|---|-------------|----------------------------|
| | Aitkin Area Sanitary Landfill (SW-145) | 1990 | Converted to SW-541 |
| Aitkin | Waste Management Oak Ridge Landfill (C&D) | 2020 | 2030 |
| | North Carlton County Landfill (SW-102) | 1994 | 1997 |
| Carlton | South Carlton County Landfill (SW-253) | 1990 | 1996 |
| Cook | Cook County Sanitary Landfill (SW-294) | 1999 | 2002 |
| | Bray Lake Demolition Landfill (SW-495) | 2011 | Converted to PBR |
| | Spring Lake Demolition Landfill (SW-494) | 2011 | Converted to PBR |
| Itasca | Grand Rapids Area Landfill | | 1996 |
| | Iron Range Landfill | 446 | 1996 |
| · · · · · · · | Northome Landfill (SW-225) | | 1995 |
| Koochiching | Landfill near International Falls (SW-191) | | 1995 |
| Lake | Lake County Castle Danger Sanitary Landfill (SW-140) | 1990 | 1996 |
| St. Louis | 16 landfills | ш. | 1996 |
| WLSSD | Rice Lake MSW Landfill (SW-232) | 1994 | 2001 |

3.10 County/WLSSD Policies and Goals

The Counties/WLSSD endorse Minnesota Statutes 115A.55, 115A.5501, and 115A.5502 which address and encourage waste reduction at its source through waste education programs, promotion of waste reduction, technical and financial assistance to solid waste generators, and reduction of packaging. The specific policies and goals for each of the Counties/District are further described in **Table 3-12**.

Table 3-12: Northeast Region Solid Waste Policies and Goals

| County | Policy and Goals | |
|---------|-------------------|--|
| Journey | 1 Giloy una Gouls | |

| Aitkin | Maintain and expand opportunities for waste reduction, recycling and reuse. Increase the amount funding and staff with cooperation from legislature, region, and private sector |
|-------------|---|
| Carlton | Maintain and expand existing cost-effective solid waste management programs, maximize waste reduction and reuse, education, recycling, create opportunities for cost-effective organics composting, reduce hazardous components, minimize MSW that must be landfilled. |
| Cook | Ensure viable outlets for waste materials, expand programs, increase levels of public information, education, and awareness, to work with waste haulers and support efforts of curbside recycling in Grand Marais, evaluate expansion of yard waste and source separated organics composting, and e-waste |
| Itasca | Goals outlined by the State which is to foster an integrated waste management system in a manner appropriate to the characteristics of the waste stream and thereby protect the State's land, air, water, and other natural resources and the public health. |
| Koochiching | Source separation efforts for waste mitigation and reduction (increased fees for unwillingness to separate, as per Mixed Load Policy), recycling efforts for some waste accepted at demo landfill, after hours policy prohibiting disposal outside of posted hours |
| Lake | Ensure viable outlets for waste materials via joint cooperation with private enterprises, enforcement of the Lake County Solid Waste Ordinance |
| St. Louis | Continue to provide outreach and implement collection of additional recyclable materials, consider a reasonable range of resource recovery options, |
| WLSSD | Reduce toxicity in waste generated, coordinate solid waste management among political subdivisions, reduce indiscriminate dependence on disposal of waste, separate and recover materials and energy from waste, and orderly and deliberate development and financial security of waste facilities including disposal facilities. |

3.11 Tribal Information

The Fond du Lac Band of Lake Superior Chippewa Reservation lies in Northeastern Minnesota adjacent to the city of Cloquet, Minnesota, approximately 20 miles west of Duluth. The Fond du Lac Reservation, established by the LaPointe Treaty of 1854, is one of six Reservations inhabited by members of the Minnesota Chippewa Tribe.

The Fond du Lac Band (Band) operates a Solid Waste Transfer Station located at 36 University Drive, Cloquet, MN. Band members are not charged for use of the transfer station. The Band uses two pick-up trucks with 6-foot boxes for curbside collection for band members unable to transport their refuse.

Waste Management currently has a contract with the Band to haul refuse to the Carlton County Transfer Station or directly to the Superior Landfill in Superior, WI. The Band does not have a curbside recycling program, but does accept cardboard, aluminum, plastic, appliances, electronics, mattresses, metals, batteries, and HHW for recycling and disposal as necessary at their transfer station.

The Band works in partnership with the Carlton County and St. Louis County Transfer stations, as well as the

local area waste collection vendors. **Table 3-13** summarizes the Fond du Lac Band solid waste budgets between 2018 and 2020.

| Year | Actuals |
|------|-----------|
| Tear | Actuals |
| 2018 | \$759,959 |
| 2019 | \$894,821 |
| 2020 | \$677,109 |

Table 3-13: Fond du Lac Band Solid Waste Budgets

The Grand Portage Reservation is located in Cook County in the extreme northeast corner of Minnesota, approximately 150 miles from Duluth. It is bordered on the north by Canada, on the south and east by Lake Superior and on the west by Grand Portage State Forest.

The Grand Portage Band (Band) owns a transfer station in Grand portage that accepts household waste, HHW, and various recyclables (cardboard, aluminum, plastic, paper, tin, and glass), as well as mattresses. Household waste within the Band is picked up from the transfer station and brought to the WLSSD. Recyclables are collected in county trailers and picked up by the county recycling center. The Band uses one C&D landfill, and partners with Cook County on some waste issues. Costs to operate and maintain the Grand Portage Band's solid waste and recycling system include two part time positions plus waste hauler costs, electricity, and propane.

The Bois Forte Band of Chippewa is located in northern Minnesota, approximately 60 miles south and west of International Falls, Minnesota. The Bois forte Band instituted curbside collection of MSW and recycling for their residents in 2011, this material is brought to the St. Louis County Material Recovery Facility (MRF)

3.12 Solid Waste Budgets

Table 3-14 summarizes each County/WLSSD's reported (unaudited) solid waste program expenses for their respective solid waste program between 2018 and 2020.

County 2018ª 2019a 2020a Aitkin \$260,360 \$311,171 \$289,878 Carlton \$1,678,892 \$1,736,217 \$1,795,420 Cook \$498,510 \$548,449 \$615,268 \$2,404,394 Itasca \$1,815,473 \$2,237,751

Table 3-14: Solid Waste Program Expenses

| Koochiching | \$1,207,569 | \$1,308,864 | \$1,618,198 |
|-------------|--------------|-------------|-------------|
| Lake | \$244,534 | \$248,957 | \$300,744 |
| St. Louis | \$10,712,478 | \$8,184,499 | \$8,051,132 |
| WLSSD | \$2,719,809 | \$2,866,246 | \$2,880,343 |

Source: Information provided by Counties/WLSSD.

3.13 Summary of Achievements, Opportunities, Challenges, and Problems

3.13.1 Market and Economic Conditions

One of the most significant challenges within the northeast Minnesota existing regional solid waste management system is transportation and hauling distance. St. Louis County, Minnesota's largest county by geographic size, provides canister sites throughout the County to facilitate collection and transfer of MSW to its MSW landfill centrally located in Virginia. WLSSD, more densely populated, provides a transfer station centrally located in Duluth for the consolidation of MSW for hauling to the Superior Landfill. The other counties in the region also use drop-offs and transfer stations to consolidate MSW. However, these counties long haul materials up to 180 miles one-way for disposal.

As for traditional curbside collected recyclable materials, the predominant approach is to consolidate and long haul the materials to the Twin Cities Metropolitan Area or out-of-state for additional processing and/or sale to end markets. The exception would be St. Louis and Lake counties, which processes the collected recyclable materials at their own materials recovery facility's. Overall, the lack of adequate materials processing capacity and regional end markets within the northeast Region results in challenging economic conditions for materials recovery.

3.13.2 Availability of Resource Recovery Programs or Facilities

There are no available resource recovery programs or facilities in the northeast Minnesota region since WLSSD ceased its processing of solid waste into refuse derived fuel to incinerate biosolids in 1999.

3.13.3 Availability of Local and State Funding Resources

This regional solid waste management plan was funded by the Counties/WLSSD and, in part, by the MPCA. Based on regional stakeholder meetings, there is a consensus that significant funding directed from the State of Minnesota to the northeast Minnesota region is needed to overcome key barriers to provide for the long-term success of the regional solid waste system, programs, and services.

⁽a) May not include all program expenses.

4.0 ALTERNATIVES ANALYSIS

4.1 Current Regional Program Cooperation

There are two current programs/service areas where regional collaboration between the Counties/WLSSD has been very successful. First, household hazardous waste management programs offered include individual county drop-off locations and/or collection events. The WLSSD provides support for each of the County programs including educational resources, technical assistance, access to a product reuse center, and transport of the materials to the WLSSD regional HHW facility for consolidation and final disposition via a state of Minnesota hazardous waste management contractor. This program has been very effective offering comprehensive services throughout the region with consistent program costs.

Second, the WLSSD facilitates regional MSW disposal. It operates a transfer station in Duluth to consolidate MSW for disposal originating not only from within WLSSD, but also from Lake County, Cook County, and the City of Superior. WLSSD a competitively procured agreement with the Superior Landfill located in Superior, Wisconsin for the disposal of MSW from the entities listed above. Moreover, WLSSD works collaboratively with these counties and Carlton County on several other solid waste programs.

Section 14.1 provides a description of the comprehensive regional stakeholder engagement process used to initiate the regional planning process and identify regional barriers and opportunities. One of the most critical barriers impacting materials diversion programs and cost-effective disposal are hauling distances. As a result, a detailed transportation analysis was conducted to compare hauling distances, costs, and greenhouse gas (GHG) emissions for alternative disposal locations for the various participating Counties/WLSSD.

4.2 Transportation Analysis

The participating Counties/WLSSD currently use multiple solid waste landfills for disposal as depicted in **Figure 3-1**. The costs for disposal vary considerably depending on the specific facility tipping fees and the distance the waste materials are hauled for disposal. The participating Counties/WLSSD propose to cooperate to develop MSW landfill disposal capacity within the region. Potential locations include the existing General Waste and Recycling industrial landfill near Keewatin and near a proposed landfill located in Canyon. It should be noted these locations do not represent the only potential locations in the northeast Region where an MSW landfill could be considered. These locations were used solely for this analysis.

4.2.1 Methodology

To quantify the benefits of the region moving forward with proposed MSW landfills in Keewatin and Canyon, a transportation analysis was performed for the northeast Minnesota region to characterize the one-way hauling distance, cost per ton benefits, estimated reduction in fuel usage, GHG reductions, and total fuel costs savings associated with the proposed system. A quantitative model was developed that incorporated the following key parameters as inputs:

- Hauling distance from each transfer station in the region to the current landfills the Counties/WLSSD in the region are hauling MSW*
- Hauling distance to the proposed Keewatin landfill for Aitkin, Itasca, and Koochiching counties*
- Hauling distance to the proposed Canyon landfill for Carlton, Cook, and Lake Counties, and the WLSSD*
- Annual MSW tonnage for each County/WLSSD (based on 2020 data)
- Fuel cost (set at \$5.00 per gallon diesel)
- Estimated personnel and equipment costs for hauling MSW for the respective Counties/WLSSD

Table 4-1 identifies the transfer stations located within the region, the respective landfills each currently hauls MSW, and the designated landfill each would haul MSW under the proposed system. The proposed landfills represent potential locations for new MSW landfills based on preliminary discussion with the participating Counties/WLSSD. It was assumed St. Louis County will continue to dispose of MSW at its landfill in Virginia, therefore St. Louis County was excluded from the transportation analysis.

^{*}It was assumed that the route taken from each transfer station to its respective landfill was the route identified via Google Maps when entering the addresses of the transfer stations and landfills.

Table 4-1: Current and Proposed Landfills for Each Transfer Station

| County | Transfer Station | Current Landfill | Proposed Landfill ^b |
|---------------------------|-------------------------------------|------------------|--------------------------------|
| Garrison Transfer Station | | East Central | Keewatin |
| Aitkin | McGregor Transfer Station | Sarona | Keewatin |
| | Countryside Transfer Station | Sarona | Keewatin |
| Carlton | North Carlton Transfer Station | Superior | Canyon |
| Cook | Tofte Transfer Station | Superior | Canyon |
| COOK | North Shore Transfer Station | Superior | Canyon |
| Itasca | Itasca County Transfer Station | Elk River | Keewatin |
| Koochiching | Koochiching County Transfer Station | Mar-Kit | Keewatin |
| Lake | City of Two Harbors ^a | Superior | Canyon |
| WLSSD | WLSSD Transfer Station | Superior | Canyon |

⁽a) Because Lake County does not have a transfer station, hauling distances were calculated from the City of Two Harbors.

A map depicting current MSW hauling routes from each transfer station in the region is provided in **Figure 3-1** in **Section 3.2**. A map depicting proposed MSW hauling routes and distances to the Keewatin and Canyon landfills is provided below in **Figure 4-1**.

⁽b) Proposed Landfills represent potential locations for new MSW landfills based on preliminary discussion with the participating Counties/WLSSD.

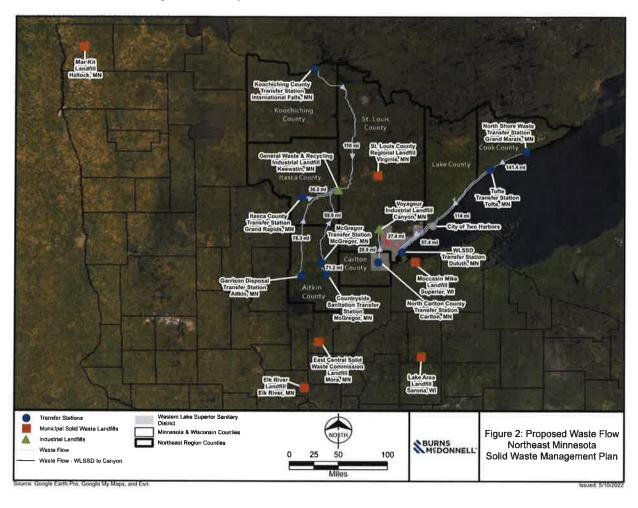


Figure 4-1: Proposed Waste Flow for Northeast Minnesota

Based on the inputs listed above, the cost per ton, gallons used per year, and annual fuel cost were calculated for each County/WLSSD. The metric tons of CO2 emitted per year was calculated based on the gallons of diesel used per year using the U.S. EPA's conversion, found at

https://www.epa.gov/energy/greenhouse-gases-equivalencies-calculator-calculations-and-references.

These outputs were then aggregated for the following three regions:

- The entire northeast Minnesota region
- Counties in the northeast region that would haul MSW to Keewatin under the proposed system (Aitkin, Itasca, and Koochiching Counties)
- Counties in the northeast region that would haul MSW to Canyon under the proposed system (Carlton, Cook, and Lake Counties, and the WLSSD)
- Counties in the northeast region that would haul MSW to Virginia under the proposed system (Carlton, Cook, and Lake Counties, and the WLSSD)

Using the results of this analysis, a set of summary tables and figures were generated that characterize the one-way hauling distance, cost per ton benefits, estimated reduction in fuel usage, GHG reductions, and total fuel costs savings for the proposed system compared to the current system.

4.2.2 Findings

The results of the analysis for the entire northeast region, the sub-region hauling MSW to Keewatin under the proposed system (Aitkin, Itasca, and Koochiching Counties), and the sub-region hauling MSW to Canyon under the proposed system (Carlton, Cook, and Lake Counties, and the WLSSD) are summarized in **Table 4-2**, **Table 4-3**, **Table 4-4**, respectively. The region wide annual fuel costs savings is estimated at more than \$440,000 and annual GHG reduction is nearly 900 metric tons of carbon dioxide.

| Parameter | Current | Proposed (To Keewatin & Canyon) | Reduction |
|--------------------------------|-------------|------------------------------------|-----------|
| One-Way Haul Distance | 976 | 716 | 260 |
| Cost per Ton | \$36.71 | \$25.67 | \$11.04 |
| Gallons Used/Year | 217,326 | 129,180 | 88,145 |
| Metric Tons of CO ₂ | 2,212 | 1,315 | 897 |
| Annual Fuel Cost | \$1,086,628 | \$645,901 | \$440,727 |

Table 4-2: NE MN Transportation Analysis: Region-Wide Totals

Table 4-3: NE MN Transportation Analysis: Aitkin, Itasca, & Koochiching Totals

| Parameter | Current | Proposed (To Keewatin) | Reduction |
|--------------------------------|-----------|---------------------------|-----------|
| One-Way Haul Distance | 663 | 350 | 313 |
| Cost per Ton | \$63.31 | \$30.67 | \$32.63 |
| Gallons Used/Year | 179,251 | 75,064 | 104,187 |
| Metric Tons of CO ₂ | 1,825 | 764 | 1,061 |
| Annual Fuel Cost | \$896,254 | \$375,319 | \$520,934 |

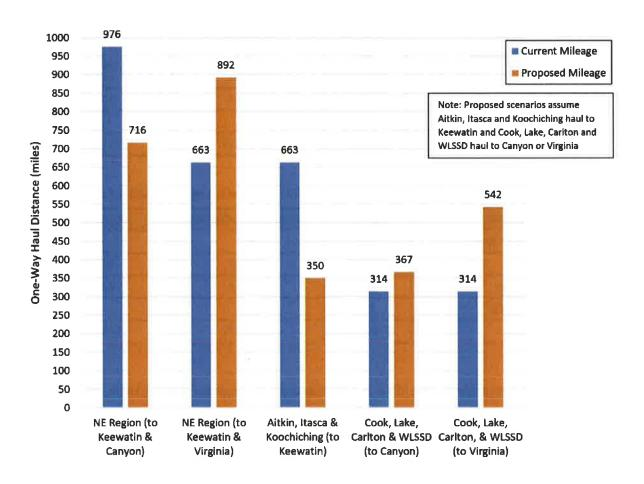
Table 4-4: NE MN Transportation Analysis: Carlton, Cook, Lake, & WLSSD Totals

| Parameter | Current | Proposed (To Canyon) | Reduction |
|--------------------------------|-----------|----------------------|-----------|
| One-Way Haul Distance | 314 | 367 | -53 |
| Cost per Ton | \$18.32 | \$22.21 | \$-3.89 |
| Gallons Used/Year | 38,075 | 54,116 | -16,042 |
| Metric Tons of CO ₂ | 388 | 551 | -163 |
| Annual Fuel Cost | \$190,374 | \$270,582 | \$-80,208 |

For the sub-region potentially hauling MSW to Keewatin under the proposed system (Aitkin, Itasca, and Koochiching Counties), it is estimated these counties would accrue annual fuel savings of nearly \$521,000 and an annual GHG reduction of more than 1,000 metric tons of carbon dioxide. For the sub-region potentially hauling MSW to Canyon under the proposed system (Carlton, Cook, Lake, and WLSSD), it is estimated these counties would accrue a moderate increase in fuel costs and GHG generation. However, **Figure 4-5** below characterizes the benefits associated with hauling to Canyon compared to the most likely alternative of hauling MSW to Sarona, Wisconsin, for disposal.

The results of the analysis for one-way haul distance, gallons used per year, and metric tons of CO2 emitted per year are depicted in **Figure 4-2**, **Figure 4-3**, and **Figure 4-4**, respectively.

Figure 4-2: NE MN Transportation Analysis: Current vs. Proposed One-Way Haul Distance



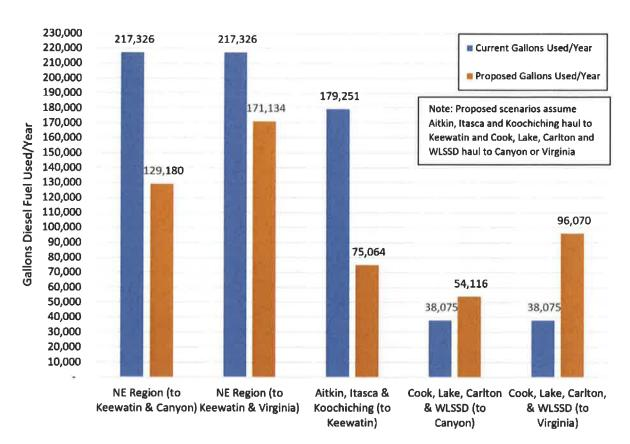


Figure 4-3: NE MN Transportation Analysis: Current vs. Proposed Gallons Used/Year

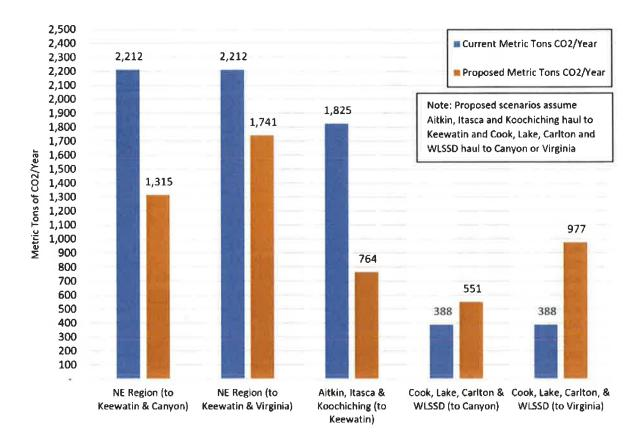


Figure 4-4: NE MN Transportation Analysis: Current vs. Proposed Metric Tons of CO₂/Year

It should be noted that for Carlton County, Cook County, Lake County, and the WLSSD, the proposed distance to the Canyon landfill is greater than the current hauling distance to the Superior Landfill. As such, the cost per ton, annual fuel usage, total cost, and annual GHG emissions are slightly higher for the proposed scenario than for the current scenario of hauling to Superior. Excluding the Canyon landfill, the next closest alternative for these Counties/WLSSD after the closure of the Superior Landfill is most likely the Lake Area Landfill in Sarona, Wisconsin. The aggregate distance for Carlton, Cook, and Lake Counties and the WLSSD to haul MSW to Sarona is nearly twice as much as hauling to Canyon. Therefore, while hauling to Canyon results in a slight increase in mileage over hauling to the Superior Landfill, it is significantly closer than hauling to the next closest alternative. The aggregate hauling distances for Carlton, Cook, and Lake Counties and the WLSSD to Canyon and Sarona are provided below in Figure 4-5. Detailed results of the transportation analysis are provided in Appendix B.

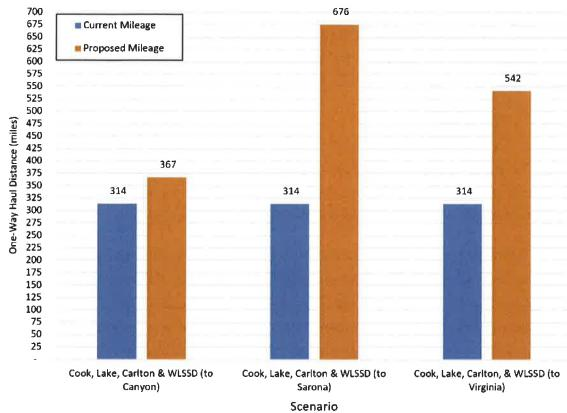


Figure 4-5: NE MN Transportation Analysis: Current vs. Proposed One-Way Haul Distance

4.3 Constraints and Barriers Limiting Independence from Land Disposal

The northeast region has well-established programs to address reduction, reuse, recycling and composting as characterized in the waste management hierarchy. There are no waste to energy recovery (WTE) facilities located in the northeast region and no region-generated MSW is currently being exported out of the region for energy recovery. Based on the volumes and types of materials generated, the northeast region proposes to use land disposal as the primary MSW management method over the next 10-years. The system constraints or barriers that limit the ability of the northeast region to achieve greater independence from land disposal are described below.

4.3.1 Geographic and Demographic

The northeast region with its seven counties and the WLSSD compose a very large geographic area. The nearest WTE facilities located in Fosston, Alexandria, Perham and Newport (RDF processing) range from more than 100 to over 200 miles from various locations within the region. The overall size and rural nature of the region makes it problematic to consolidate adequate quantities of MSW to long haul materials to these WTE facilities. For example, Grand Marias in Cook County located in the northeast corner of the region is nearly 200 miles from Aitkin County located in the SW corner of the region. Moreover, the northeast region is relatively rural in nature with Duluth representing the only community greater than 50,000 in population.

4.3.2 Financial

Transporting MSW from the northeast region to a WTE or RDF facility also faces financial hurdles. The current cost of fuel (e.g., >\$5 gallon of diesel) is prohibitive to long haul all of the region's MSW these distances when compared to the current and proposed system of land disposal. Aitkin, Itasca, and Koochiching currently long haul their MSW more than 100 miles for disposal and consider these costs as unsustainable.

4.3.3 Technical

Even if it were geographically and financially feasible to transport waste from the northeast region to one or more WTE or RDF facilities, it is uncertain if these facilities would have capacity to manage more solid waste in the future. Each of these WTE facilities currently serves their respective jurisdictions/regions and likely would need to expand to accommodate MSW from the northeast region.

4.4 Demonstration of No Alternatives More Feasible Than Land Disposal

The discussion in **Section 4.3** provides an explanation of the geographic, demographic, financial, and technical constraints to considering alternatives to land disposal outside the region. As part of the regional stakeholder engagement process, research was conducted and information presented on other potential MSW processing technologies such as gasification, pyrolysis, anaerobic digestion, fermentation, and a few other emerging technologies. Excluding anaerobic digestion, there are no commercially operating facilities in the United States applying these technologies to the management of MSW. As a result, the northeast region proposes to utilize land disposal as its primary management method upon maximizing materials diversion.

5.0 PROPOSED REGIONAL SOLID WASTE MANAGEMENT SYSTEM

Overall, the participating Counties/WLSSD have well-established integrated waste management systems designed within the framework of the waste management hierarchy. The primary differences between the Counties/WLSSD programs are program emphasis. The participating Counties/WLSSD offer an array of waste abatement and recycling programs supported by various approaches to MSW disposal. This section provides a description of the proposed County/WLSSD programs.

Additionally, based on multiple regional stakeholder meetings and interviews with SWONER and NEWAC representatives from each of the participating Counties/WLSSD, several priority solid waste management programs and services were identified along with a proposed approach for providing these programs/services using local resources, regional resources, or both. These regional efforts supplement the existing and proposed programs within the individual Counties/WLSSD.

Provided in the following section is a summary description of the proposed system in each of the primary programs/service areas. A timeline of the proposed regional initiatives is provided in **Figure 5-2 in Section 5.12**. The northeast region envisions benefits through regional cooperation and proposes the program initiatives described below.

5.1 SOLID WASTE REDUCTION AND EDUCATION

Each participating County/WLSSD has developed solid waste management education information resources (e.g., booklets, website, public service announcements) addressing a range of issues from source reduction and preparing and identifying materials for recycling to illegal dumping. The NE Minnesota region envisions benefits with regional cooperation to expand program education to multiple issue areas such as source reduction, sustainable materials management, organics management, construction & demolition materials management, recycling and possibly others.

A goal of the Solid Waste Officers of the Northeast Region (SWONER) and its member counties is to educate businesses and residents to move waste up the waste hierarchy and to ensure an environmentally sound waste management system. An informed and aware population will understand long-term effects of purchasing, consumption, and disposal habits with regard to composting, illegal backyard burning, special waste, waste reduction, reuse and recycling.

5.1.1 NE MN Region Coordinated Initiatives - Solid Waste Reduction and Education

Development and Implementation of a Regional Communications Plan

The northeast region Counties/WLSSD will create a regional communications plan that develops a coordinated solid waste management message and increasing community awareness on waste reduction, reuse and recycling, special wastes, composting, illegal backyard burning, etc.

The SWONER and its member counties will begin the process of developing a regional communications plan in 2024 with completion of the first draft in 2025. The communications plan will be developed by the SWONER counties with the WLSSD serving as the facilitator. The communications plan will be a living document that is monitored annually by the SWONER for needed updates and revisions. The communications plan will provide and enhance cooperation and a coordinated action and uniform solid waste management method message, increase awareness and participation by all sectors, reduce duplication of effort, and will be seen as an ongoing project. As a component of the communications plan, the development of a regional webpage will be considered as a location for regional solid waste resources, educational materials, regional messaging, etc.

Funding for the facilitation and development of the communications plan will be incorporated into the existing operating solid waste budget of WLSSD. Potential printing or distribution costs of developed materials would be covered by the individual counties.

In addition to the regional communications plan outlined above, the Counties/WLSSD intend to maintain current waste reduction programs. Each entity recognizes that it must serve as an example to local municipalities, businesses and residents by reducing waste generated at County/WLSSD sources. It is a goal of each of the Counties/WLSSD to educate its citizens, businesses and institutions about the important aspects of solid waste management, including educating the general public and business community on the how, why, when and where to reduce, reuse, recycle, and that disposal of solid waste in the region must be carried out in an environmentally sound manner.

5.1.2 County/WLSSD Local Initiatives – Solid Waste Reduction and Education

The WLSSD's primary goal is to provide area residents, businesses, organizations, and local units of government with the necessary information to comply with all applicable solid waste rules and regulations. Additionally, WLSSD aims to provide information that will help constituents to go "beyond the basics" and make other solid waste management decisions that reduce their impact on the natural environment. Over the next 10 years, WLSSD will:

- Focus on diverting reusable materials to reduce materials sent for land disposal.
- Continue its public education programming devoted to waste reduction and reuse.
- Use data derived from waste characterization studies to identify additional opportunities for waste diversion and reduction.
- Increase efforts to work with event organizers to reduce the waste created at special events
- Participate and collaborate with regional partners including NEWAC, SWONER, municipalities
 and other groups to develop and promote innovative and cooperative reuse, recycling and waste
 reduction efforts.

WLSSD will continue to evolve its utilization of information delivery methods as new technologies emerge and information consumption preferences change and use surveys, focus groups, and other data collection methods to understand gaps in community waste management knowledge. Over the course of the next ten years, WLSSD education and public outreach will evolve to fit the changing needs of the solid waste programs and those of the general public. A variety of new programs and improvements to existing programs will likely occur. The underlying goal to help citizens make good choices about solid waste management may be realized in different ways as new technologies develop and community needs change.

St. Louis County

St. Louis County considers public education the most important component in its strategy to achieve waste abatement goals and is planning accordingly. Over the next ten years, ongoing public education will be provided for all elements of the solid waste management program that can benefit from an informed public. The goal of the County is to provide public education to all SWMA residents. St. Louis County will increase its waste reduction efforts on the business and industrial sectors with emphasis on source reduction, buying recycled, procurement, waste reduction and recycling, and hazardous waste management. Solid Waste staff will provide technical assistance and on-site visits when requested.

The County education programs will continue to address such topics as source reduction, reuse, recycling, and proper disposal of household hazardous waste. The staff will utilize the following media resources to achieve maximum program awareness including paid advertising, news releases, newsletters

and flyers, radio announcements, staffed booths and displays the County web site, YouTube, Facebook and other social media. The County will inform businesses about and encourage participation in the Minnesota Materials Exchange program, which connects generators and potential users of unwanted materials. St. Louis County intends to continue existing waste education programs with emphasis on recycling, source reduction and business waste management alternatives utilizing staff presentations, pamphlets, and displays and mailings. Staff will facilitate networking with resources such as MnTAP.

Carlton County

Future solid waste reduction activities will be based on strategies that motivate residents and businesses to manage waste in a manner that reduces overall waste generation. Carlton County plans to continue existing source reduction activities including continued enforcement of Ordinance No. 17, and amendments, that governs the collection and disposal of all solid waste materials, requires recycling by residents and businesses, bans illegal dumping activities and the disposal of recyclable materials (including electronics) in the Superior, Wisconsin landfill, expansion of the food waste collection program, starting with a collection site in the City of Cloquet, supporting and continuing funding for the Product Exchange area for use by businesses and residents at the North Carlton County Transfer Station.

Carlton County will continue funding for solid waste education to residents and businesses through a quarterly Resource and Recycling newsletter, the distribution of specialized waste reduction/recycling materials pertaining to techniques and programs, and on-site visits to certain facilities including schools and public institutions and will promote a product stewardship initiative for manufacturers and retailers aimed at specific wastes including consumer electronics, paint and mercury switches.

Additionally, Carlton County will continue the current waste education activities over the next 10 years, including the following:

- Staffing and supporting materials for on-site visits to certain public facilities including schools and institutions, businesses and other organizations.
- Distributing materials to business and residents regarding alternatives to illegal dumping, and waste reduction and recycling information and opportunities.
- Funding periodic newspaper education campaigns with continued articles and advertisements in local news media.
- Support and distribution of informational brochures at sites around the County such as the courthouse, Human Services building, public schools, and libraries.
- Support and funding for hazardous waste education at schools, community and regional events, community group meetings, businesses.

Carlton County will provide waste education information to residents, businesses and organizations about reducing waste through reuse, reduction and recycling strategies and will provide waste education

information to the public to discourage improper disposal and illegal dumping of waste materials through local media, locally produced pamphlets, newsletters and community education programs.

Aitkin County

In Aitkin County, solid waste reduction is regarded as the primary solid waste issue. Over the next 10 years, Aitkin County will strategize on diverting more recyclable and reusable items from the waste stream, offer more canister and yard waste sites throughout the county, offer incentives to residents to increase backyard composting, and increase efforts to collaborate with event organizers, regional partners, and the general public to create a reuse, recycling and waste reduction revival county-wide.

Aitkin County's future solid waste education and public outreach will continue to execute past and very effective forms of communication through the County website, through newspaper advertisements, local radio interviews, on-site visits to area public schools, and an educational booth at the Aitkin County Fair. A variety of new programs will and must evolve to remain effective at our unwavering goal of providing residents, businesses, and organizations with the necessary information to comply with all county and state waste rules and regulations going into the future.

Cook County

Cook County considers public education the most important component in its strategy to achieve waste abatement goals and is planning accordingly. Over the next 10 years, ongoing public education will be provided for all elements of the solid waste management program that can benefit from an informed public. The goal of Cook County is to provide public education to all businesses, residents, and tourists. Cook County will focus its future waste reduction programs to encourage residents and businesses to manage their solid waste and keep it out of the waste stream. There is an economic incentive for non-residential units to reduce waste through the volume-based commercial hauling fees. The system of allowing hauling companies to set collection rates will continue for the foreseeable planning future.

Cook County will support efforts made by MPCA and other agencies to reduce waste generated by businesses and residents. Cook County's role may be to answer questions, hand out literature, make presentations to businesses or civic groups, or advertise at Grand Marais festivals.

Cook County will increase its solid waste education programs to encourage proper management and disposal waste. By educating the public, Cook County gains and maintains public support and involvement in solid waste programs, projects, and activities.

The Cook County proposed solid waste management system involves online education. Proper waste management and waste disposal information may be found on the Cook County website, along with relevant addresses and phone numbers. Cook County staff developed flyers and informational handouts

for placement in various local businesses and will continue to provide material upon request. Cook County's participation at Grand Marais festivals will continue, as will participation in local talk radio promotional campaigns to encourage recycling and proper solid waste management. While no specific budget has been dedicated to the management of new programs for waste reduction within Cook County, the County expends between \$1,000 and \$2,000 annually.

Itasca County

Itasca County recognizes that waste reduction is a primary activity in solid waste abatement efforts. Waste reduction is identified as the highest priority waste management method in accordance with State goals.

Itasca County is committed to researching the possibilities of impacting the disposal process through the expansion of its reduction and recycling program. Regional studies have shown that a substantial portion of the County waste steam is organic in nature and could avoid landfilling. Itasca County will be working with its partners to implement organic collection and composting of waste where practical. Itasca County Environmental Services Staff will be working with the Itasca County Board of Commissioners through its lobbyist and Association of Minnesota Counties (AMC) to support legislative efforts that will promote statewide waste reduction programs.

The County will encourage businesses to develop a Waste Reduction Program with County Assistance by participating in the MnTAP statewide program grant being launched in rural areas and towns with a population of 10,000 or less to improve the economy and quality of life in rural America. Contact between County staff businesses, municipalities, and government entities will be made through continued presentations to schools, local business associations, and Chambers of Commerce. The County staff also maintain contact with government entities on a regular basis through regional and local planning meetings. Itasca County will continue to implement the existing waste education programs previously discussed as well as to develop new waste education programs. Continual training of staff and keeping

them up to date is primarily an in-service function. Staff will keep informed of available materials and activities through mailings, seminars, networking with other solid waste professionals and contact with agencies such as the MPCA MnTAP, University of Minnesota Extension Service, and others. Itasca County will continue to implement a comprehensive public education program. Proper participation in the source separate education program including reviewing the types of materials recycled, proper preparation of materials, and the location of drop off centers will be available on the County website, as well as brochures and hand-outs. Waste Reduction, litter prevention, and yard waste composting will also be emphasized in the public information program. Information about the proper handling of household hazardous waste is an important part of the education program. Commercial,

industrial, and institutional recycling will be promoted by the way of personal contact with key personnel within businesses and organizations in the County.

Koochiching County

The Koochiching County Environmental Services Department understands the importance of having an informed public. The business of managing solid waste is continually evolving. The County invests, heavily in advertising in local venues. This includes radio, television, and newspaper. Most of these advertisements focus on informing the public about general facts involving MSW, and recycling. The County considers education to be the cornerstone of its waste management plan. Ongoing public education and input has become an integral part of developing and modifying, day to day operations. An informed and educated public is an essential requirement for achieving our long-term goals of reducing MSW and increasing recycling. Koochiching County understands that there are avenues available that may fit into its current solid waste strategies that could reduce the volumes of MSW and demolition waste currently going to landfills. Koochiching County plans to invest more into rural advertising in the smaller papers, as this seems to be the County's weakest areas of performance in regards to MSW mitigation and involvement in recycling programs. There is an opportunity for the County to partner with businesses and local units of government (e.g., City of International Falls) to provide more accessibility for recycling and increase recycling rates.

Lake County

Lake County will continue to support efforts made by MPCA and other agencies to reduce waste generated by businesses and residents. Lake County will continue its waste reduction programs to encourage residents and businesses to manage their solid waste and keep it out of the waste stream. There is an economic incentive for non-residential units to reduce waste through the volume-based commercial hauling fees offered by some collectors. Lake County will continue working with NEWAC and SWONER regional groups to promote waste reduction in northeast Minnesota.

Lake County plans to increase its solid waste education programs to encourage proper management and disposal of County waste. By educating the public, Lake County gains and maintains public support and involvement in solid waste programs, projects, and activities. Lake County education includes web-based and social media platforms. Proper waste management and waste disposal information can be found on the Lake County website, along with relevant addresses and phone numbers. Lake County also provides residents and businesses education materials. In 2019, Lake County published a Residential Waste and Recycling Guide that was mailed to every household in the county. The Guide was distributed to Lake County facilities (recycling center and landfill) and local organizations (SWCD, 4H etc.). The guide is currently available on the Lake County website. It is anticipated that the guide will be updated every few years to keep the information up to date. The Lake County budget for solid waste education is expected to remain steady over the next 10-years as the integrated solid waste system becomes more established and

| anderstood in the County. | NE MN Regional Solid Waste Management Plan understood in the County. | Proposed Regional Solid Waste Management System | |
|---------------------------|--|---|--|
| | understood in the County. | | |
| | | | |
| | | | |
| | | | |
| | | | |
| | | | |
| | | | |
| | | | |
| | | | |
| | | | |
| | | | |
| | | | |
| | | | |
| | | | |
| | | | |
| | | | |
| | | | |
| | | | |
| | | | |
| | | | |
| | | | |
| | | | |
| | | | |
| | | | |
| | | | |
| | | | |
| | | | |
| | | | |
| | | | |
| | | | |
| | | | |
| | | | |
| | | | |
| | | | |

5.2 RECYCLING

Each of the participating Counties/WLSSD offers a combination of drop-offs and curbside collection in cooperation with its municipalities and townships for the collection of recyclable materials. The extent to which each of these collection services are offered varies based on several factors including population density, private hauler engagement, available SCORE funding, and extent of cooperation between local governments. The Northeast Minnesota region envisions benefits with regional cooperation to grow recycling programs throughout the region through the initiatives outlined in this section.

5.2.1 NE MN Region Coordinated Initiatives - Recycling

Regional "Recycle Right" Campaign

The Counties/WLSSD in the Region will improve recycling programs though establishing a "recycle right" education campaign and purchase recycling carts for residential curbside recycling collection programs. The Recycling Partnership (TRP) is the largest recycling non-profit in the United States. TRP offers both technical assistance and financial resources to local governments to improve recycling programs throughout the United States. TRP has experience providing assistance to regions where local governmental recycling programs vary related to the types of materials and form of collection. Wheeled containers/cart purchases would be explored in conjunction with current residential curbside recycling programs to provide more capacity and convenience for customers.

The Counties/WLSSD will seek funding from The Recycling Partnership through initiating discussions and submitting a grant application in the second half of 2024 with potential funding in 2025. The campaign would be a two-year program to strengthen existing education programs by implementing a region-wide campaign to inform residents and businesses of the "dos" and "don'ts" of recycling and providing wheeled containers/carts for select municipal programs.

Retrofit the St. Louis County materials recovery facility (MRF):

This would create a state-of-the-art multi-stream processing facility with increased capacity to handle the region's residential and commercial recyclable materials. St. Louis County's MRF is the only publicly owned recyclable materials processing facility located in the NE MN region. It currently processes up to 6,000 tons per year (TPY) of recyclable materials collected through curbside programs, drop sites, and canister sites located throughout the County. The MRF retrofit would include the addition of a state-of-the-art automated single stream processing system capable of processing up to 15 tons per hour of commingled recyclable materials and updated state-of-the-art processing equipment to process source separated materials.

St. Louis County has submitted a grant application to the U.S. EPA (Recycling Infrastructure Act) to fund the design and construction of the MRF retrofit. St. Louis County would seek to enter into agreements with the other Counties/WLSSD in the region to accept and process their recyclable materials upon completion of the retrofit. If funded in 2024, it is anticipated the design and construction would take place in 2024 and 2025 and the MRF would begin serving multiple counties by 2026.

<u>Upgrade existing publicly owned transfer stations to accept and consolidate commingled</u> recyclables:

This initiative would develop regional collection points for material for long haul to the proposed St. Louis County retrofitted MRF or an alternative cost- competitive, commingled materials processing facility. As a result of the proposed "recycled right campaign" and increased use of recycling carts, the projected increase in quantities of recyclable materials collected will need to be cost effectively consolidated and hauled to a commingled materials processing facility. Upgrading materials handling capabilities at public transfer stations (e.g., WLSSD, Koochiching) will improve program efficiencies by reducing hauling costs.

The plan participants would secure funding through their own capital improvement programs or MPCA Capital Assistance Program. The proposed schedule would align with the planned upgrade of the St. Louis County MRF to begin operations in 2027. WLSSD has funds allocated in its capital improvement program to complete a facility analysis at the existing transfer station to explore operational and waste handling/processing alternatives. This analysis of the WLSSD transfer station is planned for 2024 at a cost of \$125,000.

Establish partnerships with local manufacturers:

WLSSD will have discussion with local manufactures including USG in Cloquet and ST Paper 1, LLC in Duluth to accept targeted sorted office paper from the NE Region as feedstock for manufacturing new tissue, paper towels, and related products. WLSSD, in cooperation with local haulers, will reach out to the local ST Paper materials procurement officer to discuss the potential to accept additional sorted office paper directly from the region in 2024. Likewise, northern areas of the region will look to establish a partnership with Package Corporation of America (PCA) in International Falls to accept office paper from the NE MN Region as feedstock for manufacturing writing paper and associated products. Koochiching County will reach out to the local PCA materials procurement officer to discuss the potential to accept additional recyclable fiber directly from the region in 2024. No additional funding is necessary for this initiative.

The opportunity exists to build upon an existing WLSSD public/private partnership for the collection of film plastic from residents and local businesses and marketing of the material for recycling. The WLSSD has developed a program with a local solid waste hauler to accept source separated film plastic collected at township recycling sheds and the WLSSD Materials Recovery Center (MRC) for recycling and use in product manufacturing. Through recent conversations, this hauler expressed interest in expanding the program and working with WLSSD, the Fond du Lac Band and other counties in the region. There may be additional opportunities to expand upon another current program offered by NexTrex where some local schools are collecting film plastics as part of a regional challenge against other schools. The plastics are collected and delivered to participating partners. One of those partners is Cub Foods in Duluth.

Additionally, Myplas USA is establishing a flexible film recycling plant in Rogers, MN, which will begin operation in 2023 and provide additional film plastic recycling capacity in the State of Minnesota. A description of the current program and its metrics (e.g., quantities collected, costs of collection, recovered materials revenues) will be developed and shared with the respective SWONER to identify the feasibility of expanding the program.

The WLSSD will characterize the current program and lessons learned and will share this information with the counties via the SWONER group in 2023. In addition to WLSSD, the Fond du Lac Band, Carlton County, St. Louis County, Aitkin County and Itasca County have identified film plastic collection and recycling as an initiative to implement. Additional film collection locations will be added throughout 2024 and 2025 at strategic regional locations at transfer stations and/or public recycling locations within these identified counties. It is anticipated that an additional 20 collection sites will be added throughout the Region for collection and recycling. It is expected that 96-gallon carts would be the standard cart size used for collecting film plastic at these locations, which are equivalent to 0.48 cubic yards in capacity. According to the EPA, one cubic yard of film plastic weighs 35 pounds. A 96-gallon cart would weigh approximately 17 pounds. As this program expands regionally, potential large generators will also be identified and hauling logistics will be evaluated to maximize economies of scale. With an additional 20 sites added this would result in the additional removal of 17,680 (8.8 tons) of film plastic from the waste stream for landfilling.

Funding for the implementation of film plastic collection would be incorporated into the existing operating budget of each county. Based on a frequency of one pick up per week, it is estimated that the monthly fee would be between \$150 and \$200 per site or \$1,800 and \$2,400 annually. Frequency of pick-ups would be adjusted based on usage at each site.

5.2.2 County/WLSSD Local Initiatives – Recycling

Western Lake Superior Sanitary District

The WLSSD goals for recycling are to ensure the availability of recycling opportunities to all residents and business owners within WLSSD and to continue to increase the District's recycling rate, or at a minimum meet state-mandated recycling requirements. WLSSD will focus on the following action steps to increase recycling with in the WLSSD area:

- Focus on targeted on-the-go recycling by identifying problem areas and implementing programming to address them.
- Improvement in identified problem areas such as multi-family residential recycling, sporting/entertainment venues and commercial recycling.
- School recycling programs and implementation of food waste diversion programming
- Compliance measures with local haulers for illegal delivery of recyclable materials.
- Assist businesses in developing or improve recycling programs.
- Examine waste stream to identify additional opportunities for recycling and resource recovery.

St. Louis County

Emphasis will continue to be placed on fostering sustainable recycling in the schools. Department staff are currently working with five school district "Green Teams" providing links to services and available information such as the MPCA's school waste composition study and the "What a Waste" curriculum. The Department will continue to work with the cities to facilitate collection of recyclable materials from schools into the curbside programs. Rural schools are encouraged to use the County's drop-off locations when school staff or student organizations are available to do so or to contract with local haulers. These efforts will be continued over the next decade. The County will assist other area school districts in the development and implementation of school recycling programs upon request. Assistance will also be provided for rural schools to transport students to the County's recycling processing facility for tours.

Additional materials will be added to the County recycling stream in the next 10 years. Primarily, the program is assessing including #5 plastics in acceptable recyclables lists. The County will also be reviewing incentives for haulers to offer curbside recycling collection. Mandatory recycling will be reviewed during this planning cycle as well as single-sort collection and the technology needed for upgrades to the St. Louis County recycling processing facility.

Carlton County

Carlton County anticipates that the greatest opportunities for increasing the amount of recycling are in the business community and institutional organizations that are located within the County. Carlton County is committed to supporting increased efforts by the business community and institutions to recycle. The County will continue to operate the North Carlton County Transfer Station and recycling sheds for residents that do not have curbside recycling or prefer to self-haul. The County will continue to participate with other northeastern Minnesota counties to collect mattresses and box springs at the North Carlton County Transfer Station for deconstruction and recycling by other partners. The County will continue current recycling activities over the next ten years and support new cost- effective initiatives by:

- Enforcement of Ordinance No. 17 requiring recycling by residents and businesses and bans the disposal of recyclable materials
- Funding and operation of the 12 public recycling facilities for residents that do not have curbside pickup or prefer to self-haul.
- Funding and support for specialized recycling projects, composting programs, and community event program and education campaigns
- Funding and support for recycling information in the quarterly Resource and Recycling newsletter.
- Funding and support for cost-effective recycling programs for certain designated items such as mattresses and box springs, and other items.
- Support and education for private and institutional sector initiatives such as specialized recycling collections and events, including source separated organics.

Aitkin County

Aitkin County supports the idea of working on a regional approach to reduce costs of recycling. A regional materials recovery facility and/or locating recyclable material markets in the northeast region may help reduce cost. Aitkin County will continue to strategize and apply for state and federal recycling grants in order to provoke increased education, awareness, and practical recycling countywide. Lastly, Aitkin County will increase its educational efforts to residents and businesses by beginning research and discussions on organized collection service, increasing educational efforts with the businesses to increase participation and reporting of materials collected, exploring opportunities to enhance or implement recycling opportunities focused on tourism and recreation, and locating sites for unattended recycling drop-off bins.

Cook County

The goal of Cook County recycling is to recover usable materials and reduce total waste that needs to be landfilled by working with residents and businesses. Cook County will investigate opportunities to increase the amount of Cook County waste that is recycled. One potential option would be to encourage curbside recycling in Grand Marais and take advantage of the greatest population density. The local hauling companies would be responsible for the establishment of the curbside recycling program. Cook County has strived to increase the level of recycling within all governmental facilities, and will continue to work with the local schools, hospitals, and transportation buildings to further enhance the amount of recycling accomplished. The amount of recyclables collected is expected to increase over the next ten years. Since the haulers would be responsible for the collection program and bill customers directly, the Cook County recycling program budget is expected to also remain stable over the next ten years.

Itasca County

Itasca County anticipates increasing total recycling percentages over the next 10-year planning period. This will be achieved through participation in the single stream recycling program, which has been proven to significantly increase participation levels due to the ease of the system. In the past several years, the outlying canister sites have transitioned from source separated recycling to single stream recycling (except for glass), along with the County transfer station (except for glass and cardboard).

Itasca County participated in a Firewise Grant for the removal of wood waste throughout the county that is collected at the Itasca County Transfer Station which is then chipped by independent contractors and transported to their preferred sites. Although conditions will change with time, Itasca County will continually reassess its program to best utilize local resources and get the best program at the least cost.

Itasca County will also continue with the participation in the "Recycle Your Holidays" Light Recycling Program in coordination with the Recycling Association of Minnesota from November-mid January.

Koochiching County

Two of the three school districts in Koochiching County have recycling programs. The County will work with the remaining district to develop a recycling program that works with their current waste disposal programs. Additionally, the County has discovered that there is a high recycling rate among individuals in assisted living complexes if the service is made easily accessible. The County will expand current curbside recycling routes to include more of these facilities.

Lake County

Lake County will investigate opportunities to increase the amount of recycling conducted by residents, businesses and institutions. Seasonal fluctuations in part-time residence and visitors creates challenges for recycling collection because they tend not to have scheduled waste/recycling pickup. Potential programs include working with haulers to advertise their curbside recycling programs in Two Harbors, Beaver Bay, Silver Bay, and Fall Lake Township to take advantage of the greatest population density. Lake County recycling program budget is expected to also remain stable over the next 10 years.

5.3 YARD WASTE MANAGEMENT

Each of the participating Counties/WLSD has developed educational/informational materials encouraging residents and businesses to separate yard waste from their refuse for management and encourage backyard composting, mulching, or transporting the materials to a local drop-off or existing yard waste composting facility for recovery. Because of the maturity of these programs, the rural nature of the region, and the cost prohibitive nature of long hauling these materials, the participating Counties/WLSSD will continue to use local resources to provide these programs.

The WLSSD goals for yard waste management are to achieve source reduction of yard waste for disposal by encouraging homeowners to leave clippings on the lawn, to promote backyard composting, and to promote the use of the yard waste/compost site for yard and garden vegetative residue. To further these goals, the WLSSD will continue to operate and promote the yard waste/compost site an effective option to manage vegetative yard and garden residue. The WLSSD will continue to develop and offer educational programs and information in multiple formats to encourage proper disposal, non-toxic lawn care, backyard composting, and proper use of compost in lawn and garden applications, and work with community garden clubs and school garden programs to assist them in establishing on-site composting at their locations.

St. Louis County will continue the present yard waste program providing finished compost from Department sites to the public at no charge and offering back yard compost bins to the public each spring.

Carlton County will continue to work with haulers to encourage collection of yard waste through current waste collection programs and will promote and provide educational materials and host or attend events to encourage yard waste reduction, backyard composting and other methods to reduce yard waste and encourage composting. Over the next ten years, the County will continue to operate the yard waste and compost site located at the North Carlton County Transfer Station and will continue to provide education to residents that include yard waste reduction techniques such as backyard composting and other methods for source reduction.

Carlton County will work with residents to encourage collection of yard waste through current waste collection programs. Additionally, the County will promote and provide educational materials and host or attend events to encourage yard waste reduction, backyard composting and other methods to reduce yard

waste and encourage composting. Over the next ten years, the County will continue to operate the yard waste and compost site located at the North Carlton County Transfer Station and provide education to residents that include yard waste reduction techniques such as composting and source reduction.

Aitkin County will maintain its current program but collaborate with County townships and municipalities to increase the number of yard waste sites, and to within a reasonable distance to our small cities. Due to the fact that most of Aitkin County is rural, most residents continue to individually compost, which has been practiced for generations.

Cook County encourages residents to manage yard waste through backyard compost piles or by using a mulching lawnmower. Residents using yard waste in their own compost piles and/or mulching lawnmowers keeps yard waste out of the overall waste stream. The yard waste management program has been successful and is expected to continue. Cook County also allows residents to drop yard waste off at the Recycling Center in Grand Marais for composting as well and will evaluate expanding the yard waste composting site in the future.

Over the next 10-year planning period, Itasca County will work with municipalities to provide yard waste composting sites available to residents. The goal of Itasca County is to continue to work with residents to encourage, educate, and promote yard waste reduction program participation. The County will work with haulers to encourage collection of yard waste through current waste collection programs and will promote and provide educational materials and host or attend events to encourage yard waste reduction, backyard composting and other methods to reduce yard waste and encourage composting. The City of Grand Rapids, Public Utilities Commission and Itasca County have partnered to create a public compost site for yard waste such as grass clippings and leaves. The composted material is turned twice a year and once compost material has decayed it is available to the public. The compost site is strictly for residential use and not commercial, and does not accept branches or garbage. The City of Keewatin also has a smaller scale compost site.

Koochiching County has not accepted yard waste mixed in with MSW since the closure of its MSW Landfills in 1991. Since the County started inspecting the incoming yard waste loads, unacceptable waste mixed into yard waste has become minimal. The system in place appears to be working and will continue for the duration of this Plan.

Lake County has yard waste collection facilities in the City of Two Harbors and Silver Bay and at the Lake County landfill and Fall Lake Township transfer station. Since Lake County is predominately rural, composting of yard waste on residents properties is common and encouraged.

5.4 SOURCE-SEPARATED ORGANIC MATERIALS (SSOM) COMPOSTING

Because of the limited quantities of organics generated in many locations throughout the region and distances between population centers, it is more efficient and cost effective to strategically target and manage materials in "sub-regions" rather than across the entire region.

5.4.1 NE MN Region Coordinated Initiatives – SSOM COMPOSTING

The Counties/WLSSD will collaborate in developing and implementing a coordinated and multi-faceted regional organics collection and diversion program that increases the amount of organic material recovered from the waste stream. The individual components of this coordinated regional effort are described in the following regional initiatives.

SSOM Community Drop Site Program Expansion

The existing organic waste management program in WLSSD and Carlton County includes educational efforts that target residents and businesses. This messaging discusses the food recovery hierarchy, acceptable materials for collection, where food waste can be dropped off, and the overall benefits of recovery this resource. It is estimated that one strategically placed 2-yard drop site bins may collect an estimated 800 pounds per week of material (21 tons/year).

The lessons learned from the establishment of the Carlton County and WLSSD SSOM collection programs will be shared with the SWONER and NEWAC beginning in 2024 and 2025. With the modified regulations for the permitting of SSOM drop-off sites counties will work with the MPCA to site facilities to align with local interests (e.g., Finland, Grand Marais) in 2025 and going forward.

In 2024, WLSSD and Carlton counties will further develop this effort by adding a combined eight (8) new drop sites within the area with the potential of diverting an estimated 168 tons annually of additional food waste. Waste collected from these drop sites will be diverted to the WLSSD organics composting site or future anaerobic digestion for combined heat and power generation. Costs associated with servicing drop site bins will vary with the average cost associated with servicing one bin in WLSSD being approximately \$25 per weekly pickup. This initiative will be funded the participating Counties/WLSSD operating budgets and will continue beyond 2024 looking to add additional drop sites in strategic locations in these counties and the WLSSD.

Curbside Organics Collection Rollout

Curbside food waste collection has been identified as a logical next step in WLSSD's continued effort to divert food waste in its more urban neighborhoods. Despite drop sites located throughout the area, there are still

underserved areas of the community where curbside collection may be a more successful approach. WLSSD will be a resource for an existing hauler in the WLSSD who is currently operating a curbside collection program modeled after a successful business in southern Minnesota that has shown to be a convenient service for a wide demographic of the community. Curbside collection of food waste could effectively collect (0.32 tons/household/yr.).

WLSSD has applied for a EPA grant to increase the amount of organic waste that is collected annually in a combined effort to reduce organic waste sent to landfills, increase the amount of compost produced each year, and collect additional tonnages that can be used as a feedstock for anaerobic digesters to continue to move the WLSSD wastewater treatment plan toward energy independence. These goals will be met by implementing a residential curbside organics program, acquiring food de-packaging equipment, establishing organic waste separation programs with primary education facilities, and collaborating with other municipalities in the region that can adopt the practices established in WLSSD's Organics Recovery Pilot Program.

WLSSD intends to lead an effort to bring curbside collection of food waste to 1,000 households in the area by 2026, which would divert an additional 320 tons of food waste each year.

Increased Residential Backyard Composting

For several years, Carlton County has provided education to residents about backyard composting through its recycling newsletter and has advertised the availability of compost bins at a reduced rate. Other composting techniques and information available through the University of Minnesota Extension Service have also been shared. Backyard composting systems have been identified as a viable food diversion strategy for this largely rural region of the State where efficient transportation of food waste from smaller communities hasn't yet been established. The potential exists for the average household to divert an estimated four (4) pounds of suitable backyard composting waste per household weekly

Carlton County will continue to encourage backyard residential organics composting and Aitkin, Koochiching and Itasca County intend to rollout a new food diversion education effort along with the sale of backyard composting bins beginning in 2023.

Further Development and Support of Fond du Lac Reservation Community Composting Program

The Fond du Lac Band is proposing to relocate their 0.5-acre multi-use solid and hazardous waste collection site to a proposed 16-acre parcel, which is band-owned. A component of this project would include the development of a community composting facility. This effort is seen as a key element to food sovereignty initiatives, identified in the Band's Agricultural Division Strategic Plan that promotes rebuilding the local food system in order to improve community health and resiliency.

This new site would include a 30'X60' composting building that would house two (2) Earth Flow invessel composting systems to process an estimated 160 tons of organic waste each year after implementing an organic waste collection system at band-owned commercial kitchens and facilities. The Band will start this project in 2023 and anticipates it will take three years to fully implement.

Lake and Cook counties, including the Grand Portage Reservation, are currently collaborating to jointly develop initiatives to increase food waste diversion in their communities. These initiatives will be launched in three parts described below.

Recycling and Composting

The communities will continue to emphasize recycling activities and implement composting education and outreach to organizations, communities, businesses, and individual residents. This will be done beginning in late 2023 by offering workshops and coordinating materials collection in locations already identified as having interest in hosting collection bin/trailers. A private hauler in Cook County has expressed interest in offering compost collection and developing a permitted composting facility that could serve a large portion in and surrounding the City of Grand Marais. Grand Portage Band currently operates an in-vessel composting system for members of their community and the community of Finland has shown interest in operating a recycling/composting facility.

Feasibility Study

In 2024 Lake and Cook counties and the Grand Portage Reservation will conduct a feasibility study to evaluate; current recycling/composting activities, quantities and successes; potential collection participation, collection logistics, material quantities and processing locations. Following completion of the feasibility study, the communities will begin implementation in 2025 by engaging with the area's organizations, communities, businesses, and individual residents. Local resources and potential grants could help fund this effort.

Implementation of Feasibility Study Outcomes

The Lake and Cook County and Grand Portage Band community composting initiative will be implemented beginning in 2023 through 2025 and measured through three primary outcomes including increased educational outreach, recycling literacy and community networking to obtain sustainable outcomes, reduction in landfill disposal by 30-percent (approximately 2,700 tons based on 2021 MSW disposal tons), and building a positive compost image and understanding, reduction of solid waste disposal costs and disposal of food waste, and creating compost resources for gardeners and farmers. Cook County will evaluate hosting backyard composting exhibitions and educational sites to encourage residents to manage their organic waste. Cook County will also meet with local groups to evaluate the possibility of a local source-separated organics composting site that could provide residents and

businesses of Cook County with another option for managing organic waste. Since Cook County has a high level of tourism, the resorts, hotels, and restaurants provide a potential starting point for source-separated organics composting. The budget for organics management is expected to remain steady over the next 10 years.

WLSSD, Carlton and St. Louis County Community Composting Program Expansion

WLSSD will continue its efforts to maximize the amount of organic waste diverted for composting and to promote the use of compost, through education, to improve local soils and reduce erosion. Future plans for the Organics Composting Facility involve diverting more organics from the waste stream for compost production by expanding the WLSSD Solid Waste Ordinance to include additional commercial entities, encourage commercial participants to include post-consumer organic material in addition to pre-consumer, work with area communities develop additional residential and/or business drop sites and improve food residuals collection efforts at various local events.

St. Louis County will initiate collection of SSOM from targeted generators for transport to WLSSD for composting or co-digestion. Currently, the WLSSD SSOM composting facility is permitted for up to 10,400 tons per year of SSOM and up to 5,600 ton/year of yard waste to be co-composted. The facility received 2,156 tons of SSOM and 1,572 tons of yard waste in 2021, providing substantial available capacity for program growth. The proposed collaborative approach would leverage the assets of the two entities and increase materials diversion. This initiative would be planned and developed WLSSD and St. Louis County would begin planning discussions in 2024 to develop the terms of the agreement by 2026.

Carlton County will continue to support and collaborate with the WLSSD efforts, planning to work with large public institutions to develop and implement individualized organic waste management programs. Carlton County plans to continue SSOM activities over the next 10 years by supporting SSOM programs outside County jurisdiction including WLSSD and the Fond du Lac Reservation. As discussed in the above sections, Carlton County will continue to encourage backyard composting and add additional food waste drop sites within the County.

WLSSD Co-Digestion of SSOM

WLSSD will implement a combined heat and power (CHP) project including the installation of engine generators and the construction of a high strength waste receiving station. Anaerobic digestion generates biogas composed primarily of methane that can be used to generate electricity at the WWTP. The implementation of the engine generators will allow WLSSD to generate electricity from biogas produced in the WLSSD digesters. With the additional capacity of the existing digesters, additional biogas can be generated through the co-digestion of food waste in addition to fats, oils, and greases, resulting in a further reduction in fossil fuel use and GHG emissions.

WLSSD has awarded the contract for generator installation and work is underway as of early 2023 with the commissioning of the equipment in early 2024. The approved WLSSD 10-year CIP includes design in 2026 and construction in 2027 of a high strength waste receiving facility. Operations of the high strength waste collection and utilization of this material in the digesters would begin in 2028. Upon completion of these upgrades, additional SSOM can be sourced to the WLSSD facility for digestion and conversion to biogas for renewable energy recovery. This would include investigating the potential addition of food and/or beverage de-packaging equipment to recover additional organic material from unsalable or expired products while also capturing various recyclable materials

5.5 MUNICIPAL SOLID WASTE COMPOSTING FACILITIES

There are no MSW composting facilities located in the northeast region and the Counties/WLSSD do not plan to implement any MSW composting facilities during the next 10-year planning cycle.

5.6 SOLID WASTE INCINERATION AND ENERGY RECOVERY

There are no solid waste incineration/energy recovery facilities located in the northeast region and the Counties/WLSSD do not plan to implement any incineration/energy recovery facilities during the next 10- year planning cycle.

5.7 LAND DISPOSAL

The St. Louis County Regional Landfill, located in Virginia, Minnesota, is the only active landfill in the Northeast Minnesota Region. The participating Counties/WLSSD currently use multiple solid waste landfills for disposal as depicted in **Figure 3-1**. The costs for disposal vary considerably depending on the specific facility tipping fees and the distance the MSW is hauled for disposal. The NE Minnesota region envisions through regional cooperation the opportunity to develop long-term disposal capacity, ensure pricing stability and reduce costs associated with the hauling of MSW through actions outlined in the section below.

5.7.1 NE MN Region Coordinated Initiatives – Land Disposal

Support formation of public/private partnerships to permit, design, and develop MSW disposal facilities

The participating Counties/WLSSD envision the need for two MSW disposal facilities to serve the Northeast Region because of the region's large geographical size and the need to reduce overall hauling distances and costs. Per initial discussions with the stakeholders, potential locations may include the existing General Waste and Recycling industrial landfill near Keewatin and a proposed landfill located in Canyon.

NEWAC would appoint an advisory committee composed of representatives from the Counties/WLSSD to facilitate discussions addressing the certificate of need (CON) requirements, financial benefits of a regional approach, and process for soliciting proposals from the private service providers. The advisory committee would be created in 2023. In 2024, the NEWAC would issue a Request for Interest (RFI) to permit and develop an MSW landfill in the region. The RFI would be forwarded to representatives of potentially interested entities including, but not limited to, representatives of the General Waste and Recycling industrial landfill near Keewatin and representatives of the Waste Management, Inc. industrial landfill located in Canyon. Based on an evaluation of the letters of interest (LOI) received, the NEWAC would determine the next steps in the process. The NEWAC may choose to enter into negotiations with specific interested parties or discontinue the procurement process in 2025. If NEWAC chooses to move forward, those regional participants interested in continuing with the process would characterize the quantities of MSW that could be directed to the proposed MSW facility and attempt to develop a contract with a proposer to accept materials at a proposed MSW landfill to be located in the region. The anticipated permitting, design, and construction process would begin in 2025 and the MSW landfill facility(s) to become operational in 2030. The MSW landfill permitting process includes comprehensive parallel tracks of MPCA review: waste assurance, solid waste design and operating, environmental review, and certificate of need.

Work cooperatively to competitively procure MSW disposal agreement(s) to serve the region:

Recognizing the projected timeframe to plan, permit, design, and construct a new MSW facility is 7 to 10 years, the participating Counties/WLSSD will work together to competitively procure MSW disposal agreement(s) where needed. These agreements would be structured to serve the region's disposal needs in the interim while additional disposal capacity is being permitted within the region. This approach will build upon the current successful regional approach for transfer and MSW disposal with the WLSSD, Carlton County, Lake County, Cook County, and the City of Superior. Some of the northeast Minnesota region counties may elect to individually continue with current disposal arrangements until and after the new MSW landfill facilities are operational and economically competitive.

Representatives from WLSSD, St. Louis County, Carlton County, Lake County, Cook County, and the City of Superior will form a joint task force in 2024 to begin developing an approach to procure needed cost-competitive MSW disposal capacity. It is currently projected that the Superior Landfill will close in the 2026-27 timeframe. The estimated quantities of MSW currently disposed will serve as a basis for developing a regional agreement for disposal. WLSSD will play the lead role in securing a new disposal agreement for MSW disposal prior to the closure of the Superior Landfill. WLSSD currently operates an MSW transfer station which can be used to consolidate materials for long haul and disposal. The Request for Proposals (RFP) will be developed and proposals solicited in the second half of 2024. A disposal agreement would be finalized in 2025 based on a range of agreed upon criteria. The agreement would be drafted to allow the group of participants to terminate the agreement with a six month notice to accommodate the potential development of MSW disposal facilities within the NE MN region.

Itasca and Koochiching Counties currently receive most of the MSW generated in their counties at their respective transfer stations and contract for long haul disposal. Aitkin County currently supports private hauler collection, transfer, and disposal. St. Louis County has its own MSW landfill that receives and disposes of the materials within its borders. As a result, Itasca and Koochiching may choose to work together to procure MSW disposal capacity, join WLSSD, Carlton County, Lake County, Cook County, and the City of Superior to procure an agreement for regional disposal, or continue working independently until MSW landfill disposal capacity is available in the region.

5.8 WASTE TIRE MANAGEMENT PROGRAM

The Western Lake Superior Sanitary District will continue to provide convenient and affordable recycling options for problem materials generated by area residents and businesses by implementing education and awareness programs for residents and businesses regarding the proper management of problem materials, evaluating product stewardship initiatives that ensure manufacturers and retailers are responsible for end-of-life management of the items they sell. Working with municipalities and other government entities to improve documentation and collection of abandoned wastes, such as tires, in order to identify problem areas and minimize them and collaborating with other governmental agencies to secure cooperative agreements that meet financial and environmental goals.

St. Louis County plans no specific additions to the waste tire program in the near future and is satisfied with the results in the nine years that the no-charge policy has been in place. The transfer station permits limit the number of tires that will be stored on site and the County-contracted licensed tire transporter periodically visits these sites to ensure compliance with MPCA regulations. The program budget in 2023 is \$244,200 for management of waste tires at the landfill, transfer, and canister facilities in St. Louis County. It is estimated that the same level of funding will be necessary for future collection and the disposal costs. The source of program funding is the solid waste service fee.

Aitkin County has established and is maintaining a program that provides for the proper management of, and complies with Minnesota Statutes for, all waste tires generated within Aitkin County. The County will continue to provide collection events for the disposal of waste tires, work with local nonprofit and charitable organizations to see if they will sponsor waste tire collections as fund raising events and begin discussions with other counties on sharing services, facilities and collection events.

Itasca County will continue to evaluate its tire program through conversations with other counties and companies on new uses for recycled tires. The County will also continue to educate the public on proper tire disposal and care. Within Koochiching County, the current waste tire program will remain the same for the duration of this Plan. Koochiching County will continue to have discussion regarding a County wide cleanup effort where waste tires would be accepted for free during a special collection.

The current Carlton, Cook and Lake County waste tire programs will be maintained over the next 10 years with no significant changes proposed.

5.9 ELECTRONIC PRODUCTS

WLSSD will continue to provide convenient and affordable recycling options for problem materials generated by area residents and businesses through continued education and awareness programs for residents and businesses regarding the proper management of problem materials. WLSSD will evaluate product stewardship initiatives that ensure manufacturers and retailers are responsible for end-of-life management of the items they sell. WLSSD will support these initiatives when appropriate to the organization. The WLSSD will work with municipalities and other government entities to improve documentation and collection of abandoned wastes, such as tires, in order to identify problem areas and minimize them and collaboration with other governmental agencies to secure cooperative agreements that meet financial and environmental goals.

St. Louis County staff has participated in state and regional discussions of electronics waste management. The County will continue to make referrals to licensed electronics recyclers within the state. County staff will continue to review alternatives for land disposal of residential electronics wastes generated within the SWMA and to provide collection events for SWMA residents.

Aitkin County will continue to hold free waste electronic collection events provided the cost to hold these events remains at a minimum. No substantial changes to the existing program are anticipated during the planning period. Aitkin County will have discussions with other counties on potential joint efforts to manage waste electronics.

Itasca County will continue to promote through education the current program and work towards the development of more cost-effective business fees to encourage participation within the County. The County will, with their partnership with Waste Management, continue to enhance their electronics recycling program by locally capturing the valuable components of the electronics. Local contractors within the County accept computer towers and other computer residuals. No fees are charged for residential electronic waste at this time. Fees may have to be adjusted in the future to cover increasing costs. There are on-going discussions with the Occupational Development Center (ODC) to disassemble electronic equipment. The lack of space to perform this work is one of the overriding issues.

The Lake, Carlton, Koochiching, and Cook County collection programs will be maintained and expanded over the next 10 years as the counties explore potential partnerships with local and regional organizations.

5.10 MAJOR APPLIANCE MANAGEMENT

WLSSD will review contracts for options to divert materials for reuse, rather than disposal. For example, WLSSD works with a local appliance contractor who salvages complete white goods or parts for resale before recycling and disposal is considered.

St. Louis County will continue to fund the above major appliance and scrap metal program at adequate levels to ensure that appliances and scrap metal received at St. Louis County facilities will be properly managed. The County will continue to evaluate and monitor the program for possible enhancements to better serve the public with no plans for modifications of the program at this time.

Aitkin County will continue to hold waste appliance collection events as needed, and will work with local non-profit organizations to hold waste appliance collection events as fundraisers. Aitkin County will continue discussions with other Counties on joint efforts to manage waste appliances. Carlton County will maintain the current waste appliance program over the next ten years. In Cook County, major appliances are being managed through the private sector, along with the special collection events and the County has no plans to further develop the program until the need arises. Itasca County will continue with the current program, supervise contractor's performance and will investigate the strength of the current market to consider removing the fee for appliances in an effort to capture additional material from residents and businesses visiting the county sites. Koochiching County and Lake County do not anticipate any changes to their successful major appliance management programs.

5.11 AUTOMOTIVE MERCURY SWITCHES, MOTOR VEHICLE FLUIDS AND FILTERS, AND LEAD-ACID AND DRY CELL BATTERIES

Aitkin County does not accept automotive mercury switches. Aitkin County will explore the locations of other waste oil collection sites with local retailers. Locations in the northern and southern-eastern areas of the County will be pursued first. If grant money is available and willing local retailers are found, additional collection sites will be established. Aitkin County will expand the button battery and nickel/cadmium battery collection program and expand the lead acid battery collection. Carlton, Cook, Itasca, Koochiching, Lake and St. Louis counties and WLSSD have mature automotive waste programs that will be maintained for the next 10 years with no plans for expansion at this time.

5.12 HOUSEHOLD HAZARDOUS WASTE (HHW) MANAGEMENT

5.12.1 NE MN Region Coordinated Initiatives – HHW Management

The Western Lake Superior Sanitary District will continue to operate its Household Hazardous Waste Facility and Clean Shop and will sponsor the Regional Household Hazardous Waste Program. Some of the areas of growth will be to expand participation in the Clean Shop Program with innovative and targeted promotion and continued promotion of the Product Reuse Center to expand use, broaden community awareness and increase the type and amount of material diverted for reuse. Additionally, WLSSD will continue to seek cost-effective contracts, actively seek alternatives to disposal, reevaluate processes frequently for cost savings and alternative management options and promote *Healthy Homes, Healthy Families* concepts and programming through advertising and workshops.

5.12.2 County/WLSSD Local Initiatives – HHW Management

The St. Louis County HHW program is currently established and successful. Collection locations are modified on an annual basis. In the future cold storage capability at the Virginia facility will be expanded and facility hours may be expanded if there is a demonstrated need. The County will continue to contract with WLSSD for contract administration, and staff support. Pick up and disposal with the State HHW contractor will continue to be on an as-needed basis.

Carlton County plans to continue to operate the HHW site and participate in the regional MPCA HHW program operated at the WLSSD regional facility serving Carlton, St. Louis, Lake, Cook, Koochiching, Itasca, and Aitkin Counties over the next ten years. Carlton County will continue operation of the HHW site at the transfer station including the product exchange area, and public education programs and activities for the proper disposal of HHW at the transfer station or the WLSSD regional HHW facility over the next ten years. Additionally, Carlton County is currently working on adding a new program to safely dispose of household pharmaceutical wastes (over the counter and prescription drugs) to prevent disposal in the sanitary sewer and solid waste stream as well as illicit drug prevention. The program will be directed towards all controlled and non-controlled pharmaceuticals that residents may anonymously deposit in a non- retrievable container. Carlton County will continue funding for the HHW program including the enforcement of Ordinance 17 and facilities for the collection and disposal of hazardous materials, education about environmental consequences and health risks associated with the illegal or improper disposal of HHW and problem materials to residents and businesses, and specialized HHW projects such as the disposal of household pharmaceutical wastes.

Cook County will continue to work with WLSSD through the special collection events held within the county, as well as maintaining the secure hazardous waste locker facility that is situation on the Recycling Center premises. Cook County will coordinate with WLSSD in evaluating whether additional collections are needed in different locations within the County due to increased material use.

Itasca County intends to refine and expand programs where possible based on experienced gained from the operation of current programs. Public information concerning hazardous waste is a primary focus of the County. Education materials that are provided include fact sheets; disposal guides, and specific materials brochures produced by the MPCA and WLSSD. County staff prepares news articles, and provides group presentation and tours to schools, civic and community groups.

Aitkin County will increase education efforts regarding HHW and will continue to discuss HHW and problem material management with other counties and other program managers.

Koochiching County will continue providing the Environmental Services staff with the proper training to allow the County to continue the small HHW collections in the rural areas of the County just prior to the large collection at the Transfer Station Complex. The County is committed to providing the proper equipment to facilitate a safe rural HHW collection that also complies with the rules and regulations of the MPCA and MNDOT.

5.13 CONSTRUCTION AND DEMOLITION (C&D) DEBRIS

The Western Lake Superior Sanitary District will continue to look for ways to divert construction and demolition waste to alternative permitted sorting and processing facilities or demolition landfills. This will be accomplished through hauler, residential, and business education programming, potential tip fee pricing changes, limiting acceptance at the WLSSD Transfer Station, and through increased inspections of permitted facilities. WLSSD staff will review current hauler waste agreements and solid waste ordinance requirements to look at ways to increase the separation of C&D from mixed waste loads though regulatory options.

WLSSD has budgeted for and will conduct a waste characterization study in 2024 to further understand the composition and source of mixed waste loads to limit the amount of C&D waste coming into the WLSSD Transfer Station.

The current WLSSD Transfer Station operator has been implementing additional ways to recover scrap metal from the incoming waste stream at the WLSSD transfer station. This includes purchasing equipment with a magnetic grapple to remove items to put in a separate roll-off box to haul to a recycling facility. Depending on the success of this initiative, the contractor will potentially look at other recoverable materials to remove, such as wood pallets, from the waste stream prior to transfer of waste to the City of Superior Landfill. WLSSD will continue to accept C&D waste at the Materials Recovery Center while looking for additional opportunities to recycle those materials.

St. Louis County staff is currently reviewing alternative landfill abatement options for C&D waste. Options include source separation, reuse of materials, as well as alternative uses for aggregate, pavement, mulch and biofuel. Currently clean demolition waste is accepted at several locations around St. Louis County. Once a suitable volume is received, it is transferred to a regional C&D landfill. An option for deconstruction is emerging within St. Louis County due to a new company expanding into the area. Deconstruction would be encouraged as part of the County tax forfeit property demolition and clean-up projects.

Carlton County anticipates that the amount of construction and demolition debris generated will remain stable for the next several years. It is believed that the amount of construction and demolition waste landfilled will decrease, due to increased educational efforts to recycle certain materials and programs that promote the reuse of marketable materials. Carlton County plans to continue the existing construction and demolition debris program that includes education regarding the reuse and recycling of recoverable materials to reduce the amount of material deposition in landfills. Educational efforts are directed towards the promotion of the Minnesota Materials Exchange (MME) Alliance program, the WLSSD Materials Recovery Center, and the Minnesota Recycling Markets Directory for the reuse and recycling of construction and demolition materials.

Additionally, Carlton County will continue to participate in the MPCA sponsored Northeast Minnesota

Building Deconstruction Work Group that encourages and publicizes sources for reusable materials and markets for recyclables. The County will monitor the success of the construction and demolition debris program by review of the annual amounts collected at the transfer station.

The Lake and Cook County programs monitoring and regulating C&D debris will be maintained over the next 10 years. Cook County will continue to work with private sector haulers to ensure they are adequately equipped to manage all of the C&D waste generated within the County. Aitkin County will increase education to residents and businesses on source separation of materials and types of acceptable materials.

Itasca County will continue to work with commercial and private self-haulers to divert concrete to existing recycling facilities within the County. Currently, Hawkinson Construction, Schwartz Excavating, Hammerlund Construction, and the Trout Demolition Landfill accept and recycle concrete for beneficial reuse projects. Because the scaled price at the County facility is much higher than the private recycling sites, very little concrete shows up at this site. In the event that it does, haulers are provided education on recycling, reuse, and cost saving options. Itasca County will continue to work with "The Habitat for Humanity Restore" on deconstruction projects prior to demolition and will continue to educate the public on available reuse, recycling and recovery services provided for construction and demolition materials listed in the Minnesota Recycling Markets Directory developed by the MPCA.

5.14 Counties/WLSSD Support

representatives from each of the participating Counties/WLSSD, several priority solid waste management programs and services were identified along with the proposed approach for providing these programs/services using local resources, regional resources, or both. These regional initiatives supplement the existing and proposed programs within the individual Counties/WLSSD.

The proposed regional implementation program initiatives discussed in **Section 5.0** were initially presented to members of the SWONER and NEWAC at the NEWAC meeting on September 9, 2022, with the goal of obtaining documented support on the initiatives from the Counties/WLSSD. Members of the SWONER and NEWAC were given an opportunity to provide feedback on the proposed initiatives during and subsequent to the meeting. An additional NEWAC meeting was held on October 3, 2022, to answer questions about the proposed initiatives and discuss select initiatives in more detail.

The northeast region envisions benefits through regional support and cooperation and proposes the regional program initiatives described in **Table 5-1** below.

Table 5-1: Northeast Minnesota Region Coordinated Initiatives


| Initiative |
|--|
| Develop and Implement a Regional Communications Plan |
| Improve Recycling Programs Through "Recycle Right" Campaign |
| Implement a Coordinated and Multi-faceted Regional SSOM Collection/Diversion Program |
| Support Formation of Public/Private Partnership to Develop Landfills |
| Competitively Procure MSW Disposal Agreements |
| Regional Household Hazardous Waste Program Management |

The above initiatives were considered in developing waste and diversion projections in the Goal Volume Tables (GVTs) based on current County/WLSSD programs. See Section 9.0 for a discussion on the GVTs.

5.15 Schedule of Implementation

The proposed implementation plan, including the proposed timeline of each regional initiative, is summarized in **Figure 5-1** below.

NE MN Regional Plan - Proposed Joint Regional Initiatives Implementation Plan



5.16 Summary

The proposed program initiatives and timeline were used to develop the waste and diversion projections for the GVTs included in **Appendix X**. The key focus for the northeast region is building upon existing program success to divert nearly double the quantities of organics by the end of the 10-year planning period. Based on the

outcomes of the GVT analysis, the proposed regional system is projected to impact the management of the material streams over the 10-year planning period as characterized in **Table 5-2** and **Figure 5-2**.

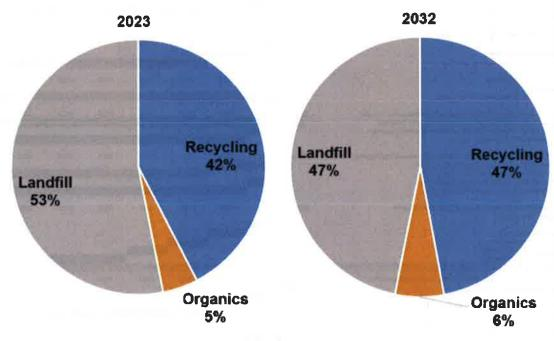
Overall, the proportion of the municipal solid waste stream generated in the region will be reduced from 53-percent to 47-percent over the 10-year planning period.

Table 5-2: Proposed Regional System Quantities of Materials (Tons)

| Material Streams | erial Streams 2023a | | Percent Change | | | |
|------------------|---------------------|---------|----------------|--|--|--|
| Recycling | 125,379 | 135,277 | + 7.9% | | | |
| Organics | 13,243 | 17,284 | + 30.5% | | | |
| Landfill | 157,215 | 134,597 | - 14.4% | | | |

⁽a) Based on the Goal Volume Table analysis, which considers both projected population change and new program implementation.

Figure 5-2: 2023 and 2032 Projected Waste Quantities



6.0 SOLID WASTE ORDINANCES

The status of the solid waste ordinance for each County/WLSSD is summarized in Table 6-1 below.

| County | Status of Ordinance | Implementation and Enforcement Issues | Plans to Amend Ordinance |
|-------------|------------------------|---|---------------------------------|
| Aitkin | Revised 2022 | None reported | Will amend within next 10 years |
| Carlton | Adopted 1991 | Enforcement issues are mainly tied to junk properties | Will amend within next 2 years |
| Cook | Adopted 1979 | Since Cook County has worked directly with MPCA staff with regards to any solid waste violation enforcement, the County has not had many challenges other than the illegal dumping of materials in gravel pits or in front of the Recycling Center. Since the County installed a video surveillance system at the Recycling Center and blocked after hours traffic, there have not been many additional violations | Will amend within next 5 years |
| Itasca | Revised 1992 | None reported | None reported |
| Koochiching | Revised 2014 | None reported | None reported |
| Lake | Revised 1992 | Lake County's current ordinance does not include adequate deterrent to regulate junk yards/properties that are full of vehicles etc. Garbage burning is also still very prevalent in Lake County. Because of the County's large size, it is difficult to communicate it is the law that garbage cannot be burned (which includes paper that people don't see as garbage). Finally, haulers are required to pick up recycling once a month for regular customers. Not all municipalities are recycling | Will amend within next 5 years |
| St. Louis | Revised 2008 | None reported | None reported |
| WLSSD | Revised 2018 | Will amend within next 5 years | |

7.0 SOLID WASTE PROGRAM STAFFING, EXPENSES AND FUNDING

Each of the Counties/WLSSD approach solid waste program staffing differently using both internal staff and external contractors. Staffing levels available for implementation of the programs in this section are shown in **Table 7-1** below.

7.1 SOLID WASTE STAFFING

| Program | Estimated Annual Labor (FTE or Hours) | | | | | | | | | | |
|---|---------------------------------------|--------------------|---------------|-------------------|----------------------|---------------|--|----------------|--|--|--|
| | Aitkin (Hours) | Carlton (Hours) | Cook (FTE) | Itasca (Hours) | Koochiching (FTE) | Lake (FTE) | St. Louis (FTE) | WLSSD (FTE) | | | |
| Solid Waste Reduction | As Needed | 50 | 0.05 | As Needed | 0.1 | | 0.4 | 4.05 | | | |
| Solid Waste Education | 104 | 50 | 0.05 | 128.0 | 0.03 | | 0,1 | | | | |
| Recycling Programs | 2,080 | 100 | 4.0 | 1,208.0 | 1.0 | | 0.4 | | | | |
| Yard Waste Management | 72 | 20 | 0.01 | As Needed | 0.1 | | N/A | 2.0 0.25 | | | |
| SSOM Composting | N/A | 72 | N/A | As Needed | *** | | N/A | | | | |
| MSW Land Disposal Facilities | | 10 | sile: | As Needed | l sola | | 3-4 County Staff 3-5 Contract Staff | | | | |
| Tire Management Programs | As Needed | 30 | | As Needed | 0.08 | 2,25 | 0, 1 | | | | |
| Electronic Products | 48 | 30 | 0.2 | As Needed | 0.08 | | 0, 1 | 7.0 | | | |
| Major Appliance Management | As Needed | 30 | | As Needed | 0,1 | | 2.25 | | | | |
| Auto, mercury switches, motor vehicle fluids, lead- acid & dry cell batteries | As Needed | | 0,3 | As Needed | *** | | 0, 1 | 4.25 | | | |
| HHW Management | 587 | 430 | 0.7 | 1522.5 | 0.03 | | 2,65 | | | | |
| Demolition Debris Management | As Needed | 466 | 222 | As Needed | 0,5 | | 0.2 | 0,5 | | | |

7.2 FUNDING SOURCES AND PROGRAM EXPENSES

Similar to staffing, each of the Counties/WLSSD have their own approach to program budget development and funding. However, the total program expenses for each County/WLSSD in 2020, along with funding sources, are described in **Table 7-2** below. **Section 10.0** provides a planning level budget for the proposed regional solid waste management system initiatives.

| County | Total Program Expenses | Funding Sources |
|-------------|---------------------------|--|
| Aitkin | \$289,878 | MPCA HHW grants, SCORE funding, solid waste levy, license fees |
| Carlton | \$1,795,420 | Solid waste fee, licenses, gate/tipping fees, sales tax, refunds/reimbursements, SCORE grant, intergovernmental revenue, special assessment/service fees, and service charges |
| Cook | \$615,268 | MPCA HHW grants, SCORE funding, solid waste disposal fees and taxes, solid waste management fee, license fees, general revenue tax fund, |
| Itasca | \$2,237,751 | Solid waste assessment, state grants, landfill tipping fees, demo fees, reimbursements, reimbursements for HHW supplies |
| Koochiching | \$1,618,198 | Solid waste assessment, MSW coupons, commercial hauler tipping fee, solid waste management tax, state grant, commodity sales, and demolition fees |
| Lake | \$300,744 | MPCA HHW grants, SCORE funding, sale of recyclables, mixed municipal licenses, landfill licenses, demolition landfill fees, general revenue tax fund |
| St. Louis | \$8,051,132 | Tipping fees, solid waste service fees, SCORE funding, license and surcharge fees, fees received from leasing property for operation of a contaminated soil treatment facility, recycling revenue, special waste revenue, grant funding, licensing |
| WLSSD | \$2,880,343 | Solid waste fee revenues, transfer station fees, solid waste grant revenue, MRC fees, St. Louis County reimbursement, compost/yard waste fees, SCORE grant, WLSSD HHW grants, County HHW payments/Grants, PaintCare |

7.3 PROGRAM ANNUAL BUDGETS

Table 7-3: Northeast Regional Solid Waste Program Budgets

| or a principle of | | AUT A | mi 4 / | ANNU | JAL BUDGET | | | - 19 | |
|--|------------------|--|---|------------------|------------------|------------------|------------------|------------------|--|
| Program | ram Aitkin C | | Cook | Itasca | Koochiching | Lake | St. Louis | WLSSD | |
| Solid Waste Reduction | \$1,637 | Not available | \$1,800 | Not available | Not available | \$2,052 | avanasie | | |
| Solid Waste Education | \$1,638 | Not available | \$2,095 | \$8,294 | Not available | \$2,052 | Not available | \$816,000 | |
| Recycling Programs | \$145,742 | 42 \$107,000 \$135,000 \$147,184 Not available \$160,834 \$2,000,960 | | | | | | - | |
| Yard Waste Management | \$607 | Not available | \$759 | Not available | Not available | \$5,000 | \$5,000 | \$333,000 | |
| SSOM Composting | N/A \$1,300 | | N/A | N/A | N/A | N/A | N/A | 000,000 | |
| MSW Land Disposal Facilities | Not available | \$750,000 | Not available | \$609,323 | \$870,731 | Not available | \$1,766,941 | \$5,007,000 | |
| Tire Management Programs | Not available | \$6,400 | 0 Not available \$28,382 \$35,442 \$1,951 \$244,200 | | | | | | |
| Electronic Products | \$4,443 | \$21,000 | \$4,200 | \$23,106 | \$13,868 | \$4,343 | \$82,500 | \$1,172,000 | |
| Major Appliance Management | Not available | Not available | Not available | Not available | \$3,860 | \$2,620 | \$200,866 | | |
| Auto mercury switches, motor vehicle fluids, lead- acid & dry cell batteries | Not available | Not available | \$2,220 | \$713 | \$490 | Not Available | \$5,000 | \$867,000 | |
| HHW Management | \$6,473 | \$16,000 | \$8,193 | \$87,997 | \$12,384 | \$61,635 | \$332,685 | | |
| Demolition Debris Management | Not available | \$50,000 | Not available | \$83,798 | \$161,913 | \$115,770 | \$261,500 | Not available | |

8.0 PLAN REVIEW AND TEN-YEAR UPDATE

The Counties/WLSSD will abide by the planning rules and guidelines of the State of Minnesota, providing plans every ten years or as mandated. Each participant in the Northeast Minnesota Regional Solid Waste Management Plan (SWMP) will be responsible for updating their plan in 10 years. However, prior to the due date for the updated plans, the NEWAC will discuss the potential for initiating an update to the regional SWMP.

9.0 GOAL VOLUME TABLE

Goal Volume Tables (GVT) for each County/WLSSD, as well as a regional GVT, are located in **Appendix X**. The key assumptions used in developing the GVTs are as follows:

- The 2020 population for the plan participants was taken from the U.S. Census.
- 10-year population growth projections were taken from county profiles on the Minnesota.

 Department of Employment and Economic Development website.
- These two sources were used to project population change each year through 2032 to update MPCA population projections.
- Estimated quantities for landfill disposal, organics, and recycling were correlated with the projected change in population.
- Recycling rate goals for 2032 were chosen for each County/WLSSD based on current recycling rates, existing programs, demographics, and feasibility.
- The increase in the individual recycling and organics numbers were adjusted for each County/WLSSD based on the proposed program initiatives.
- The "Total" numbers on the "Forecast and Sector Composition" tab include recycling, organics, and amount landfilled. Onsite disposal numbers are not included in this total.
- Values in the GVT for St. Louis County reflect those associated with the population that resides outside of the WLSSD boundaries, to avoid double counting.
- Values in the GVT for Carlton County were adjusted to only include those associated with the population that resides outside of the WLSSD boundaries, to avoid double counting.
- The GVTs were then finalized for each County/WLSSD.
- The results from the individual Counties/WLSSD were used to develop a regional GVT.

10.0 DEVELOPMENT OF PROGRAM BUDGET

Based on the proposed regional implementation plan, planning level budget estimates were developed for the respective program initiatives. These planning level budgets for each proposed initiative are provided in **Table 10-1**. The key assumptions used in the development of the 10-year planning budget include the following:

- Program budget estimates represent 2022 dollars and are not inflated over the 10-year planning period.
- Program budgets for initiatives 3, 4, and 12 reflect one-time capital costs and could be annualized over the planning period with financing costs as an alternative approach.
- Budget estimates may vary depending on whether staffing and coordination is undertaken by County staff or external contractors.
- As specified in the implementation plan, federal, state, and non-governmental grants and loans will be actively pursued to offset program costs. Numerous grant opportunities are available for several of the initiatives.
- Specific assumptions for each initiative are provided below.

| Program Initiative | 2023 | 2024 | 2025 | 2026 | 2027 | 2028 | 2029 | 2030 | 2031 | 2032 | Total |
|---|-------------|-------------|-------------|-------------|-------------|-------------|-------------|-------------|-------------|-------------|--------------|
| SOURCE REDUCTION AND EDUCATION | | | | CONTRACTOR | SUITE ! | | | | | | TEDHO! |
| (1) Development of Regional Communications Plan | \$0 | \$7,500 | \$5,000 | \$2,500 | \$2,500 | \$2,500 | \$2,500 | \$2,500 | \$2,500 | \$2,500 | \$25,000 |
| RECYCLING | M 6 15 | See Line | MINCHE! | 150246 | | 1.000 | PUFFLIN | Money In | | | 17.V. 57.5 |
| (2) Improve Recycling Program Through "Recycle Right" Campaign | \$5,000 | \$55,000 | \$100,000 | \$50,000 | \$0 | \$0 | \$0 | \$0 | \$0 | \$0 | S210,000 |
| (3) Retrofit St. Louis County MRF to a Multi-Stream Processing Facility | \$0 | \$1,000,000 | \$4,500,000 | \$4,500,000 | \$0 | \$0 | \$0 | \$0 | \$0 | \$0 | \$10,000,000 |
| (4) Upgrade Existing Public Transfer Stations for Recyclable Materials | \$0 | \$0 | \$1,000,000 | \$5,000,000 | \$0 | \$0 | \$0 | \$0 | \$0 | \$0 | \$6,000,000 |
| (5) Explore Partnerships with Local Mfg. (e.g., ST Paper 1, USG, PCA) | \$5,000 | 5,000 | \$0 | \$0 | \$0 | \$0 | \$0 | \$0 | \$0 | \$0 | \$10,000 |
| (6) Develop/Maintain Regional Film Plastic Collection and Recycling Program | \$16,800 | \$24,000 | \$36,000 | \$48,000 | \$48,000 | \$48,000 | \$48,000 | \$48,000 | \$48,000 | \$48,000 | S412,800 |
| SOURCE SEPARATED ORGANIC MATERIAL COMPOSTING | | | | | | | | AND RE | Landing. | - 3 P. | |
| (7) Expand SSOM Drop Sites Throughout Region | \$10,000 | \$19,485 | \$25,980 | \$25,980 | \$25,980 | \$25,980 | \$25,980 | \$25,980 | \$25,980 | \$25,980 | \$237,325 |
| (8) Curbside Organics Collection Roll-out | \$0 | \$458,866 | \$142,725 | \$233,705 | \$40,637 | \$40,637 | \$40,637 | \$40,637 | \$40,637 | \$40,637 | \$1,079,748 |
| (9) Increased Backyard Composting | \$0 | \$4,225 | \$4,225 | \$4,225 | \$4,225 | \$4,225 | \$4,225 | \$4,225 | \$4,225 | \$4,225 | S38,025 |
| (10) Lake, Cook, Grand Portage Community Composting Program | \$0 | \$10,000 | \$30,000 | \$10,000 | \$0 | \$0 | \$0 | \$0 | \$0 | \$0 | \$50,000 |
| (11) Expansion of WLSSD, Carlton, St. Louis Composting Program | \$0 | \$11,200 | \$15,000 | \$15,000 | \$100,000 | \$100,000 | \$100,000 | \$100,000 | \$100,000 | \$100,000 | S641,200 |
| (12) Implement WLSSD Combined Heat and Power (CHP) Project | \$0 | \$0 | \$0 | \$500,000 | \$3,970,000 | \$5,072,000 | \$0 | \$0 | \$0 | \$0 | 9,542,000 |
| MSW LAND DISPOSAL | | 1910 | | DEAS | | | MINN ST | | | ins of | |
| (13) Support Formation of Public/Private Partnership to Develop Landfills | \$50,000 | \$75,000 | \$75,000 | \$20,000 | \$20,000 | \$20,000 | \$20,000 | \$0 | \$0 | \$0 | S280,000 |
| (14) Competitively Procure MSW Disposal Agreements | \$0 | \$50,000 | \$50,000 | \$0 | \$0 | \$0 | \$0 | \$0 | \$0 | \$0 | \$100,000 |
| HOUSEHOLD HAZARDOUS WASTE MANAGEMENT | | 277 | | 1000 | 015 | | | MEDIE | | | ALL PARTY |
| (15) Regional Household Hazardous Waste Program | \$1,633,976 | \$1,633,976 | \$1,633,976 | \$1,633,976 | \$1,633,976 | \$1,633,976 | \$1,633,976 | \$1,633,976 | \$1,633,976 | \$1,633,976 | \$16,339,760 |

- Notes:
 (a) Blugot estimates represent 2022 dollars
 (b) Capital costs reflect one-time costs, which could be annualized over the planning period
 (c) Budget estimates may vary depending on whether staffing is undortaken by County staff or external vendor
 (d) Program budgets may be offset by federal, state, and NGO grants

- Assumptions for each initiative:

 (1) WI SSI)/County stalling, program promotion, and implementation resources
 (2) Staff coordination with participating entities and the resources for developing the educational campaign
 (3) Planning level capital budget estimate for design, construction and equipment installation
 (4) Planning level capital budget estimate for design, construction, and equipment installation for up to three facilities

- (5) WLSSI)/County staff time to plan and participate in multiple meetings.

 (6) Pilot program planning costs and budget allowance for materials collection.

 (7) Assumes 7 SSOM drop sites in 2023, 15 in 2024, and 20 ongoing beginning in 2025.

 (8) WLSSI) staff time, equipment purchases, development of educational materials timeline may change dependent on funding.

 (9) Assumes 0.01 FTE of time annually for three participating counties. Compost bins to be purchased and sold at cost (10) County/Reservation staffing, program promotion, feasibility study costs, implementation resources.

 (11) WLSSI)/County staff time to plan and participate in multiple meetings. County service agreement development costs and budget allowance transportation of materials.

 (12) CIP budget estimate for design, construction and equipment installation.

 (13) Development of RPI, review of propusals, selection of partner, contract negotiations, and technical support through the permitting process.

 (14) Development of WPI, review of propusals, selection of partner, contract negotiations, and technical support through the permitting process.

11.0 ALTERNATIVES TO PROPOSED SYSTEM

If particular components of the proposed solid waste management system were to experience major operational difficulties, the Counties/WLSSE have contingency plans as outlined below.

11.1 MSW Disposal

Itasca County currently contracts for the hauling of its MSW to the Elk River Landfill in the northern Metropolitan Twin Cities area. If there was an operational disruption, Itasca County would consider entering into a short-term agreement to take their MSW to the St. Louis County Regional Landfill in Virginia or a private landfill outside the region. Because Aitkin County MSW is collected and transferred through three privately owned transfer stations to multiple landfills, the private transfer station operators would likely haul MSW to one of the private landfills currently used if operational disruptions occur. Koochiching County currently hauls its MSW to a publicly owned Mar-Kit Landfill. If there were operational disruptions, Koochiching County would consider entering into a short-term agreement to take their MSW to the St. Louis County Regional Landfill in Virginia, Crow Wing County Landfill in Brainerd, or a private landfill outside the region.

Cook, Lake, and Carlton Counties and the WLSSD would competitively procure a contract for long-term MSW disposal. If an alternative is needed on a short-term basis, similarly, the WLSSD would collaborate with St. Louis County to enter into a short-term contract to take their MSW to the St. Louis County Regional Landfill in Virginia. Solid waste from Cook, Lake, and Carlton Counties and the WLSSD could continue to come to the WLSSD transfer station, but would be directed in the near-term to St. Louis County. If hauling to St. Louis County is not feasible, the Lake Area Landfill in Sarona, Wisconsin would be the most likely alternative. The WLSSD has contracted with the Lake Area Landfill in the past to accept MSW. St. Louis County would continue disposing of the County's MSW at the Regional Landfill in Virginia. If the St. Louis County Regional Landfill in Virginia became inoperable or temporarily could not accept MSW, St. Louis would contract with the WLSSD and enter into a short-term contract with the WLSSD to accept MSW from St. Louis County at the WLSSD transfer station.

11.2 Waste Diversion

The Counties/WLSSD would continue to work independently from one another to continue to successfully divert organics and recyclable materials from landfill disposal.

11.3 Household Hazardous Waste and Problem Materials

The Counties/WLSSD would continue to work together on a regional basis to implement their HHW programs. For the management problem materials, the Counties and WLSSD will continue with their respective programs.

12.0 ENVIRONMENTAL AND PUBLIC HEALTH IMPACTS

12.1 On-Site Disposal

The approximate percentage of residents disposing of solid waste on-site in each County/WLSSD is summarized in **Table 12-1**. This solid waste never enters the "official" waste management collection system and is managed through burying or burning.

On-Site Disposal County **Percentage** Aitkin 4.5% Carlton 1.7% Cook 1.1% Itasca 2.0% Koochiching 6.2% Lake 3.0% St. Louis 0.2% **WLSSD** 1.0% **Region Total** 1.5%

Table 12-1: Regional On-Site Disposal

Although this method is easy and low cost to the waste generator, there are significant risks to public health and the environment from on-site disposal of MSW. These risks include:

- Contaminated surface and groundwater from the leachate resulting from the inappropriately burned or buried garbage.
- Air pollution from particulates and chemicals released during open burning in burn barrels.
- Health risks to nearby residents caused by open burning. Those especially at risk are young children, the elderly, and those with respiratory problems.
- Aesthetic issues from on-site dumping.
- Grass/brush fires from trash fires.

Smoke from burning trash may contain arsenic, benzene, cadmium, carbon monoxide, chromium, dioxin, formaldehyde, hydrochloric acid, lead, nitrogen oxide, polyaromatic hydrocarbons and sulfuric acid. These pollutants and the small particulates which come from burning trash may cause such health problems as eye, nose, and throat irritation, lung irritation and congestion, skin irritations or burns, stomach or intestinal upset, eye damage and headaches or memory loss.

Under Minnesota law, only farmers are allowed to bury or burn solid waste generated from the household and farming operation, if the burying is done in a nuisance free, pollution free and aesthetically acceptable manner on the land used for farming. The Counties/WLSSD Boards have the option to require collection by passing a resolution that states solid waste collection services are reasonably available throughout the Counties/WLSSD. Residents living on a farm, but not actively farming, are not eligible for this exception to State law (Minnesota Statute, Section 17.135).

The Counties/WLSSD may prohibit the deposit of other solid waste within the Counties/WLSSD through additional ordinance. The Counties/WLSSD may further require the owners or occupants of the property to remove the unauthorized deposit of solid waste or provide for the removal of the solid waste at the owner's expense (Minnesota Statute Section 375.18, subd. 14).

12.2 Illegal Disposal

There are significant risks to public health and the environment from illegal disposal of MSW. These risks include:

- Contaminated surface and groundwater from the leachate resulting from the illegally disposed garbage.
- Aesthetic problems from litter and the financial cost of cleanup.

Unlawful disposal of waste in or on public or private lands, shorelands, roadways, or water is cause for a civil penalty based on the cost to legally remove, process and dispose of the waste (Minnesota Statute, Section 115A.99). A person unlawfully depositing such material is guilty of a misdemeanor (Minnesota Statute Section 609.68).

12.3 Plans to Mitigate Impacts of On-Site Disposal and Illegal Dumping

Complaints of illegal dumping are occasionally filed with the Counties' Sheriff's Office or the Department of Natural Resources. The county solid waste management departments respond to these complaints of illegal dumping on a case-by-case basis. The Counties/WLSSD encourage voluntary compliance through direct dialogue with the alleged violators.

The Counties/WLSSD may encourage residents to participate in the County/WLSSD solid waste management system and to further discourage on-site and illegal disposal methods which are harmful to public health and the environment. Presently, the Counties/WLSSD conduct public education to discourage on-site disposal. In addition, the Counties/WLSSD encourage recycling by supporting municipal curbside collection and providing drop-off centers.

The effects of both on-site and illegal disposal are increasingly being recognized as detrimental to public health and the environment. A small portion of residents in the northeast region are not currently served by a solid waste collection system, and a portion of those are assumed to be managing their waste on-site.

13.0 SOLID WASTE FACILITY SITING PROGRAM

As discussed in Section 5.7, the northeast region Counties/WLSSD will evaluate the potential of converting the General Waste and Recycling, LLC industrial landfill near Keewatin into an MSW landfill, and/or a proposed MSW landfill located in Canyon, or development of a new landfill at an alternative site, to serve the MSW disposal needs of the region after the closure of the Superior Landfill. The purpose of pursuing the conversion of these sites into MSW landfills is to provide the region with adequate disposal capacity and reduce overall hauling distances and the related costs associated with the region's current MSW disposal system (summarized in Figure 3-1). As discussed previously, several Counties are currently hauling their MSW over 100 miles for disposal. The hauling distance reduction, cost per ton savings, estimated reduction in fuel usage, GHG reductions, and total fuel cost savings associated with this proposed system are summarized in Section 4.2.2. Provided below is a discussion on two existing industrial landfills in the region, and the siting criteria and permitting process for potentially converting the industrial landfills into MSW landfills.

13.1 Siting Criteria for MSW Landfills

Chapter 7035 of the Minnesota Administrative Rules addresses solid waste management. Rule 7035.2555 provides the location standards that apply to solid waste management facilities. The location standards contain exclusionary criteria that specify that solid waste management facilities may not be located in a floodplain, within a shoreland or wild and scenic river land use district, within a wetland, or within a location where emissions of air pollutants would violate ambient air quality standards. Additional criteria may be considered during the siting process based on stakeholder feedback.

13.2 Existing Industrial Landfills

Provided below is a description of each of the two industrial landfills currently located in the northeast region⁶.

13.2.1 Keewatin

The General Waste & Recycling LLC industrial landfill located in Keewatin (Keewatin Landfill) is owned and operated by General Waste & Recycling, LLC. The landfill is located at 35005 Highway 571, Keewatin, MN 55753 in Itasca County, on the south side of Highway 169. The Keewatin Landfill is adjacent to a mining lake on its west side and the City of Keewatin on its north side, across Highway 169, and is located on a 140-acre parcel.

⁶ Information on the Keewatin and Canyon Landfills, including their permitted capacity and design capacity, was taken from their draft permits (2017).

The Keewatin Landfill is currently permitted for four unlined Class II C&D landfill cells and two lined industrial landfill cells. Class II C&D landfills are permitted to accept incidental nonrecyclable packaging consisting of paper, cardboard, and plastic, and demo-like industrial wastes comprised of wood, concrete, porcelain fixtures, shingles, and window glass. Industrial landfills such as the Keewatin Landfill are permitted to accept the wastes outlined in their approved Industrial Solid Waste Management Plan (ISWMP). The Keewatin Landfill is currently not permitted to accept MSW or industrial solid waste that is not identified in its approved ISWMP. The Keewatin Landfill is permitted for 370,226 total cubic yards of demolition debris and 1,054,704 total cubic yards of industrial waste.

The Keewatin Landfill performs groundwater, leachate, and surface water quality sampling and analysis on a regular basis.

13.2.2 Canyon

The Voyageur Disposal & Processing landfill located in Canyon (Canyon Landfill) is owned and operated by Voyageur Disposal & Processing, Inc. The landfill is located at 6830 Highway 53, Canyon, Minnesota 55717 in St. Louis County, on the west side of Highway 53. The facility encompasses approximately 210 acres.

The Canyon Landfill consists of an unlined demolition debris landfill that is at capacity, two unlined industrial solid waste cells on top of the demolition debris cells, and three lined industrial solid waste cells to the north and east of the unlined area. The unlined demolition debris land disposal facility occupies approximately 18 acres, and the industrial solid waste land disposal facility occupies approximately 29 acres. The Canyon Landfill is permitted to accept the wastes outlined in its approved ISWMP. Per the Landfill's permit, the Canyon Landfill is not permitted to accept liquids, infectious waste, raw animal manure, septic tank pumpings, digested sewage sludges, lime sludges, grit chamber cleanings, bar screenings or other sludges. The Canyon Landfill is permitted for 344,540 total cubic yards of demolition debris and 5,393,199 total cubic yards of industrial waste.

The Canyon Landfill performs groundwater and leachate quality sampling and analysis on a regular basis, has a gas monitoring program, and conduct quarterly methane monitoring.

13.3 Permitting Process

The MSW landfill permitting process is summarized in **Figure 13-1** and consists of three parallel tracks that apply to expanding an existing MSW landfill or converting an industrial landfill into an MSW landfill.

Figure 13-1: MSW Landfill Permitting Process



Minnesota Rule 7035.2815 provides the requirements for mixed municipal solid waste land disposal facilities including the following:

- Location
- Hydrogeologic evaluation
- Groundwater performance standards
- Design requirements
- Intermittent, intermediate, and final cover system
- Liner requirements
- Cover and liner evaluation
- Leachate detection, collection, and treatment system
- Water monitoring systems
- Gas monitoring, collection, and treatment system
- Construction requirements
- Operation and maintenance requirements
- Sampling and analysis
- Contingency action
- Closure and post closure care

Facilities applying for a permit to construct an MSW landfill must submit the MPCA's Mixed Municipal Solid Waste Landfill Application Checklist with their application. This checklist applies to both new MSW landfills and converting an industrial landfill into an MSW landfill.

By rule, potential MSW landfills are required to undergo an environmental review that analyzes such items as endangered species, archeologic impacts, surface water impacts, and groundwater impacts, as well as specifying the design technologies being presented to mitigate those potential impacts. Landfills that take in less than 100,000 cubic yards per year of MSW require an Environmental Assessment Worksheet (EAW), and landfills that take in more than 100,000 cubic yards per year of MSW require an Environmental Impact Statement (EIS). An EIS requires a more comprehensive evaluation of potential environmental impacts than an EAW.

The CON will be determined via evaluation of various integrated solid waste management issues, including available landfill capacity within the region.

14.0 PUBLIC PARTICIPATION

14.1 Regional Stakeholder Engagement

To gather regional input to develop a roadmap for the future of solid waste management in the region, each SWONER representative selected five to seven individuals from their respective County/WLSSD to participate in a regional stakeholder group. A total of 51 representatives were selected representing a range of stakeholder interests including, but not limited to the following:

- Solid waste and recycling industry
- Key business leader/large employer
- Elected local governmental official
- Historically underrepresented communities
- Civic and/or environmental group
- SWONER
- Other

To assist with identifying potential tribal representatives, the MPCA Tribal Contacts List at https://www.pca.state.mn.us/sites/default/files/p-gen5-25.pdf was used as a resource. With this background information, tribal representatives from the Grand Portage, Fond Du Lac and Bois Forte Bands were invited to participate in both the regional stakeholder and SWONER update meetings.

In identifying and recruiting representatives, each SWONER was encouraged to convey participating in the stakeholder engagement process provided an opportunity for the following:

- Learn more about state-of-the-art solid waste management and materials recovery programs; and
- Collaborate with others to begin developing the roadmap for the future of solid waste and sustainable materials management for their respective community and the NE region.

The overall objectives of the regional stakeholder engagement process were the following:

- Gain a better understanding of regional stakeholder goals and perspectives;
- Identify potential regional solid waste system management alternatives, including both materials recovery and disposal options;
- Assist with identifying criteria (e.g., technical, environmental, economic) for evaluating the alternatives; and
- Identify potential preferred alternatives for additional consideration

Table 14-1 summarizes the stakeholder engagement meetings held to gather input on proposed solid waste alternatives for the regional plan.

Table 14-1: Summary of Regional Stakeholder Planning Meetings

| Date/Location | Meeting Description |
|--|---|
| August 18, 2021 (In-Person) August 20, 2021 (Virtual) | Regional Stakeholder Engagement Meeting #1 |
| September 27, 2021 (In-Person) September 28, 2021 (Virtual) | Regional Stakeholder Engagement Meeting #2 |
| January 20, 2022 (Virtual) | SWONER – Regional Opportunities for Disposal and Materials Diversion – Meeting #1 |
| February 2, 2022 (Virtual) | SWONER – Regional Opportunities for Disposal and Materials Diversion – Meeting #2 |
| February 9,10, and 14, 2022 (Virtual) | SWONER/NEWAC Interviews (staff and elected official) |

The regional stakeholder engagement group meetings #1 and #2 offered in-person, virtual, and hybrid meeting options. The regional stakeholder engagement meetings addressed the following:

- Overview of the northeast Minnesota regional solid waste system
- Survey of stakeholder opinions concerning waste management
- Small group break-out sessions addressing potential current and future pathways challenges/barriers, planning criteria, and opportunities to collaborate on a regional basis
- Description of materials recovery and solid waste disposal options

To set the stage for regional stakeholder discussions, each of the stakeholders asked to review the diagram below and depict where their programs are "currently" and "expected in the future" to be located relative to changing societal attitudes and behavior and impacts of technology and policy. **Figure 14-1** below provides the results from the exercise with the stakeholders.

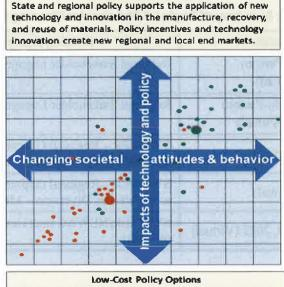
Figure 14-1: Current and Expected Pathways

Technology-Driven Solutions

Current and Expected Pathways

Consumption Culture Focus of society remains on consumption-based choices, internet-based retailing increases overall consumption and drives growth in packaging waste. Priority is on delivering individual consumer choice and cost competitiveness with responsibility for waste management remaining primarily with the consumer.





NE Minnesota Solid Waste Management Plan Regional Stakeholder Feedback

Sustainable Materials
Management
Stronger local and
societal focus on reduce,
reuse, and recycling
principles. There is a
culture of collective
responsibility and
growth in extended
producer responsibility
solutions for
manufacturers. Life
cycle environmental
impacts of products are
considered.

BURNS MEDONNELL

Low-Cost Policy Options

Lack of policy incentives leads to localized, low costs waste management solutions with reliance primarily on landfill disposal. Minimal innovation and technology application maintains the status quo for materials recovery and reuse.

Red dots represented where stakeholders currently view their solid waste programs and the green dots represented where stakeholders expect their solid waste programs to be in the future. The small red and green dots reflect the assessment by individual stakeholders and the large red and green dots represent the approximate quadrant locations when averaging all of the individual stakeholders' placement. As reflected, most of the stakeholders perceived their current programs to be located in the lower left quadrant reflecting a consumption culture and low-cost policy options. The majority of stakeholders perceived their expected future programs to be located in the upper right quadrant reflecting a sustainable materials management culture with more technology-driven solutions. This reflects optimism among the regional stakeholders that attitudes, behavior, policies, and technology will shift programs over the long term.

Table 14-2 below summarizes the outcomes from the small group breakout discussions from meetings #1 and #2. The objectives of the discussions were to identify the perceived greatest program challenges/barriers, discuss potential strategies to overcoming these barriers, and identify opportunities to collaborate regionally to develop solutions.

Table 14-2: Summary of Regional Stakeholder Meeting Breakout Discussions

| Challenges/Barriers [Stakeholder Survey] | Potential Strategies/Solutions [Regional Stakeholder Meeting#1] | Regional Strategies/Solutions (Regional Stakeholder Meeting #2) | | | | | |
|--|--|---|--|--|--|--|--|
| Lack of landfill disposal capacity in the region | New regional landfill after Superior Landfill closes Enhanced Waste Diversion Relax state regulations to allow more MSW landfills Analyze existing landfills for conversion to MSW landfills Consider more processing options (energy from waste) | Regional location (new or additional space) Landfill owns regional transfer stations network Tip fees that help cover costs (low enough to avoid abandonment may include balanced fees) St. Louis County opens landfill Support letters for certificate of need Identify areas where there can be landfills or more transfer stations – hub and spoke More regional landfill(s) (save on transportation costs) No indoor transfer facility (big costs) Enhanced waste diversion – regional composting? (keep materials from landfills that don't need to be landfilled) Flow control on where the waste can go In place working on this | | | | | |
| Adequate program funding | Regional solid waste assessment supported with educational campaign Use more state solid waste fee revenues for County program costs Product stewardship for problematic materials Sales tax on solid waste generates ~\$80 million and should be more equitably shared with Counties Capture more state solid waste tax revenue | State assistance to help balance fees around region (sales tax money) Balanced fees to help with public buy-in Recycling and MSW will likely need 2 distinct approaches Shared educational messaging Public buy-in to recycling etc, can help reduce waste – lower volumes that need to be transported On "Product stewardship for problematic materials" bullet: hopeful for progress in these areas Funding is a big impact for counties Many counties operate on shoestring budget, would be better if enough funding Differentiate between capital funding and operational funding (capital funding through bonding bill, operational through user fees) Make sure money from general fund goes back to counties that raised those funds (referring to last 2 bullet points) | | | | | |

NEWAC & SWONER

| Challenges/Barriers [Stakeholder Survey] | Potential Strategies/Solutions [Regional Stakeholder Meeting #1] | Regional Strategies/Solutions [Regional Stakeholder Meeting #2] |
|---|---|--|
| | | Recycling – dependent on markets (why do we not still collect it even when markets are bad?) (something more positive) Subsidize markets for recycling (state subsidized) Need to continue to make it a priority with legislation In addition to solid waste tax funding it and funding in general Leverage NEWAC, SWAA Need the SWMP to indicate regional requirement to recycle both commercially and residentially |
| Long hauling distances for disposal | Develop hub/spoke approach Develop regional strategy with regional facilities and hub/spoke approach Consider subsidizing rural counties to use out-of-County transfer stations | Will likely vary between MSW and recycling Concentrate on developing end markets locally. Incentivize use of products by pursuing new technologies available New reuse goals for various materials Subsidize transportation costs and not disposal costs "East Central" funding/financing model Regional landfills considered Unused landfill in Taconite Harbor- construction waste? (regional) Cook County: no solid waste transfer station – small trucks hauling Importing/exporting waste to Canada |
| Adequate access to recycling processing centers | Rural areas need better access Need to ensure access to collection and processing centers Need legislative funding to support processing facility and end market development Example: Provide financial incentives for recycled paper mill to locate in Duluth | Make recycling more consistent between counties Hold on to materials until markets improve Transportation, everything sent to metro More regional recycling, transfer stations Regional materials processing Yes, depending on the regions (regarding "rural areas need better access" comment) Need to work with state SWAA, MPCA, work with NEWAC to reflect our needs |
| PFAS and future regulatory impacts | No requirements at this time, but need to monitor | State funding for any regulatory requirements More of a burden on local governments Closely monitor at this time |

| Challenges/Barriers [Stakeholder Survey] | Potential Strategies/Solutions [Regional Stakeholder Meeting #1] | Regional Strategies/Solutions [Regional Stakeholder Meeting #2] | | | | |
|---|---|---|--|--|--|--|
| | Hold upstream generators accountable Be engaged in applicable rulemaking process Closely monitor going forward | | | | | |
| Permitting and regulatory constraints | SWMP requirements Approve regional landfills Public involvement | No new landfills permitted since 1993 Need continued discussion of citing modern landfill We should be able to build if we have modern technology High priority. Doing a regional plan | | | | |
| Lack of strong end markets for recoverable materials in the region | End markets → regulation Material technologies Markets need to be improved to increase recycling rates Severe constraint on recycling. Focus on improving end markets for high value materials State funding to help establish businesses in the region that use recycled materials Legislative funding needed to support market development | Product Stewardship Legislation at beginning vs. end of deciding what is recycling/how to recycle (i.e. – what can recycling be used for?) Clarify what you want to recycle – focus on what there is a market for? (focus on education as part of this) Curbside vs. drop off recycling? Partnerships with NRRI and others Legislative lobbying for support – have to be squeaky wheel Need a regional solution too | | | | |

As reflected above, the greatest challenges/barriers identified by the regional stakeholders were the following:

- Lack of landfill disposal capacity in the region
- Adequate program funding
- Long hauling distances for disposal
- Adequate access to recycling processing centers
- PFAS and future regulatory impacts
- Permitting and regulatory constraints
- Lack of strong end markets for recoverable materials in the region

These challenges/barriers exist, in part, because of the geographic size of the region, lack of population density in most areas of the region, and the current policy and regulatory framework. A number of potential regional strategies were identified for consideration.

Subsequent to these regional stakeholder meetings, two additional virtual meetings with the SWONER were scheduled to review the regional stakeholder meeting outcomes and begin to formulate a consensus around specific regional strategies. To supplement these group discussions, a series of meetings were scheduled with each SWONER and their respective lead elected official to better understand individual County/WLSSD program issues and prioritize the opportunities to collaborate as a region. This series of meetings was very beneficial because they presented an opportunity to address in greater detail how to align local and regional program needs.

The outcomes of the regional stakeholder engagement process described was used to formulate the proposed system.

14.2 Public Comment

Upon the MPCA's preliminary decision to approve the Regional Plan, the MPCA shall provide public notice for public comment. The Plan will be placed on public notice by the MPCA and will be available for review and comment for 30 calendar days. Each County/WLSSD will put the plan on display based on its own policies. After the 30-day public comment period, the MPCA and the NEWAC, upon consultation with the SWONER, will review the public input and provide direction on revisions (if necessary). The Plan will then be finalized, approved by the respective Counties/WLSSD, and made available to the public at designated locations.

APPENDIX A –
HISTORY OF COUNTY SOLID WASTE
SYSTEM DEVELOPMENT

A.1 History of System Development – Aitkin County

Minnesota's statewide recycling efforts began in earnest in 1989, when the Legislature adopted comprehensive legislation based on the recommendation of the Governor's Select Committee on Recycling and the Environment (SCORE). This set of laws, commonly referred to as SCORE, initiated a "stable" source of State funding for programs related to recycling, waste reduction, and the improved management of household hazardous wastes and problem materials. SCORE related programs are a key element of Aitkin County's integrated solid waste management program which are administered by the Environmental Services Department.

The County's efforts on developing a solid waste management program began in 1974 with the permitting of the Aitkin Area Sanitary Landfill (SW-145). This landfill was in operation for approximately 16 years; ceasing operation in 1990. Prior to this, many of the communities within the County had their own local dump. In 1990, Aitkin County entered into an agreement with Garrison Disposal for providing recycling services within Aitkin County. In 1992, Aitkin County received a Capitol Assistance Program Grant from the Office of Environmental Assistance for the construction of the Aitkin County Recycling Center. The recycling center became the focal point for recycling, hazardous waste and problem material collection. In 1995, the Oak Ridge Demolition Landfill was permitted by the MPCA (SW-541). In 2010, Aitkin County expanded its recycling agreement to include J&H Transfer for recycling services. Currently all mixed municipal solid waste is being collected by private haulers which operate their own transfer stations, or direct haul to the Elk River Landfill or East Central Landfill.

Past solid waste planning activities have focused on closure of two (2) landfills in the County and ensuring that opportunities exist for citizens and businesses to dispose of waste. Some of these activities include:

- Solid waste management plans completed in 1987, 1992, 1996 and 2003.
- Contractual arrangements with Garrison Disposal for recycling services since 1992.
- Contractual arrangements with J&H Transfer for operation of the McGregor Transfer Station since 2007. Contractual arrangements with J&II Transfer for recycling services since 2011.
- Providing household hazardous waste and very small quantity generator services in conjunction with WLSSD.

A.2 History of System Development – Carlton County

The State legislature created the Western Lake Superior Sanitary District (WLSSD) in 1971 to manage wastewater in the lower St. Louis River basin that includes a large area around Duluth and includes over 500 square miles as shown on Figure 1. In 1974, the legislature added authority and responsibility to the WLSSD for the management of solid waste within the District boundaries. The WLSSD has the authority to act as a county in the regulation of solid waste management programs, to license the collection of solid waste and collect fees. Additionally, WLSSD has the authority to plan for and regulate recycling programs.

The northeastern portion of Carlton County is within the jurisdiction of the WLSSD, including the cities of Carlton, Cloquet, Scanlon, Thomson and Wrenshall; and Thomson, Twin Lakes and Silver Brook Townships. Private haulers provide waste disposal and recycling services within these communities in Carlton County. The County recycling sheds, North Carlton County Transfer Station, household hazardous waste services are also available within these communities. The WLSSD provides some educational services and certain specialized programs to Carlton County residents. Additionally, the County and the WLSSD currently operate under a Joint Powers Agreement (see Appendix B) for the use of a landfill for mixed municipal solid waste (MSW) and demolition/industrial waste disposal.

The Carlton County Planning and Zoning office administers the County's solid waste and recycling program that serves the entire County, including the portion within the WLSSD. Additionally, the County cooperates and participates with the WLSSD to provide certain services, education and programs. The County and the WLSSD have operated under a Joint Powers Agreement since 1985, with amendments as required. Since its inception, the Carlton County waste management program has expanded to meet state recycling goals and other solid waste management initiatives. The first Solid Waste Management Plan for Carlton County was approved by the State in 1985. Subsequently, this plan was updated in 1991 and 2000. Over the last thirty years, the County has broadened solid waste services to provide:

- Expanded recycling services,
- Education to residents and businesses for waste reduction and reuse, conservation, and household hazardous waste management,
- Additional staff to manage the solid waste and recycling programs and services,
- Administration of the Solid Waste Ordinance, as amended, to require and regulate the disposal of solid waste and implement recycling programs,
- Participation with the Minnesota Pollution Control Agency (MPCA), the WLSSD, the Duluth Centroid in demonstration projects (for example, mattress recycling) and solid waste and recycling planning efforts.

A.3 History of System Development – Cook County

Cook County has successfully managed its solid waste since 1988. Cook County provides a solid waste management programs and services to be utilized by its citizens and cooperates with nearby counties to provide additional resources and services when possible. Through careful cooperative planning, Cook County hopes to continue successfully managing solid waste.

Cook County adopted a Solid Waste Ordinance as part of its Public Health Code on February 27, 1979. Chapter 2 of the Public Health Code deals with solid waste, including its storage, transportation, and disposal; licensing collectors and haulers; and regulations for sanitary landfill sites.

A.4 History of System Development – Itasca County

Prior to closing of the landfills, an examination of waste disposal options was investigated by the County seeking alternatives that would allow processing portions of our waste stream through composting, incineration, or other mixed waste processing techniques. The process involved our County, the surrounding NEWAC counties and WLSSD to combine efforts for sufficient volume to make siting of a landfill, processing plant, or incinerator a viable option. Coordination of these efforts found restraints due to in-place management systems and contracts as well as available capital investment funds.

In 1994, the County constructed a transfer station, which was operated by the County Engineer's Department. During this time, Itasca County delivered a portion of their waste under Contract to the Quadrant Co. Incinerator in Perham, Minnesota and the remaining waste was delivered to the McLeod Landfill. Prior to the termination of the Quadrant Co. Contract in 1996, a decision was made by the Itasca County Board of Commissioners not to renew the Contract and to seek proposals for a Comprehensive Solid Waste Management Contract to include MSW disposal, transportation, recycling, and operation of the County transfer station and Demolition LDF.

After an extensive selection process, a decision was made by the County Board to enter into a contract with SWIS Corp. effective November 5, 1996 – January 1, 2000 to provide an integrated solid waste service for the County. The Board's decision was based on the primary positive environmental impact of the SWIS Corp. proposal to reduce landfill dependency by removing recyclables and composting of MSW. After 16 months into the Contract, it was evident that SWIS's RFP claim of 85% waste reduction and processing could not be met and in fact nearly all MSW waste was being landfilled. As this was contrary to the Board's reasoning for entering into the Contract, a decision was made on 10/28/97 to prepare a letter of intent to terminate the contract effective 4/30/98. Simultaneously the Board gave approval to begin negotiations with Waste Management (aka Zenith/Kremer) based on their proposal submitted during the

initial RFP process for solid waste management services that would provide continuation of a source separated recycling program with more up-to-date equipment, a state-of-the-art landfill facility in Elk River and the advantage of a lower financial cost.

- 1973 Itasca County receives permit #SW-135 for the Grand Rapids Area Landfill
- 1985-87 28 non-conforming modified landfills close
- 1987 All non-conforming modified landfills re-vegetated and erosions control measures installed
- 1986-94 Itasca County receives 5-year permits for the continued operation of the Grand Rapids Area Landfill
- 1988 The Waste Management Board approved the Itasca County Solid Waste Management Plan
- 1989 Itasca County Board of Commissioners voted to accept a recommendation of the Itasca County Solid
 Waste Advisory Committee to discontinue any future expansion at the Grand Rapids Area Landfill and
 began the siting process for a new landfill
- 1990 Itasca County signed a contract with Quadrant Co. to dispose of a portion of MSW at the Perham Incinerator allowing the remaining capacity at the Grand Rapids Area Landfill to extend until a new landfill could be opened
- 1990 Itasca County staff met with townships regarding four (4) potential landfill sites
- 1991 The Office of Waste Management approves the SCORE amendment
- 1992 The Itasca County Board of Commissioners voted to discontinue sears for a landfill in the County and build the Transfer Station
- 1993 Construction began on the Itasca County Transfer Station and Household Hazardous Waste (HHW) building
- 1993 Itasca County receives permit for construction and operation of the Itasca County Transfer Station,
 Permit #SW-436
- 1994 Itasca County receives permit for construction and operation of Demolition Land Disposal Facility
 Permit #SW-436
- 1994 Itasca County Transfer Station opens. Grand Rapids Area Landfill closed and receives final cover.
- 1994 HHW Facility opened for use
- 1994 Itasca County signs contract with Quadrant Co. & Sanifill, Inc. to provide for disposal of all MSW generated in the County
- 1995-current Itasca County receives continuous five (5) year permits for 14 outlying transfer station #SW-482
- 1995-2011 Itasca County receives Spring Lake (#SW-494) and Bray Lake (#SW-495) Demolition Land Disposal Facility five (5) year permits
- 1997 Itasca County signs contract with SWIS Corp. Inc. for solid waste management and recycling services.
- 1998-2013 Itasca County terminates contract with SWIS Corp. Inc. Itasca County signs contract with

Zenith Kremer Waste System Inc. (Waste Management) for solid waste management and recycling services.

- 2005 Sprint Lake Demolition and Land Facility Expansion Permit and construction
- 2006 Begin Electronics Recycling Program
- 2007 Initiate free electronics recycling for residents
- 2007 Construction of new demolition land disposal facility in Cohasset
- 2008 Three (3) year permit renewal for Spring and Bray Lake Demo LDF on condition of closure by 2011 in lieu of installing monitor wells
- 2010 Conduct energy audit by ESG at Transfer Station
- 2010 Close Cohasset Demo LDF and begin using new demo facility
- 2011 Itasca County Board adopts resolution prohibiting on-site burning of garbage
- 2011 Install energy saving lighting and enter into contract with the City of Cohasset for gas heat to the Transfer Station buildings
- 1995-2011 Itasca County receives Spring Lake #SW-494 and Bray Lake #SW-495 5 year continuous
 Demolition Land Disposal Facility Permits
- 2011 Bray and Spring Lake Facilities close
- 2011-12 Final cover completed on Bray and Spring Lake demo sites

A.5 History of System Development – Koochiching County

Koochiching County adopted a solid waste ordinance in 1996 that covers fees, licensing, assessments, and regulations for the disposal of waste within the County. The County has received notices of compliance for the landfills in International Falls and Northome. Both landfills stopped accepting waste in 1992 and were entered into the MPCA Landfill Clean-up Program.

A.6 History of System Development – Lake County

Lake County began meeting with other counties in the region in 1991 and became part of the group Solid Waste Officers of North Eastern Region (SWONERS). In 1992, this group expanded into the NEWAC group to include County Commissioners; both groups are still active today.

The County submitted its first Solid Waste Management Plan in 1986. A committee was formed in 1989 to revise the plan to incorporate the Castle Danger Landfill; however, by the time the plan was completed in 1991, the landfill had reached permitted capacity and ceased accepting waste. The County began hauling waste to the WLSSD refuse-derived fuel (RDF) facility. In the late 1990s, the RDF facility was closed and replaced with a transfer station. The majority of Lake County MSW is currently managed at the WLSSD transfer station facility. Lake County originally adopted the Lake County Solid Waste Ordinance in 1974. The Ordinance was revised and adopted in 1992.

A.7 History of System Development – St. Louis County

Historic solid waste management system development activities include:

- Closure of 16 landfills within the SWMA. All of these have undergone closure and 14 were transferred to the Minnesota Pollution Control Agency in 1996 for post-closure monitoring and maintenance;
- 1988 waste-to-energy facility studies (Technical and Financial Assessment of Solid Waste Management Alternatives for St. Louis County Appendix O of the 1996 St. Louis County Solid Waste Management Plan for document);
- 1990 mixed MSW composting studies (Solid Waste Management Alternatives for St. Louis County (see Appendix P of the 1996 St. Louis County Solid Waste Management Plan);
- 1991 study St. Louis County/Western Lake Superior Sanitary District Solid Waste Management Options (Appendix Q of the 1996 St. Louis County Solid Waste Management Plan);
- Ongoing consideration of increased usage of the WLSSD RDF facility until the closure of that facility in 1999;
- Participation in the Northeast Waste Advisory Commission (NEWAC) and other regional efforts;
- Various cooperative public/private ventures including 1992 request for proposal for operation of MSW composting facility for SWMA waste;
- Development of a "Cooperative Solid Waste Processing and Disposal Options Report" in
 December of 1993 (Appendix R of the 1996 St. Louis County Solid Waste Management Plan);
- Test burns of WLSSD-prepared pellets during 1994 to determine the potential for pelletizing a portion of the County waste stream and selling it to existing markets;
- Review of expansion of WLSSD waste incineration capacity during the NEWAC process; and
- Joint discussions between the County and WLSSD with Synertec during 1995 aimed at identifying potential options for cooperative action.
- Development of SWMA-wide recycling collection program;
- 1992 to present: participation in regional solid waste discussion groups, Northeast Waste Advisory Council (NEWAC) and Solid Waste Officers of the Northeast Region (SWONERS)
- 1995 Department Strategic Planning;
- 1995 1998 MSW processing facility analyses;
- The Northeast Minnesota Compost Market Feasibility Study;
- 1995 the Arrowhead Regional Development Commission (the staffing entity for NEWAC at that time) presented background materials for discussion with County Boards that contained analysis of six basic regional solid waste management options (see Appendix S of the 1996 St. Louis County Solid Waste Management Plan);
- 1995, the Minnesota Department of Natural Resources contracted for a report titled "The

Potential to Supply MSW Compost for Mineland Reclamation in Northeastern Minnesota." (See Appendix T of the 1996 St. Louis County Solid Waste Management Plan).

- 1995 "Report on Transitional Planning for the Solid Waste Department" (Appendix U of the 1996 St. Louis County Solid Waste Management Plan);
- 1998 Northeast Minnesota Compost Markets Study (R.W. Beck);
- 1999 Processing Evaluation Team, members included Department, WLSSD and MPCA staff;
- 1999 participation in the MSW Composition Study for the Solid Waste Management Coordinating Board (R.W. Beck, January 2000)
- 1999 Department study of low-tech source separated options including small scale localized composting projects.
- 2001 electronics recycling program;
- 2002 evaluation of source separated organics composting alternatives;
- 2002 evaluation of source separated demolition waste recovery alternatives; and
- 2002 MSW and demolition materials WTE discussions with Laurentian Energy Authority and Minnesota Power.
- 2004 to present evaluation of demolition material processing;
- 2006 regional mattress processing program;
- 2007 evaluation of efficiencies at the Regional Landfill;
- 2009 participation in State MEI "Centroid" planning;
- 2011 landfill gas recovery evaluation;
- 2012 review of MSW processing feasibility; and 2012 evaluation of additional plastics recycling collection.
- 2014 expanded leachate spray field by acquiring 48 acres of land to the north of the existing field.
- 2014 leachate spray operations moved away from fixed head sprayer system to mobile spray gun system.
- 2015 opened new canister site in the Cedar Valley area to service remote community.
- 2017 implemented a landfill gas capture system that compresses the gas to use in heating the Materials Recovery Facility located next to the landfill.
- 2017 began feasibility study on siting new MSW landfill at or near the existing Voyageur's Disposal Landfill in Canyon, MN.
- 2018 construction event placed final closure cover on 9.5 acres of the Regional Landfill.
- 2019 began tests on feasibility of constructed wetlands in advanced leachate treatment.
- 2022 secured funding through (Legislative-Citizen Commission on Minnesota Resources (LCCMR) to fund demonstration scale wetland project through 2026.
- 2022 construction of demonstration scale constructed wetlands to treat PFAS and other contaminants of concern.

A.8 History of System Development - WLSSD

The District's first Solid Waste Management Plan was developed in 1975. This marked the beginning of a role the WLSSD would continue to play in solid waste management throughout the District's legislative area. Since then, solid waste management has undergone significant changes at the national, state and local levels. Throughout, the District has maintained a solid waste management plan and programs which effectively manage solid waste and meet the obligations of the State of Minnesota. More details on the WLSSD's history are summarized below.

- 1971 The Western Lake Superior Sanitary District is created by Minnesota State Legislature
- 1974 State of Minnesota amends WLSSD enabling legislation (Minnesota Statute Chapter 458D) to expand responsibilities to include solid waste management
- 1975 WLSSD adopts first Solid Waste Management Plan
- 1979 WLSSD acquires the Rice Lake MSW Landfill from the Duluth Disposal Company
- 1981 WLSSD Solid Waste Processing Facility (SWPF) and Refuse Derived Fuel (RDF) incineration system begins operation
- 1984 WLSSD partners with the MPCA to hold one of the first household hazardous waste collection days in Minnesota
- 1989 MN Legislature grants WLSSD additional responsibility and authority to implement the mandates of the Select Committee on Recycling and the Environment (SCORE). SCORE legislation gives WLSSD the authority to license and regulate fees for the collection of solid waste in order to implement District-wide recycling programs.
- 1990 WLSSD Enacts "Ordinance Relating to Mixed Municipal Solid Waste Management and Recycling" on August 14, 1990.
- 1990 WLSSD enters into an agreement with the MPCA to establish a regional Household Hazardous Waste (HHW) collection program
- 1991 WLSSD bans yard waste effective January 1, 1991 from MSW delivered to the District's SWPF
- 1992 Permit #SW-232 reissued for the WLSSD Rice Lake MSW Landfill
- 1992 Recyclable materials are prohibited from District SWPF effective January 1, 1992
- 1993 WLSSD enacts an Industrial Solid Waste Management Plan
- 1993 District granted permit (SW-437) for new Industrial Solid Waste Land Disposal Facility opened in November
- 1994 District enacts "Solid Waste Disposal Regulations" which governs solid waste collectors
 and controls the types of wastes that can be disposed of at District facilities amended in
 February 1997.

of Waste Management

- 1994 WLSSD yard waste compost facility opens in September to provide a disposal solution after State passed ban of yard waste in landfills
- 1995 WLSSD Clean Shop Program initiated for business hazardous waste disposal
- 1996 WLSSD "Ordinance Solid Waste Management Fee for the Western Lake Superior Sanitary District" effective March 1, 1996
- 1998 WLSSD "Ordinance Governing Solid Waste Management and Recycling" (Solid Waste Ordinance) effective April 14, 1998.
- 1999 WLSSD "Ordinance Regulating Solid Waste Operations" adopted April 19, 1999 authorizes WLSSD to regulate and permit solid waste facilities
- 1999 District's Solid Waste Transfer Station begins operation on July 1, 1999
- 1999 Agreement entered into with BFI Waste Systems of North America, Inc. for Transfer Station operations and transport of waste to the BFI Lake Area Landfill in Sarona, Wisconsin through June 30, 2006
- 2001 WLSSD Rice Lake Industrial Solid Waste Disposal Facility closes
- 2002 Materials Recovery Center opens in January at site of former Rice Lake Landfill to recover resources from the solid waste steam
- 2004 Mattress recycling program begins at Goodwill Industries in partnership with WLSSD,
 MPCA, and St. Louis and Carlton counties to serve as a regional hub for mattress collection and recycling
- 2006 WLSSD signs contract with City of Superior for delivery of waste to the Superior Landfill
- 2007 WLSSD begins "Medicine Cabinet Clean-out" pharmaceutical collections
- 2006 All previous ordinances relating to solid waste codified into one "Solid Waste Ordinance" effective October 1, 2006.
- 2010 Electronics building constructed at MRC to more efficiently collect waste electronics
- 2013 Product Reuse Center is expanded at the HHW Facility
- 2015 Material Reuse Center is opened at the Materials Recovery Center
- 2020 WLSSD completes first Disaster Debris Management Plan

| APPENDIX B – | DETAILED TRAN | SPORTATION A | ANALYSIS SUM | MMARY |
|--------------|---------------|--------------|--------------|-------|
| | | | | |
| | | | | |
| | | | | |
| | | | | |
| | | | | |

| | AITKIN, ITASC | A, AND KOOCHICHING | · KEEWATIN TO | TALS | | | |
|---------------------|--------------------|--------------------|--|----------------|---|---------------------------------|----------------------|
| 4 10 | | One-Way Haulin | g Distance | | | | |
| County | Transfer Station | Current Landfill | Current Milea | ige | Proposed Mileage (To Keewatin) | Milea (One- | ge Reduction Way) |
| | Garrison | East Central | 60 | | 78 | | -19 |
| Aitkin | McGregor | Sarona 146 | | | 60 | | 86 |
| | Countryside | Sarona | 129 | | 71 | | 58 |
| Itasca | Itasca County | Elk River | 149 | | 30 | | 119 |
| Koochiching | Koochiching County | Mar-Kit | 179 | | 110 | 69 | |
| Total | | | 663 | | 350 | 313 | |
| | | Cost per | | | | | |
| County | Transfer Station | Current Landfill | | | Proposed Cost Per Ton (To Keewatin) | Cost per Ton Reduction | |
| 4.4. | Garrison | East Central | \$ | 39.01 | \$ 43,13 | \$ | (4.12) |
| Aitkin | McGregor | Sarona | \$ 6 | 57.64 | \$ 39.08 | \$ | 28.56 |
| | Countryside | Sarona | \$ (| 63,89 | \$ 41.56 | \$ | 22.33 |
| Itasca | Itasca County | Elk River | | 62.28 | \$ 20.05 | \$ | 42.24 |
| Koochiching | Koochiching County | Mar-Kit | | 85.03 | \$ 57.30 | \$ | 27,73 |
| Total | Teodemoting County | THE THE | | 63,31 | \$ 30.67 | s | 32,63 |
| Total | | Gallons Used | | 05.51 | 30.07 | - | 32103 |
| | | Gallons User | Current Ga | llone | Proposed Gallons | Callo | ns Used/Year |
| County | Transfer Station | Current Landfill | Used/Ye | | Used/Year (To Keewatin) | Reduction | |
| | Garrison | East Central | 11,654 | | 15,311 | | (3,657) |
| Aitkin | McGregor | Sarona | 28,549 | | 11,713 | | 16,836 |
| | | Sarona | 25,225 | | 13,922 | | |
| 1. | Countryside | | | | | 11,302 | |
| Itasca | Itasca County | Elk River | 86,998 | | 17,633 | _ | 69,365 |
| Koochiching | Koochiching County | Mar-Kit | 26,825 | | 16,485 | | 10,340 |
| Total | | | 179,251 | 179,251 75,064 | | | 104,187 |
| THE WHOLINE | | Metric Tons | The second secon | | | | |
| County | Transfer Station | Current Landfill | Current Met CO | | Proposed Metric Tons of CO2 (To Keewatin) | Metric Tons of CO2 Reduction | |
| | Garrison | East Central | 119 | | 156 | | -37 |
| A 1/4 1 | McGregor | Sarona | 291 | | 119 | 171 | |
| Aitkin | Countryside | Sarona | 257 | | 142 | 115 | |
| Itasca | Itasca County | Elk River | 886 | | 180 | | 706 |
| Koochiching | Koochiching County | Mar-Kit | 273 | | 168 | | |
| | | Wat-Kit | 1,825 | | 764 | 105 | |
| Total (Weighted Ave | erage) | | | | /04 | _ | 1,061 |
| | | Annual Fue | Current Annual | Engl Cost | Proposed Annual | Ann | ual Fuel Cost |
| County | Transfer Station | Current Landfill | Current Annual | r uei Cost | Fuel Cost (To Keewatin) | | Reduction |
| 4 24 2 | Garrison | East Central | \$ 58,271 | | \$ 76,554 | \$ | (18,283) |
| Aitkin | McGregor | Sarona | \$ 142,74 | | \$ 58,564 | \$ | 84,180 |
| | Countryside | Sarona | \$ 126,12 | | \$ 69,612 | \$ | 56,511 |
| Itogga | | Elk River | | | \$ 88,166 | \$ | 346,825 |
| Itasca | Itasca County | | | | | - | |
| Koochiching | Koochiching County | Mar-Kit | \$ 134,12 | | \$ 82,423 | \$ | 51,702 |
| Total | 1 | | \$ 896,25 | 4 | \$ 375,319 | \$ | 520,934 |

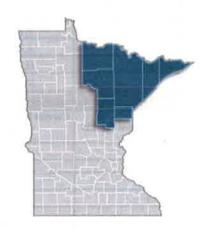
| A STATE OF THE STA | THE PERSON NAMED IN | CARLTON, COOK, LAKE, | | MULUN | TOTA | LLAJ | | - | |
|--|---|---|---|----------------|--------------------------------------|---|---------------------------------|---|--|
| | | One-Way Haul | ing Distance | T n | | 1347 | I 349 | D 1 4 | |
| County | Transfer Station | Current Landfill | Current Mile | | (| | Mileage Reduction (One-Way) | | |
| Carlton | North Carlton | Superior | 30 | | 27 | | 3 | | |
| Cook | Tofte North Shore | Superior Superior | 100 | - | | 114 | -14 | | |
| Lake | | | 1 | + | | | -14 | | |
| | (City of Two Harbors) | Superior | 43 | - | | 57 | | -14 | |
| WLSSD | WLSSD Transfer Station | Superior | 13 | - | | 27 | | -14 | |
| Total | | | 314 | | | 367 | | -53 | |
| | | Cost per | Ton | | - | | - | | |
| County | Transfer Station | Current Landfill | Current Cost P Ton | er | Proposed Cost Per Ton (To Canyon) | | Cost per Ton Reduction | | |
| Carlton | North Carlton | Superior | \$ 21.6 | 9 | \$ | 21.03 | \$ | 0.66 | |
| Cook | Tofte | Superior | \$ 68.9 | 8 | \$ | 72.06 | \$ | (3.08) | |
| | North Shore | Superior | \$ 74.9 | 2 | \$ | 78.00 | \$ | (3.08) | |
| Lake | (City of Two Harbors) | Superior | \$ 35.6 | 1 | \$ | 38.69 | \$ | (3.08) | |
| WLSSD | WLSSD Transfer Station | Superior | \$ 12.0 | 3 | \$ | 17.08 | \$ | (5.05) | |
| Total (Weight | ted Average) | | \$ 18.3 | 2 | \$ | 22.21 | s | (3.89) | |
| S VOTE J. | In act - | Gallons Use | ed/Year | | 971 | w III | | | |
| County | Transfer Station | Current Landfill | Current Gall Used/Ye | | Use | ed Gallons d/Year Canyon) | | Gallons Used/Year Reduction | |
| Carlton | North Carlton | Superior | 6,381 | \neg | 5,740 | | 640 | | |
| 0.1 | Tofte | Superior | 6,130 | | 6,988 | | (858) | | |
| Cook | North Shore | Superior | 7,785 | \top | | 643 | (858) | | |
| Lake | (City of Two Harbors) | Superior | 4,998 | | | 611 | (1,612) | | |
| WLSSD | WLSSD Transfer Station | Superior | 12,781 | \top | | ,134 | (13,353) | | |
| Total | WESSE TRANSPORTER | Биреног | 38,075 | - | | ,116 | _ | 6,042) | |
| Total | | Matrix Trees | | _ | 34, | ,110 | (1) | 0,042) | |
| County | Transfer Station | Metric Tons Current Landfill | Current Metri Tons CO2 | of | Tons of | sed Metric f CO2 (To nyon) | Metric Tons of CO2 Reduction | | |
| Carlton | North Carlton | Superior | 65 | | | 58 | | 7 | |
| Cook | Tofte | Superior | 62 | | | 71 | | -9 | |
| COUK | North Shore | Superior | 79 | \perp | | 88 | | -9 | |
| Lake | (City of Two Harbors) | Superior | 51 | | | 67 | | -16 | |
| | | | | | 266 | | -136 | | |
| WLSSD | WLSSD Transfer Station | Superior | 130 | | 2 | 266 | | -136 | |
| | WLSSD Transfer Station | Superior | 130 388 | | | 51 | | -136 - 163 | |
| | WLSSD Transfer Station | Superior Annual Fu | 388 | | | | | | |
| | WLSSD Transfer Station Transfer Station | | 388 | | 5. Propose Fue | | Annual | | |
| Total County | | Annual Fu | 388 el Cost Current Annual Fuel | \$ | Propose Fue (To C | 51 ed Annual | Annual Re | Fuel Cost duction | |
| Total County Carlton Cook | Transfer Station | Annual Fu Current Landfill Superior | 388 el Cost Current Annual Fuel Cost \$ 31,903 | \$ | Propose Fue (To C | ed Annual I Cost Canyon) | Annual Red | Fuel Cost duction | |
| County Carlton | Transfer Station North Carlton Tofte | Annual Fu Current Landfill Superior Superior | 388 el Cost Current Annual Fuel Cost \$ 31,903 \$ 30,650 | \$ \$ | Proposi Fue (To C | ed Annual I Cost Canyon) 28,702 | Annual Red \$ | Fuel Cost duction 3,201 (4,291) | |
| County Carlton Cook | Transfer Station North Carlton Tofte North Shore | Annual Fu Current Landfill Superior Superior Superior | 388 el Cost Current Annual Fuel Cost \$ 31,903 \$ 30,650 \$ 38,926 | \$ \$ \$ | Propose Fue (To C | 51 ed Annual cl Cost Canyon) 28,702 34,941 43,217 | Annual Red \$ | Fuel Cost duction 3,201 (4,291) (4,291) | |
| County Carlton | Transfer Station North Carlton Tofte | Annual Fu Current Landfill Superior Superior | 388 el Cost Current Annual Fuel Cost \$ 31,903 \$ 30,650 | \$ \$ | Proposs Fue (To (| ed Annual I Cost Canyon) 28,702 | Annual Red | Fuel Cost duction 3,201 (4,291) | |

| 1 | | CARLTON, COOK, | | | | - Sport Law II | | Mar Toy |
|----------------|--|----------------------|--|--------------------------|---|----------------|--------------------------------|--------------------------|
| | | One-Way Ha | TOTAL | | | | | |
| | | One-way ma | lulling Dist | ance | Propose | d Mileage (To | Mileag | e Reduction |
| County | Transfer Station | Current Landfill | Curre | ent Mileage | Sarona) | | (One-Way) | |
| Carlton | North Carlton | Superior | | 30 | 102 | | -72 | |
| | Tofte | Superior | | 100 | 172 | | -72 | |
| Cook Lake | North Shore (City of Two Harbors) | Superior Superior | | 43 | | 116 | | -73 -73 |
| WLSSD | WLSSD Transfer Station | Superior | | 13 | | 86 | _ | -72 |
| Total | WESSE Transfer Station | Сирено | | 314 | | 676 | | -362 |
| | | Cost | per Ton | -1,750 | | | 127 | |
| | | | Current Cost | | Pro | posed Cost Per | Cost per | |
| County | Transfer Station | Current Landfill | | Per Ton | | n (To Sarona) | R | Ton eduction |
| Carlton | North Carlton | Superior | s | 21.69 | \$ | 46.36 | S | (24.67) |
| | Tofte | Superior | \$ | 68.98 | S | 84.82 | \$ | (15.85) |
| Cook | North Shore | Superior | \$ | 74.92 | \$ | 121.64 | \$ | (46.72) |
| | | | - | | | | | |
| Lake WLSSD | (City of Two Harbors) WLSSD Transfer Station | Superior | \$ | 35.61 12.03 | \$ \$ | 67.91 37.82 | \$ | (32.29) |
| | | Superior | | | - | | | |
| Total (Weighte | d Average) | | S | 18.32 | S | 44.74 | S | (26.42) |
| | | Gallons | Used/Year | • | | | 341.7 | 1,800 |
| County | Transfer Station | Current Landfill | Current Gallons Used/Year | | Proposed Gallons Used/Year | | Gallons Used/Year Reduction | |
| C. II | N. 4.0. h | | | 201 | - | To Sarona) | (15.20.0) | |
| Carlton | North Carlton | Superior | | 381 21,767 | | (15,386) | | |
| Cook | Tofte | Superior | 6,130 | | 10,544 | | (4,414) | |
| | North Shore | Superior | | 785 | | 12,260 | (4,475) | |
| Lake | (City of Two Harbors) | Superior | | 998 | | 13,360 | | (8,361) |
| WLSSD | WLSSD Transfer Station | Superior | 12 | ,781 | | 81,834 | | 69,054) |
| Total | | | 38 | ,075 | | 139,765 | (| 101,690) |
| | | Metric To | ons of CO | 2 | n de in | | | |
| County | Transfer Station | Current Landfill | Current | Metric Tons of CO2 | | | | Tons of CO2 Reduction |
| Carlton | North Carlton | Superior | | 65 | | 222 | | -157 |
| 0.1 | Tofte | Superior | | 62 | | 107 | | -45 |
| Cook | North Shore | Superior | | 79 | | 125 | | -46 |
| Lake | (City of Two Harbors) | Superior | | 51 | | 136 | | -85 |
| WLSSD | WLSSD Transfer Station | Superior | | 130 | | 833 | | -703 |
| Total | | | | 388 | | 1,423 | | -1035 |
| | | Annual | Fuel Cost | | | | | - 1000 |
| County | Transfer Station | Current Landfill | T | Annual Fuel Cost | Proposed Annual Fuel Cost (To Sarona) | | Annual Fuel Cost Reduction | |
| Carlton | North Carlton | Superior | \$ | 31,903 | \$ | 108,834 | \$ | (76,931) |
| Cook | Tofte | Superior | \$ | 30,650 | \$ | 52,718 | \$ | (22,068) |
| Cook | North Shore | Superior | \$ | 38,926 | \$ | 61,300 | \$ | (22,375) |
| Lake | (City of Two Harbors) | Superior | \$ | 24,992 | \$ | 66,799 | \$ | (41,807) |
| WLSSD | WLSSD Transfer Station | Superior | \$ | 63,903 | \$ | 409,172 | \$ | (345,268) |
| | A PROD Hanater Station | биреног | | | | | | |
| Total | I | | S | 190,374 | S | 698,823 | S | (508,449) |

| | CAI | RLTON, COOK, LAKE, AND | WLSSD - | VIRGINIA TO | TALS | | | |
|--------------|-------------------------|------------------------|--------------|---------------------------|--|-----------------------------|------------------------------|-------------------------------|
| | | One-Way Hau | ıling Distan | ice | | | | |
| County | Transfer Station | Current Landfill | Curre | nt Mileage | Proposed Mileage (To Virginia) | | Mileage Reducti (One-Way) | |
| Carlton | North Carlton | Superior | | 30 | 64 | | | -34 |
| Cook | Tofte North Shore | Superior | | 100 | | 152 179 | | -52 -52 |
| Lake | (City of Two Harbors) | Superior Superior | - | 43 | | 95 | - | -52 |
| WLSSD | WLSSD Transfer Station | Superior | - | | | | | -32 |
| Total | WESSD Transfer Station | Superior | | 314 | | 52 542 | - | -52 |
| Total | | Cost pe | m Ton | 314 | | 542 | | -52 |
| County | Transfer Station | Current Landfill | | Cost Per Ton | Propos | sed Cost Per | I Co | st per Ton |
| ou, | Timister Station | Carrent Bandini | Current | Cost 1 C. 1011 | | To Virginia) | | eduction |
| Carlton | North Carlton | Superior | \$ | 21,69 | \$ | 21,03 | | \$0,66 |
| Cook | Tofte | Superior | \$ | 68,98 | \$ | 72,06 | | \$(3.08) |
| | North Shore | Superior | \$ | 74.92 | \$ | 78,00 | | \$(3,08) |
| Lake | (City of Two Harbors) | Superior | \$ | 35,61 | \$ | 38,69 | | \$(3.08) |
| WLSSD | WLSSD Transfer Station | Superior | \$ | 12.03 | - \$ | 17,08 | | \$(5.05) |
| Total (Weigh | ted Average) | | S | 18.32 | \$ | 22.21 | | \$(3.89) |
| 40,00 | | Gallons U | | | Section 1 | anthe" | | 1/8/- |
| County | Transfer Station | Current Landfill | Cur | rent Gallons Used/Year | Proposed Gallons Used/Year (To Virginia) | | | s Used/Year eduction |
| Carlton | North Carlton | Superior | 6 | ,381 | 13 | ,613 | | 7,232 |
| Cook | Toste | Superior | 6 | ,130 | 9,318 | | 3,188 | |
| COOK | North Shore | Superior | 7 | ,785 | 10,973 | | | 3,188 |
| Lake | (City of Two Harbors) | Superior | 4 | ,998 | 11,042 | | | 6,044 |
| WLSSD | WLSSD Transfer Station | Superior | 12 | 2,781 | | 51,124 | | 38,343 |
| Total | | | | 3,075 | | 96,070 | | 54,995 |
| 271 H | | Metric Tor | | | STATE OF THE PARTY OF | 58 | - | PT INC. |
| County | Transfer Station | Current Landfill | Current N | Metric Tons of CO2 | | Metric Tons To Virginia) | | Tons of CO2 eduction |
| Carlton | North Carlton | Superior | | 65 | | 139 | | 74 |
| | Tofte | Superior | | 62 | | 94 | | 32 |
| Cook | North Shore | Superior | | 79 | | 111 | | 32 |
| Lake | (City of Two Harbors) | Superior | | 51 | | 113 | | 62 |
| WLSSD | WLSSD Transfer Station | Superior | | 130 | | 520 | | 390 |
| Total | | | | 388 | 9 | 77 | | 590 |
| | | Annual F | uel Cost | | | | 3.1 | |
| County | Transfer Station | Current Landfill | Current | Annual Fuel Cost | Proposed Annual Fuel Cost | | Anr | ual Fuel Cost Reduction |
| Carlton | North Carlton | Superior | \$ | 31,903 | | V irginia) 8,065 | \$ | 36,162 |
| Cook | Tofte | Superior | | 30,650 | | 6,950 | \$ | 16,300 |
| | North Shore | Superior | | 38,926 | | | \$ | |
| Lake | (City of Two Harbors) | | | | | 4,865 | - | 15,939 |
| WLSSD | WLSSD Transfer Station | Superior | | 24,992 | | 5,210 | \$ | 30,218 |
| | WESSET Transfer Station | Superior | | 63,903 | | 55,620 | \$ | 191,717 |
| Total | | | S | 190,374 | \$ 4 | 80,710 | \$ | 290,336 |

Northeast Minnesota Regional Solid Waste Management Plan

Aitkin, Carlton, Cook, Itasca, Koochiching, Lake, St. Louis, WLSSD





CREATE AMAZING.

Burns & McDonnell Engineering Company, Inc. 8201 Norman Center Drive, Suite 500 Bloomington, MN 55437 O 952-656-6003 F 952-229-2923 www.burnsmcd.com